

## Property Summary



### **OFFERING SUMMARY**

Available SF: 2,400 - 8,254 SF

Lease Rate: \$25.00 SF/yr

(NNN)

2019 Estimated NNN Expense: \$6.00/sf

Lot Size: 5.979 Acres

Year Built: 2004

Building Size: 52,101 SF

Market: Chicago

Traffic Count: 21.000

### **PROPERTY OVERVIEW**

Flexible retail space in attractive masonry retail center anchored by Michael's arts and crafts. Strong co-tenancy including highly successful Kiku Japanese Steakhouse (recent 15 year renewal), Massage Envy, Bernina (Now Open), Mesa Manila (Coming Soon), Absolute Integrated Health (Coming Soon) and Top Level Fitness. The center offer excellent visibility from Aurora Ave uninhibited by outlots, and strong access with two full access points including a signaled entrance. Ideal location for retail, showroom, children's entertainment, martial arts, medical and service tenancy.

### **LOCATION OVERVIEW**

The property situated in the Heart of the Naperville retail corridor, just east of Rt 59 on Aurora Ave. The property is less than 1/2 miles from Fox Valley Mall, a 1.5 million square foot enclosed regional mall anchored by Macy's and JCPenney, and is surrounded by best in class national retailers including Target, Meijer, Best Buy, PetCo, Ulta Beauty, Art Van Furniture, and many others. These surrounding retailers draw significant demand to the area, creating retail synergies with The Waterside Center. The Property is shadow-anchored by a 165,689 square foot Menards, driving significant consumer traffic to the center.

Strong traffic counts with more than 21,000 VPD on Aurora Ave and more then 80,000 VPD at the intersection of Aurora Ave & Route 59.

## Available Spaces

**LEASE RATE:** \$25.00 SF/YR

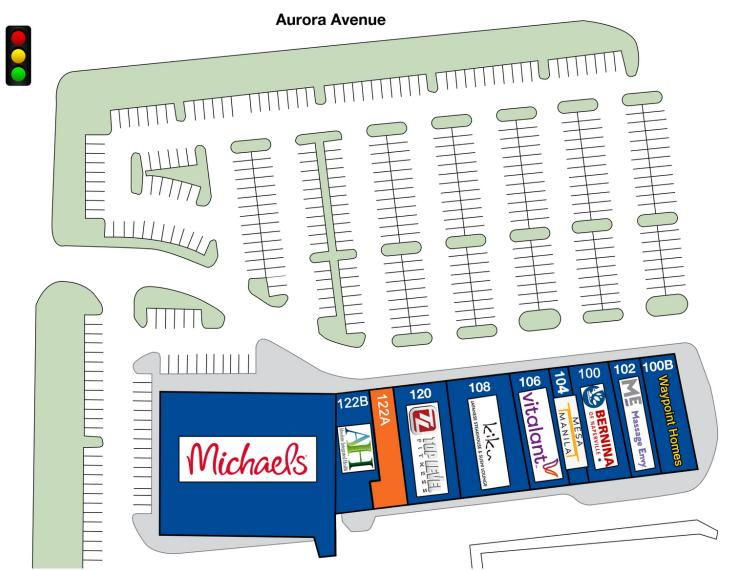
**TOTAL SPACE:** 2,400 - 8,254 SF

**LEASE TYPE:** NNN

**LEASE TERM:** Negotiable

SPACE	SPACE USE	LEASE RATE	LEASE TYPE	SIZE	TERM	COMMENTS
120	Strip Center	\$25.00 SF/yr	NNN	5,854 SF	Negotiable	Former fitness center. Ideal for retail, martial arts, fitness, and medical use. Exceptional signage/visibility for a smaller storefront with facade tower and monument signage available.
122	Medical	\$25.00 SF/yr	NNN	2,400 SF	Negotiable	Retail / Professional space last occupied by a testing lab. Layout includes private office, 20 x 16' room, large open area and 2 restrooms. Can be combined with adjacent unit for up to 8,254 SF of contiguous space.

# Site Plan



MENARDS'

### Additional Photos





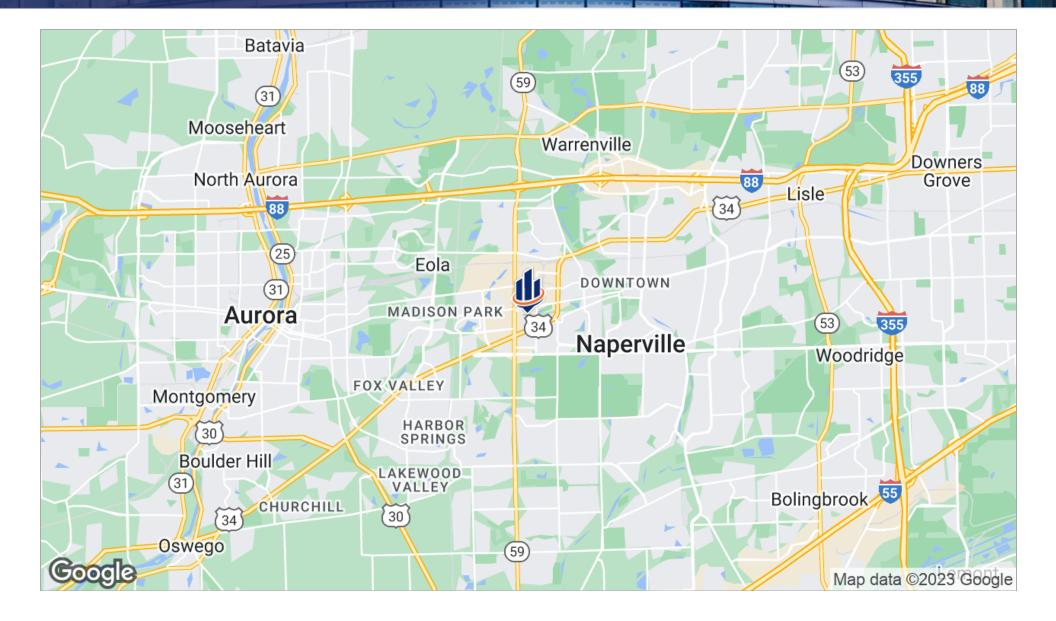




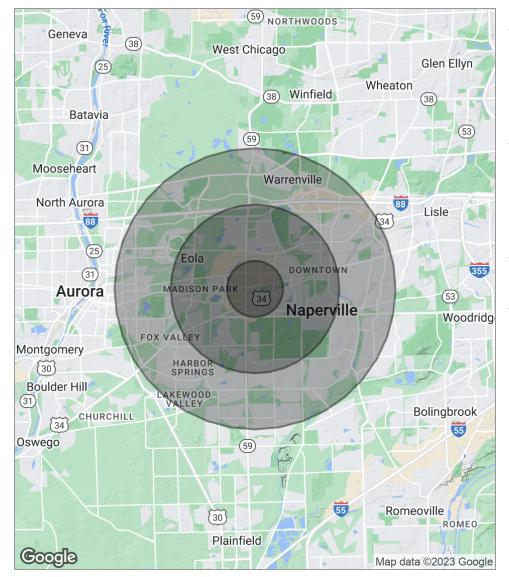
## Retailer Map



### Location Maps



## Demographics Map



POPULATION	1 MILE	3 MILES	5 MILES
Total population	7,428	78,462	224,379
Median age	31.9	34.4	35.0
Median age (Male)	31.4	33.5	34.0
Median age (Female)	32.7	35.1	36.0
HOUSEHOLDS & INCOME	1 MILE	3 MILES	5 MILES
Total households	2,950	30,619	79,759
# of persons per HH	2.5	2.6	2.8
Average HH income	\$91,244	\$103,667	\$112,826
Average house value	\$317,037	\$387,093	\$411,878
Average house value	\$317,037	\$301,093	\$411,070
ETHNICITY (%)	1 MILE	3 MILES	5 MILES
_			
ETHNICITY (%)	1 MILE	3 MILES	5 MILES
ETHNICITY (%) Hispanic	1 MILE	3 MILES	5 MILES
ETHNICITY (%) Hispanic RACE (%)	<b>1 MILE</b> 8.7%	<b>3 MILES</b> 8.3%	<b>5 MILES</b> 11.1%
ETHNICITY (%) Hispanic RACE (%) White	1 MILE 8.7% 58.2%	<b>3 MILES</b> 8.3% 68.4%	5 MILES 11.1% 73.1%
ETHNICITY (%) Hispanic RACE (%) White Black	1 MILE 8.7% 58.2% 10.4%	3 MILES 8.3% 68.4% 8.2%	5 MILES 11.1% 73.1% 7.0%
ETHNICITY (%) Hispanic  RACE (%) White Black Asian	1 MILE 8.7% 58.2% 10.4% 21.4%	3 MILES 8.3% 68.4% 8.2% 17.0%	5 MILES 11.1% 73.1% 7.0% 12.8%

<sup>\*</sup> Demographic data derived from 2020 ACS - US Census