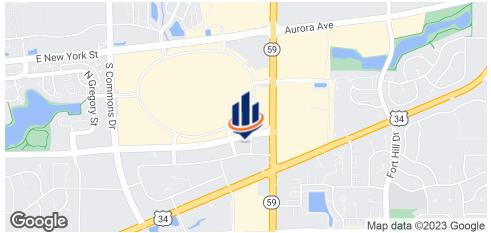


Property Summary





OFFERING SUMMARY

Available SF: 1,412 - 16,500 SF

Lease Rate: \$22.00 SF/yr (NNN)

Pass Thru \$5.75

Year Built: 2008

Building Size: 23,403 SF

Zoning: B2-PDD

Market: Chicago

Submarket: Naperville / Aurora

PROPERTY OVERVIEW

Join Hanger Clinic, Midwest Orthopaedics at Rush, Yemeni Coffee Co, Pink Door Salon, and Edible in this upscale medtail center across from Fox Valley Mall.

Property is across from the Fox Valley Mall which is undergoing extensive reinvention including recently completed Lumen Fox Valley with 304 Luxury Residential units, Co-working space, extensive amenities, and expansive green spaces. Additional 600+ residential units in development with deliveries in 2024 and 2025.

LOCATION OVERVIEW

Property is located just one building west of Rt 59 on McCoy Dr, adjacent to the signaled southeast entrance to Fox Valley Mall in Aurora IL. Property is in the heart of the Rt 59 retail corridor surrounded by national retailers including Macy's, Costco, Whole Foods, Home Depot, Menards, Meijer, and Mall of India.

The property is on the signaled hard corner of McCoy & Venuti - the south-east entrance to Westfield Fox Valley Mall.

Available Spaces

| LEASE TY | PE NNN | | | LEASE SPACE | | 1,894 - 5,264 SF |
|--------------|------------------|------------|---------------|-------------------------|--------------|--------------------------------|
| LEASE TE | ERM Nego | otiable | | LEASE RATE | | \$22.00 SF/yr |
| SUITE | SIZE (SF) | LEASE TYPE | LEASE RATE | DESCRIPTION | | |
| Unit 118-120 | 3,370 - 5,264 SF | NNN | \$22.00 SF/yr | Turn-key fitness center | ide <i>a</i> | al for class-based fitness, ma |
| Unit 122 | 1,894 - 5,264 SF | NNN | \$22.00 SF/yr | Space to be delivered i | n as- | is condition with HVAC unit |



Additional Photos









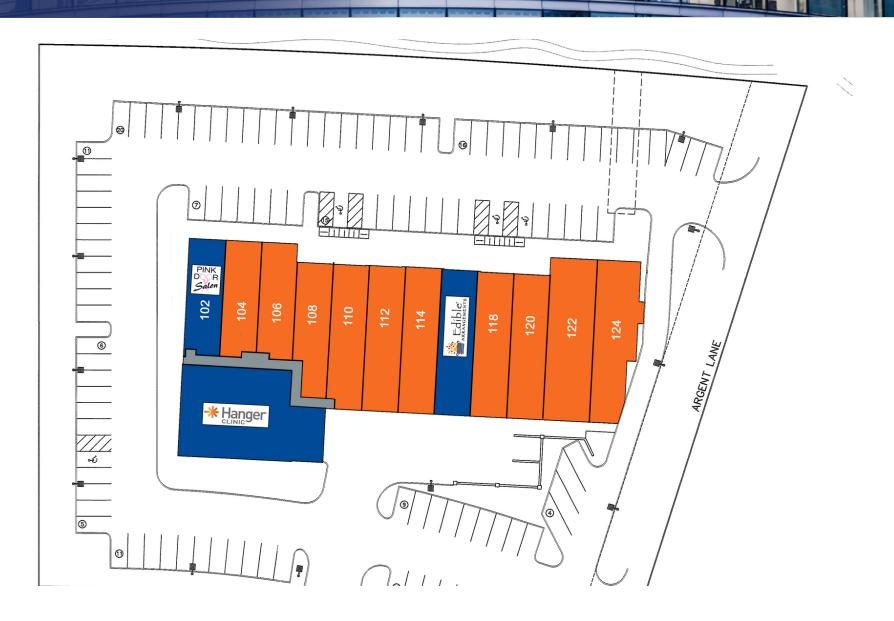
LUMEN Fox Valley - 304 Luxury Apartments







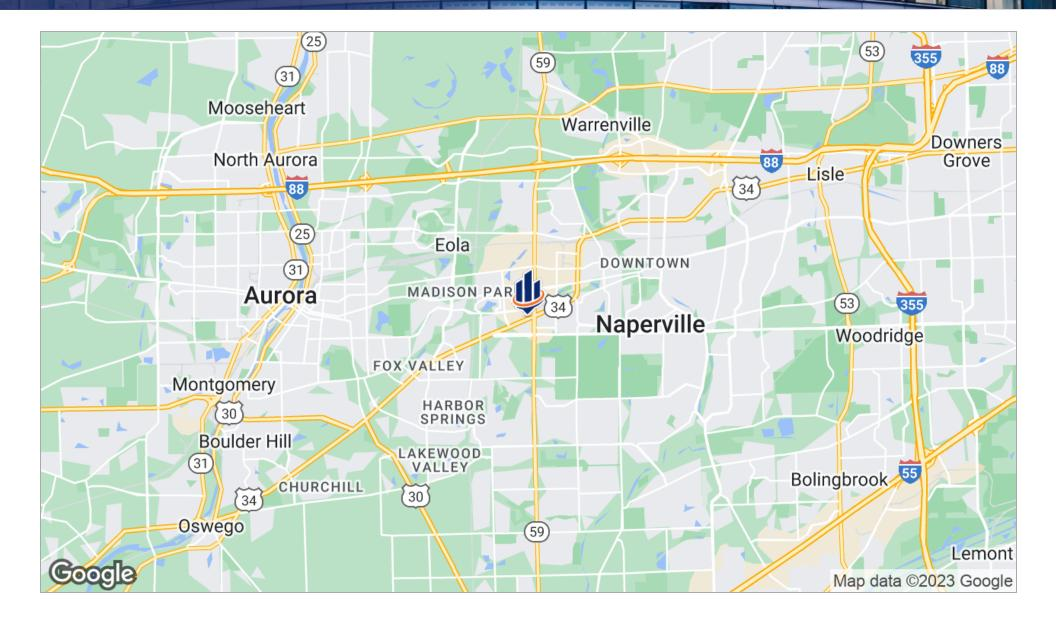




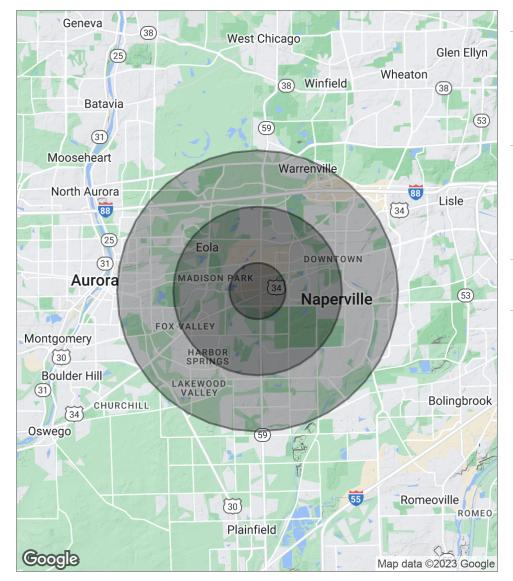
Retailer Map



Location Maps



Demographics Map



| POPULATION | 1 MILE | 3 MILES | 5 MILES |
|---------------------|-----------|-----------|-----------|
| Total population | 8,729 | 84,850 | 226,974 |
| Median age | 30.9 | 33.6 | 34.7 |
| Median age (Male) | 30.8 | 32.6 | 33.7 |
| Median age (Female) | 31.3 | 34.4 | 35.6 |
| HOUSEHOLDS & INCOME | 1 MILE | 3 MILES | 5 MILES |
| Total households | 3,453 | 32,066 | 80,091 |
| # of persons per HH | 2.5 | 2.6 | 2.8 |
| Average HH income | \$86,722 | \$105,496 | \$112,598 |
| Average house value | \$327,874 | \$392,848 | \$414,582 |
| ETHNICITY (%) | 1 MILE | 3 MILES | 5 MILES |
| Hispanic | 11.5% | 9.0% | 11.7% |
| RACE (%) | | | |
| White | 60.3% | 67.5% | 72.1% |
| Black | 10.8% | 8.4% | 7.2% |
| Asian | 19.7% | 17.4% | 13.2% |
| Hawaiian | 0.4% | 0.1% | 0.1% |
| American Indian | 0.4% | 0.2% | 0.3% |
| Other | 1.7% | 3.1% | 4.7% |

^{*} Demographic data derived from 2020 ACS - US Census