BUNKERHILL/PRECISION WAREHOUSE FLEX

3420 Bunkerhill Drive, North Las Vegas, NV 89032 UP TO SF OF INDUSTRIAL SPACE

An Industrial Investment Opportunity





LANCE HAMRICK Commercial Real Estate

702.279.9666 lance.hamrick@cbvegas.com

FOR LEASE

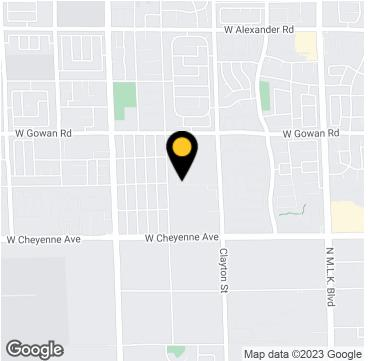
Coldwell Banker Commercial and the Coldwell Banker Commercial Logo are registered service marks licensed to Coldwell Banker Real Estate LLC. Each Office is Independently Owned and Operated.

cbvegascommercial.com

EXECUTIVE SUMMARY

FOR LEASE





OFFERING SUMMARY

Lease Rate:	N/A
Building Size:	8,500 SF
Available SF:	
Lot Size:	0.39 Acres
Number Of Units:	2
Year Built:	1997
Zoning:	M-2
Market:	North Las Vegas
Submarket:	North Las Vegas Industrial

PROPERTY OVERVIEW

3000 sf of flex space in the heart of Industrial area of North Las Vegas

PROPERTY HIGHLIGHTS






FOR LEASE

LEASE TYPE | - TOTAL SPACE | - LEASE TERM | Negotiable

LEASE RATE | N/A




SUITE	TENANT	SIZE (SF)	LEASE TYPE	LEASE RATE	DESCRIPTION
3450 Bunkerhill	-	3,000 SF	NNN	\$0.89 SF/month	Space cnsists of @ 1500 sf of office and 1500 sf of warehouse with a mezzine and two ground level doors with a fence



ADDITIONAL PHOTOS












ADDITIONAL PHOTOS



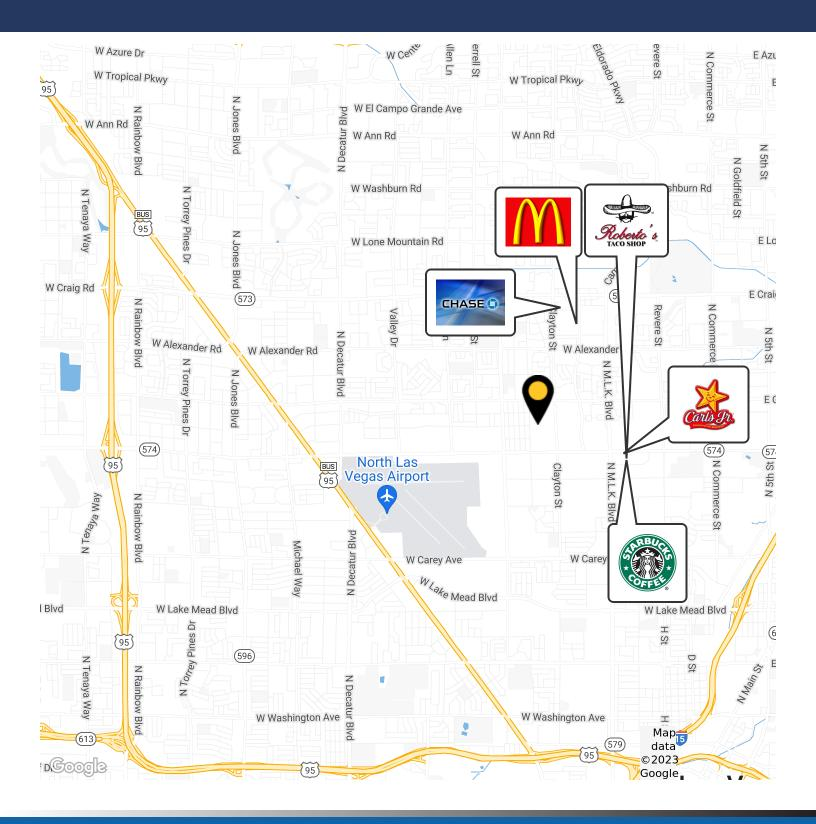






RETAILER MAP

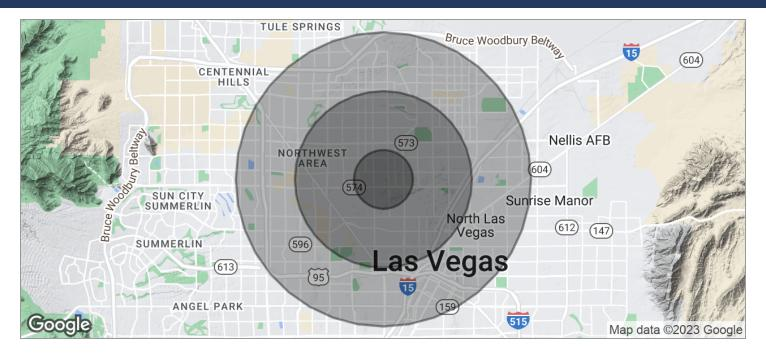
FOR LEASE





DEMOGRAPHICS MAP

FOR LEASE



POPULATION	1 MILE	3 MILES	5 MILES
TOTAL POPULATION	16,200	136,098	408,515
MEDIAN AGE	30.2	31.5	32.9
MEDIAN AGE (MALE)	28.9	30.3	32.2
MEDIAN AGE (FEMALE)	31.7	32.9	33.5
HOUSEHOLDS & INCOME	1 MILE	3 MILES	5 MILES
TOTAL HOUSEHOLDS	5,350	44,098	134,026
# OF PERSONS PER HH	3.0	3.1	3.0
AVERAGE HH INCOME	\$66,498	\$61,628	\$62,187
AVERAGE HOUSE VALUE	\$239,832	\$230,383	\$246,860
RACE	1 MILE	3 MILES	5 MILES
% WHITE	45.3%	51.6%	61.1%
% BLACK	32.4%	28.8%	18.7%
% ASIAN	5.3%	5.3%	5.4%
% HAWAIIAN	0.8%	0.8%	0.6%
% INDIAN	0.4%	0.5%	0.7%
% OTHER	11.0%	9.1%	9.2%
% OTHER ETHNICITY	11.0% 1 MILE	9.1% 3 MILES	9.2% 5 MILES

* Demographic data derived from 2020 ACS - US Census

