

Property Summary



OFFERING SUMMARY

Lot Size:

Sale Price: \$500,000

PROPERTY OVERVIEW

Great location, just east of Kent State University's Main Campus.

PROPERTY HIGHLIGHTS

- High visibility with over 25,000 cars passing daily.
- The nearly 3,000 SF building sits on 2.9 acres and could be perfect for redevelopment.
- Opportunities include a restaurant, bar, retail, or redevelopment.
- Land cash flow with existing tenant paying \$2500 per monthly through lune 2022

Zoning: C-1 Local Commercial

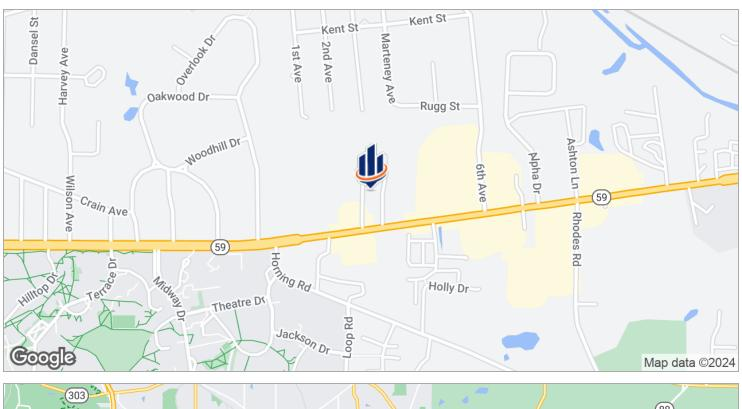
Price / SF: \$3.96

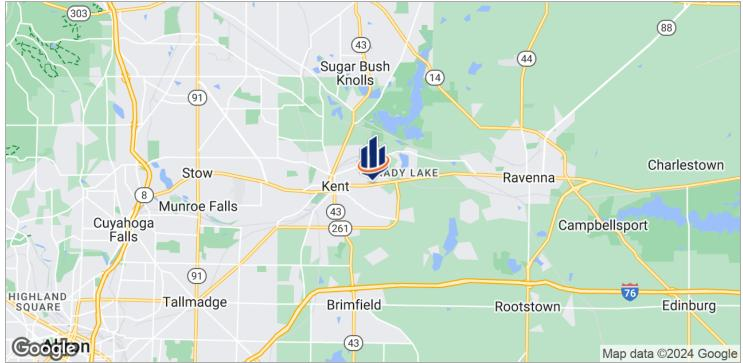
2.9 Acres

Additional Photos

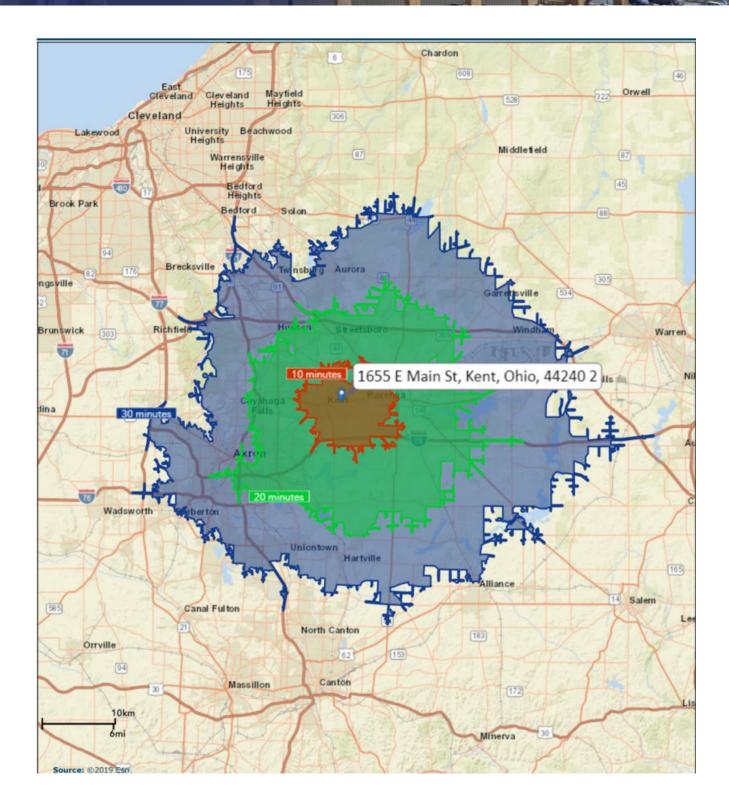


Location Maps

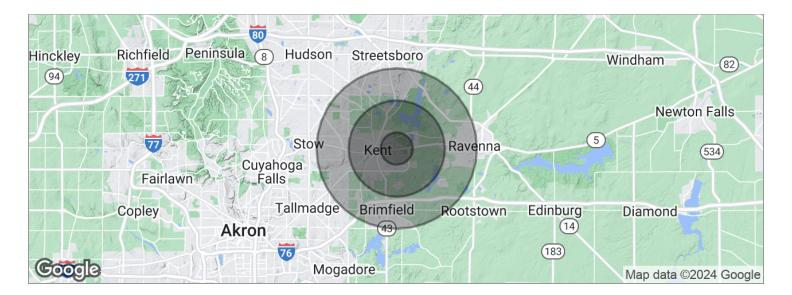




Drive Time Map



Demographics Map



POPULATION	1 MILE	3 MILES	5 MILES
Total population	14,124	41,738	74,830
Median age	22.2	27.4	32.2
Median age (Male)	22.4	28.1	32.6
Median age (Female)	22.0	26.6	31.6
HOUSEHOLDS & INCOME	1 MILE	3 MILES	5 MILES
HOUSEHOLDS & INCOME Total households	1 MILE 4,083	3 MILES 15,598	5 MILES 29,237
Total households	4,083	15,598	29,237

^{*} Demographic data derived from 2020 ACS - US Census

Retailer Map

