COMMERCIAL REAL ESTATE SERVICES

Elder Street, Fallbrook, CA 92028



in

Elder Street, Fallbrook, CA 92028



Location: Elder Street is located at the northeast corner of East Elder

Street and Morro Road in Fallbrook, California, Fallbrook is an

unincorporated community in the County of San Diego.

The project is a seven lot single-family residential **Description:** 

development on a 1.64 acre site. The project has a recorded

Final Map.

105-811-59, 60, 61, 62, 63, 64, 65 APN's:

**Density Bonus:** The property is eligible for a density bonus, and a 13 lot

Tentative Map 5493 was previously submitted.

The project has a recorded Final Map (Map No. 14977) based **Project Status:** 

> on approved Tentative Map 5248-RPL1 in the County of San Diego. A Lien Agreement with the County is security for the

Final Map.

Acreage: The gross site area is 1.64 acres, and the net site area is 1.11

acres less the slope and internal street.

Lot Sizes: The net lot areas range from 6,200 to 7,500 square feet.

Zoning: RS-7

UTILITIES

Fallbrook Public Utility District Sewer: Fallbrook Public Utility District Water:

North County Fire Protection District Fire:

Schools: K-8 Fallbrook Elementary School District

9-12 Fallbrook Union High School District

**Estimated Fees:** \$46,518 per lot ESTIMATED FEE SCHEDULE FALLBROOK, CA

FEE	Per Lot Avg. 2,500 SF Homes
TIF/RTCIP (2016)	\$ 4,127.00
Park Fee	\$ 4,497.00
FIRE PROTECTION FEE (\$0.47 SF)	\$ 1,175.00
School Fees (\$3.48 SF)	\$ 8,700.00
Sewer Capacity Fee	\$ 6,827.00
Water 3/4 "Install (Meter & Line)	\$ 2,517.00
Sewer Connection Fee	\$ 13,712.00
SDCWA 3/4 Fee (\$4,963.00 per meter)	\$ 4,963.00
Total Fees	\$ 46,518.00

Steve Relth srelth@lee-associates.com D 619.517.6429 CalDRE #00674642

All information furnished regarding property for sale, rental or financing is from sources deemed reliable, but no warranty or representation is made to the accuracy thereof and same is submitted to errors, omissions, change of price, rental or other conditions prior to sale, lease or financing or withdrawal without notice. No liability of any kind is to be imposed on the broker herein.

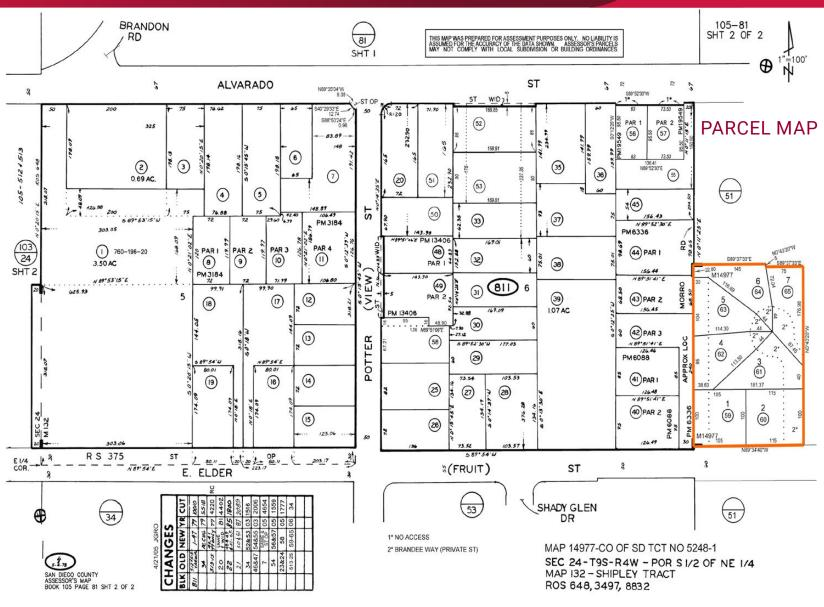




in

Elder Street, Fallbrook, CA 92028



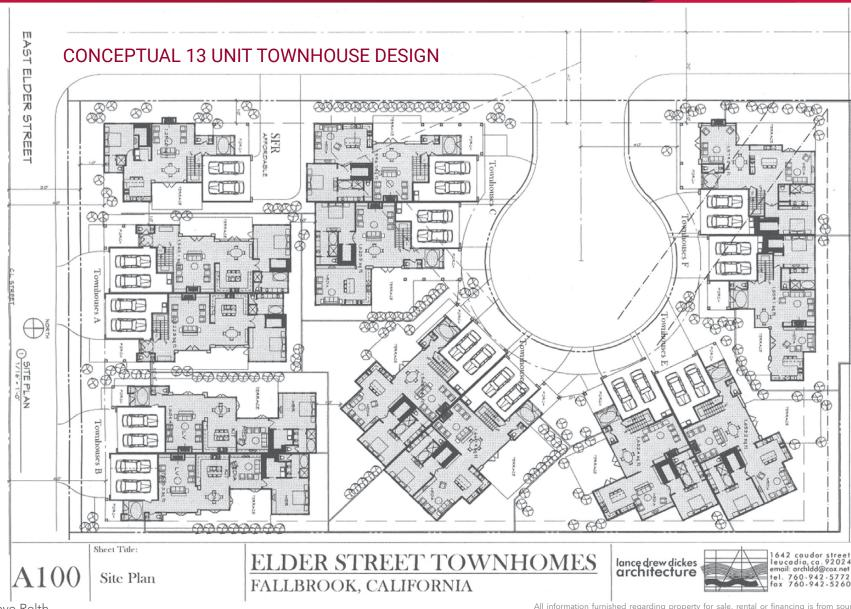


Steve Relth srelth@lee-associates.com D 619.517.6429 CalDRE #00674642



Elder Street, Fallbrook, CA 92028





Steve Relth srelth@lee-associates.com D 619.517.6429 CalDRE #00674642

Elder Street, Fallbrook, CA 92028



#### MARKET OVERVIEW - COMPETITIVE PROJECTS

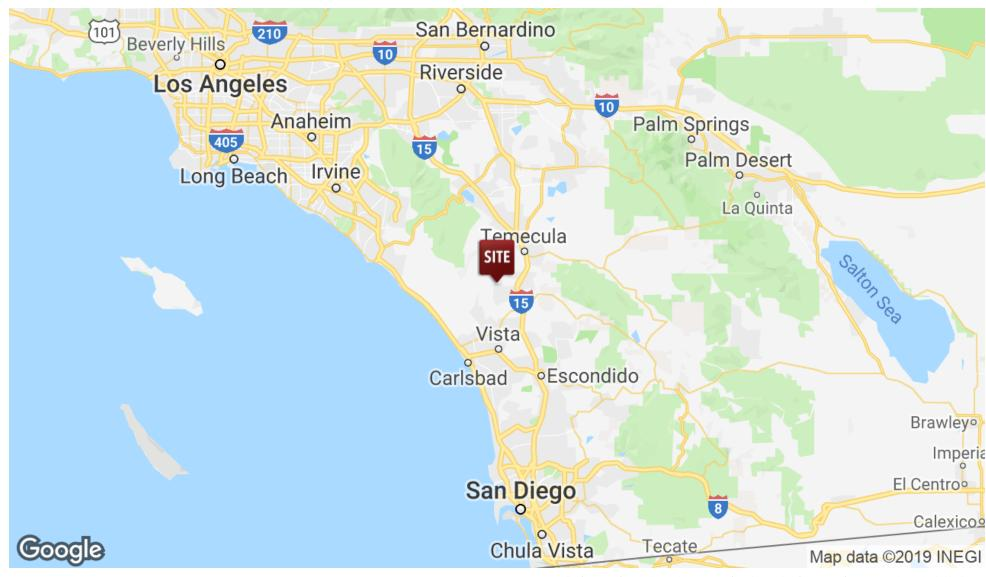
Address	Size	Product	Zoning	City	Sales/Asking Price	Per Acre	Per Unit	Date
Barr Ramch Fallbrook	8 Acres	TM for 22 lots	10,000 SF	FBRK	\$1,900,000 In escrow	\$235,000	\$86K	08/2017
Beavercreek Fallbrook	13 Acres Includes existing Home	7 lots + Existing House	1 acre	FBRK	\$1,250,000 Asking Price	***		08/2017
Elder 7 Lots Fallbrook	1.64 Acres	7 Lot Final Map	7000 SF	FBRK	\$595,000 Asking Price	\$300,000	\$85K	Now
Robin Place Vista	7 Acres	7 Estate Lots	1 Acre	Vista	\$895,0000	\$130,000	\$100K	09/2017
Hannalei Vista	2 Acres	6 Infill Lots	10,000 SF	Vista	Sold \$450,000	\$225,000	\$75K	05/2014

Steve Relth srelth@lee-associates.com D 619.517.6429 CalDRE #00674642



Elder Street, Fallbrook, CA 92028



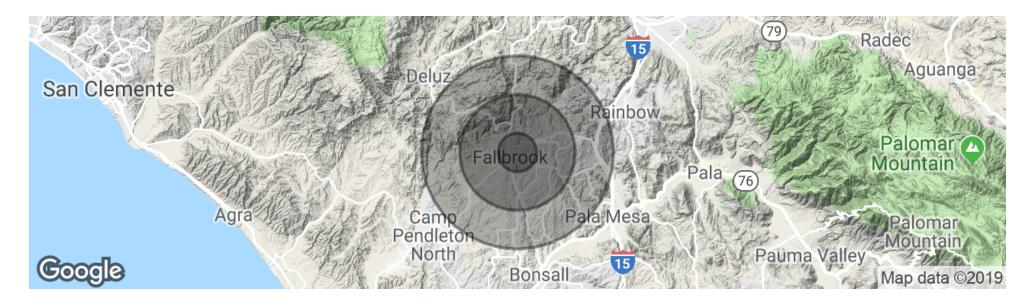


Steve Relth srelth@lee-associates.com D 619.517.6429 CalDRE #00674642



Elder Street, Fallbrook, CA 92028





POPULATION	1 MILE	3 MILES	5 MILES
Total population	13,517	32,103	45,479
Median age	29.8	32.9	35.4
Median age (Male)	26.6	30.5	33.4
Median age (Female)	32.7	35.3	37.4
HOUSEHOLDS & INCOME	1 MILE	3 MILES	5 MILES
Total households	<b>1 MILE</b> 4,369	<b>3 MILES</b> 10,642	<b>5 MILES</b> 14,927
Total households	4,369	10,642	14,927
Total households # of persons per HH	4,369 3.1	10,642 3.0	14,927 3.0

<sup>\*</sup> Demographic data derived from 2010 US Census

Steve Relth srelth@lee-associates.com D 619.517.6429 CalDRE #00674642

