PORTLAND PORTAL INDUSTRIAL CENTER - PHASE II

3003-3099 NE 170th Place, Gresham, Oregon



All of the information contained herein was obtained either from the owner or other parties we consider reliable. We have no reason to doubt its accuracy, however we do not guarantee it.


BUILDING CONSTRUCTION HIGHLIGHTS

- Concrete tilt-up construction
- 6" reinforced floors
- TPO 45 mil roof, 15 year warranty
- R-20 rigid insulation
- ESFR sprinklers
- Skylights

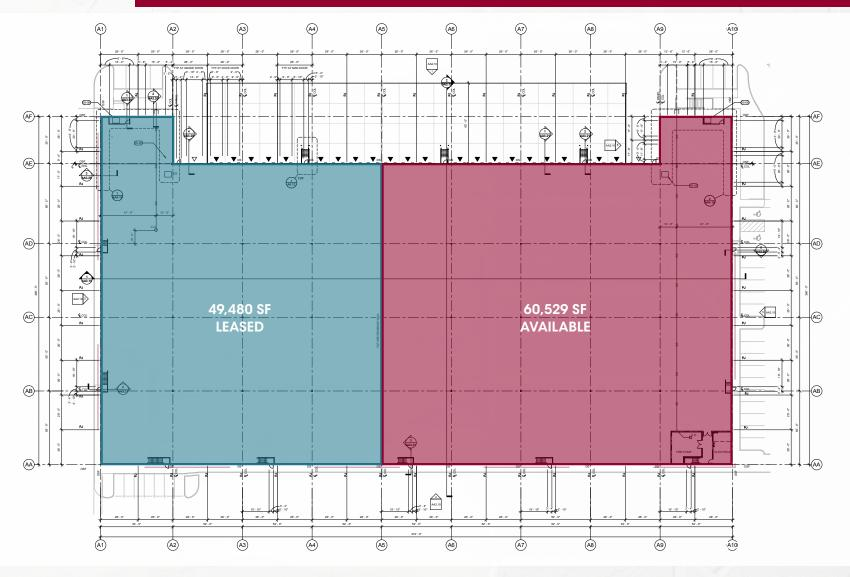
- Lighting: T-5, 15 foot candles
- Minimum 800 amp, 480 volt, 3-phase power
- 30' clear height
- 319 auto parking spaces
- GI zoning, City of Gresham
- Completion July 2019

Buildings may be purchased individually, fee simple, or as a package

Call for pricing







BUILDING AREA

110,009 SF

LOT SIZE

6.48 Acres

CLEAR HEIGHT 30'

DOCK DOORS

2

GRADE DOORS

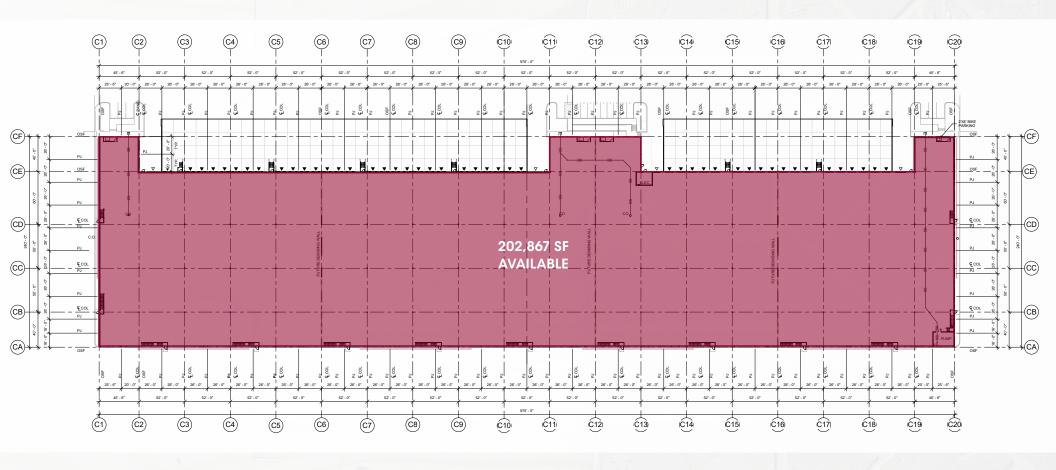
2

PARKING

100 auto spaces

POWER

1,200 amp, 480 volt, 3-phase



BUILDING AREA

202,867 SF

LOT SIZE

12.97 Acres

CLEAR HEIGHT 30'

DOCK DOORS

46

GRADE DOORS

1

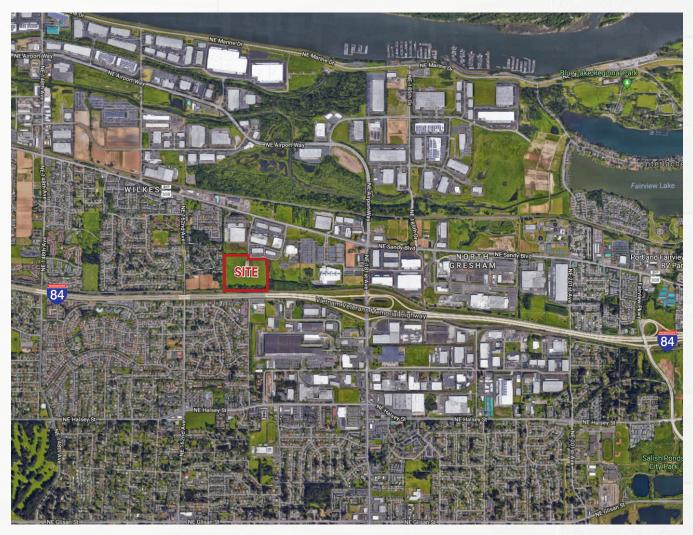
PARKING

160 auto spaces

POWER

2,500 amp, 480 volt, 3-phase





LOCATION HIGHLIGHTS

- Proximity to I-84
- Easy access via NE Sandy Blvd.
- City of Gresham with Portland address
- Located in Gresham Enterprise Zone
- E-Commerce overlay

GRESHAM ADVANTAGES

- Lower property taxes
- Lower corporate business tax
- Expedited permitting
- Tenants eligible for Gresham Enterprise Zone rebate

DRIVE DISTANCES

I-84 Interchange at 181st: 1 MileI-205: 5 MilesPortland International Airport: 6 MilesI-5: 11 Miles

FOR MORE INFORMATION VISIT: WWW.PORTLANDPORTALINDUSTRIALCENTER.COM