4500 S 76TH CIRCLE 75,490 SF | NEGOTIABLE 4500 S 76 CIRCLE, OMAHA, NE 68127

2



1

www.investorsomaha.com in | f | 🖤



CLINT SEEMANN 402.778.7541 cseemann@investorsomaha.com


1



KEVIN STRATMAN, CCIM, SIOR 402.778.7520 kstratman@investorsomaha.com







OFFERING SUMMARY

LEASE RATE:	NEGOTIABLE		
Est. Op. Exp.	\$1.20 SF/YR		
Available SF:			
Date Available:	May 1, 2020		
Building Size:	75,490 SF		
Property Type:	Industrial		
Year Built:	1965		
Zoning:	GI-FF Light Manufacturing		

PROPERTY OVERVIEW

Climate-controlled centrally located storage/distribution warehouse with drive-in and dock access. Great for manufacturing. Available May 1, 2020.

PROPERTY HIGHLIGHTS

- Great manufacturing building
- 100% air-conditioned
- Sought-after central location with access to I-80 on both 72nd & 84th Streets
- Clean warehouse perfect for storage or distribution
- Multiple dock & drive-in access 4-sided access / circulation road
- 7' 21' ceiling heights
- 100% sprinklered
- 12,533 sq. ft. of office
- Date Available: May 1, 2020

CLINT SEEMANN

KEVIN STRATMAN, CCIM, SIOR

402.778.7541 | cseemann@investorsomaha.com 402.778.7520 | kstratman@investorsomaha.com



PROPERTY INFORMATION

4500 S 76TH CIRCLE

4500 S 76 CIRCLE, OMAHA, NE 68127

BUILDING INFORMATION

Building Size	75,490 SF
Min Divisible	SF
Max Contiguous	SF
Office Space	12,533 SF
Ceiling Height	21 ft
Minimum Ceiling Height	7 ft
Column Spacing	20 x 40
Number Of Floors	1
Year Built	1965-1996
Roof	Steel
Restrooms	11
HVAC	100%
Loading Description	3 (8'x12') covered docks, & 11 (18'x10') drive-in doors with floor drain, (electric door openers on some).

PARKING & TRANSPORTATION

Parking Description	Unassigned surface parking
Number Of Spaces	130

SITE INFORMATION

County	Douglas
Zoning	GI-FF Light Manufacturing
Lot Size	4.78 Acres
Location Description	Minutes to I-80 via 72nd or 84th Streets

UTILITIES & AMENITIES

Power	Yes
Power Description	3-Phase 277/480v
Gas / Propane	N/A
Sprinkler	Yes
Sprinkler Description	Wet
Security Guard	N/A

OFFERING SUMMARY

LEASE RATE	NEGOTIABLE	
Est. Op. Exp.	\$1.20 SF/YR	
Available SF		
Property Type	Industrial	

DEMOGRAPHICS

POPULATION	1 MILE	5 MILES	10 MILES
Total Population	6,911	242,136	737,701
Total Households	3,054	101,102	291,972
Average HH Income	\$54,188	\$68,417	\$65,403

DATE AVAILABLE

May 1, 2020

AVAILABLE SPACES

SPACE	SIZE	LEASE RATE	EST. OP. EXP.	EST. TOTAL / MO.
4500	50,490 SF	\$5.00 SF/yr (NNN)	\$1.20	\$26,086.50

CLINT SEEMANN

KEVIN STRATMAN, CCIM, SIOR

402.778.7541 | cseemann@investorsomaha.com 402.778.7520 | kstratman@investorsomaha.com



4500 S 76 CIRCLE AVAILABLE SPACES

CLINT SEEMANN

KEVIN STRATMAN, CCIM, SIOR

402.778.7541 | cseemann@investorsomaha.com 402.778.7520 | kstratman@investorsomaha.com



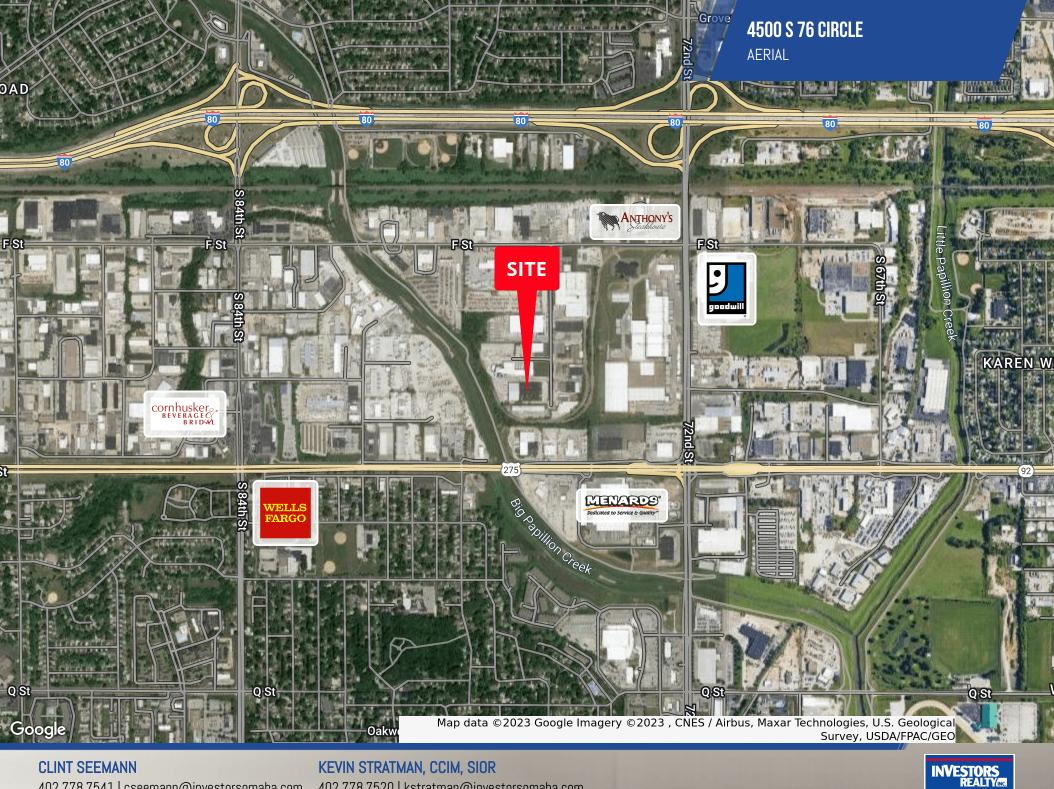


Geological Survey

CLINT SEEMANN

KEVIN STRATMAN, CCIM, SIOR

402.778.7541 | cseemann@investorsomaha.com 402.778.7520 | kstratman@investorsomaha.com



CLINT SEEMANN


KEVIN STRATMAN, CCIM, SIOR

402.778.7541 | cseemann@investorsomaha.com 402.778.7520 | kstratman@investorsomaha.com





15



CLINT SEEMANN

KEVIN STRATMAN, CCIM, SIOR

402.778.7541 | cseemann@investorsomaha.com 402.778.7520 | kstratman@investorsomaha.com Information presented is deemed reliable and is subject to change. Investors Realty, Inc. makes no warranties or guarantees regarding this information.



10