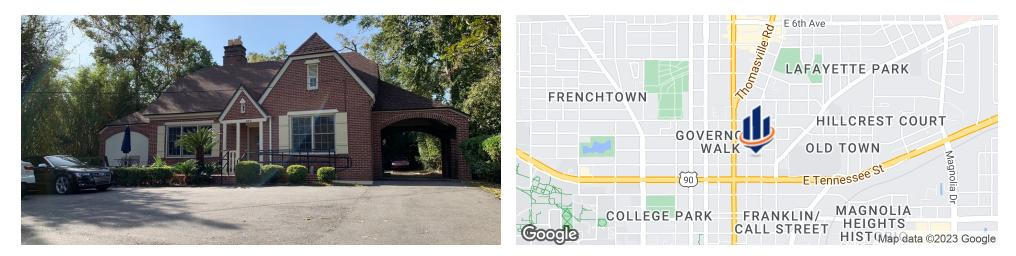


FL PODIATRIC MEDICAL ASSOCIATION

410 N. GADSDEN STREET TALLAHASSEE, FL 32301

Matt Fleck Associate Advisor O: 850.508.5941 fleck@svn.com

Property Summary



OFFERING SUMMA	RY	PROPERTY OVERVIEW
Sale Price:	\$385,000	This 2,954 SF office building for sale includes a larger lot in the downtown corridor allowing on-site parking in both the front and the rear of the building. The building has three levels, a small basement with storage space, and 2 levels of office space with a combined 7 private offices, 3 bathrooms, Conference room, reception area, and a large break
Lot Size:	0.34 Acres	room/kitchen.
	1000	LOCATION OVERVIEW
Year Built:	1939	Centrally located in Tallahassee on N. Gadsden Street, in close proximity to the heart of Downtown and the State Capital (0.7 Miles), also just South of Midtown, which is home to many business offices and restaurants. Gadsden street grants
Building Size:	2,954 SF	access to multiple of Tallahassee's major arterial roads making it easy to get anywhere in Tallahassee in a reasonable time.
Zoning:	SCD - Special Character	PROPERTY HIGHLIGHTS
5	District	Centrally located in Tallahassee, convenient to downtown and midtown.
		Large on-site parking area.
Price / SF:	\$130.33	• 7 private offices, 3 bathrooms, conference room, reception area, and large break room.

FL PODIATRIC MEDICAL ASSOCIATION | 410 N. GADSDEN STREET TALLAHASSEE, FL 32301

SVN | SouthLand Commercial | Page 2


Exterior Photos



FL PODIATRIC MEDICAL ASSOCIATION | 410 N. GADSDEN STREET TALLAHASSEE, FL 32301

SVN | SouthLand Commercial | Page 3

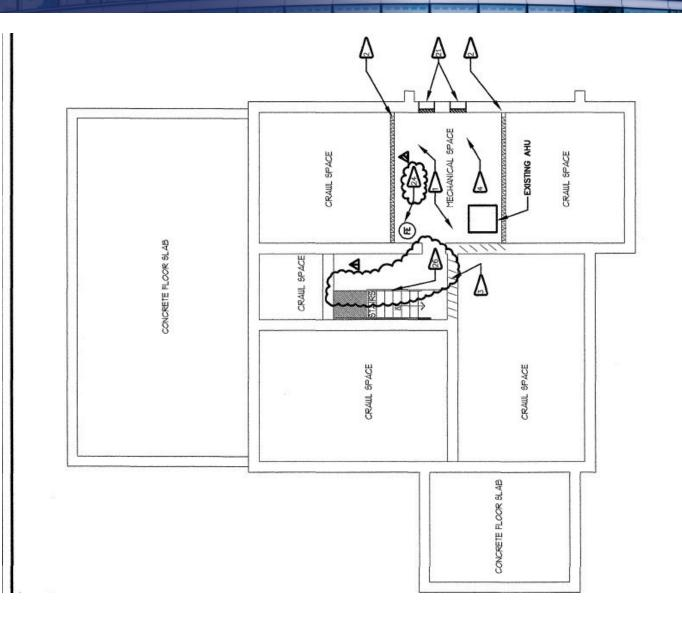
Interior Photos



FL PODIATRIC MEDICAL ASSOCIATION | 410 N. GADSDEN STREET TALLAHASSEE, FL 32301

SVN | SouthLand Commercial | Page 4

Basement

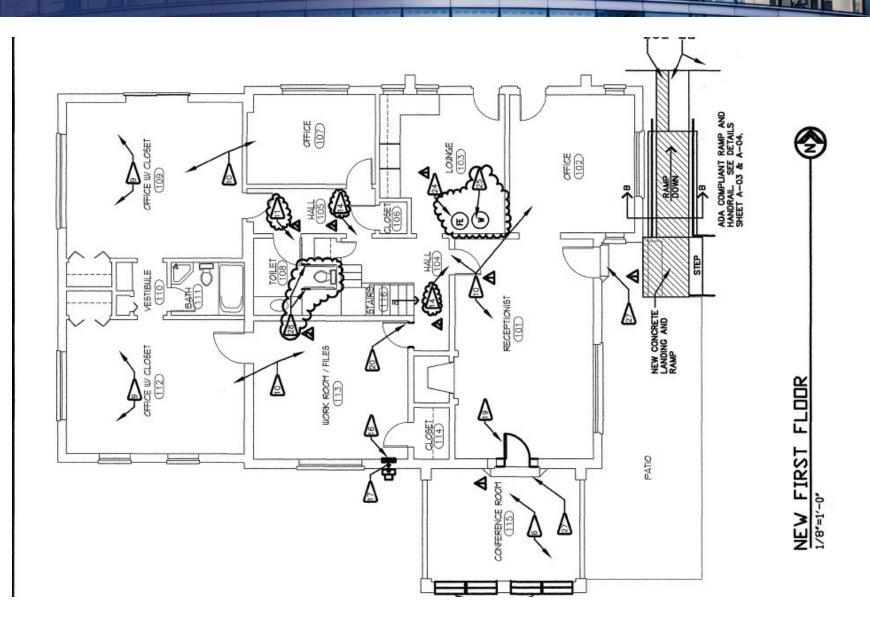


FL PODIATRIC MEDICAL ASSOCIATION | 410 N. GADSDEN STREET TALLAHASSEE, FL 32301

SVN | SouthLand Commercial | Page 5

BASEMENT FLOOR

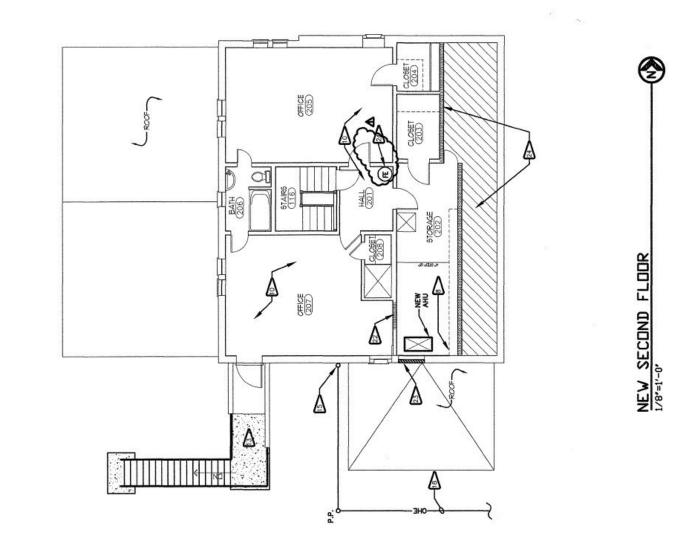
First Floor



FL PODIATRIC MEDICAL ASSOCIATION | 410 N. GADSDEN STREET TALLAHASSEE, FL 32301

SVN | SouthLand Commercial | Page 6

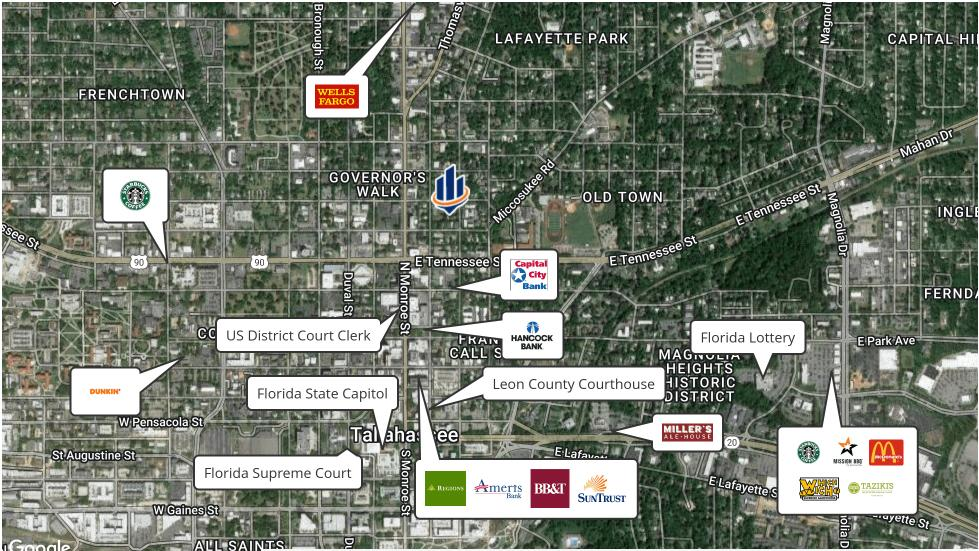
Second Floor



FL PODIATRIC MEDICAL ASSOCIATION | 410 N. GADSDEN STREET TALLAHASSEE, FL 32301

SVN | SouthLand Commercial | Page 7

Retailer Map

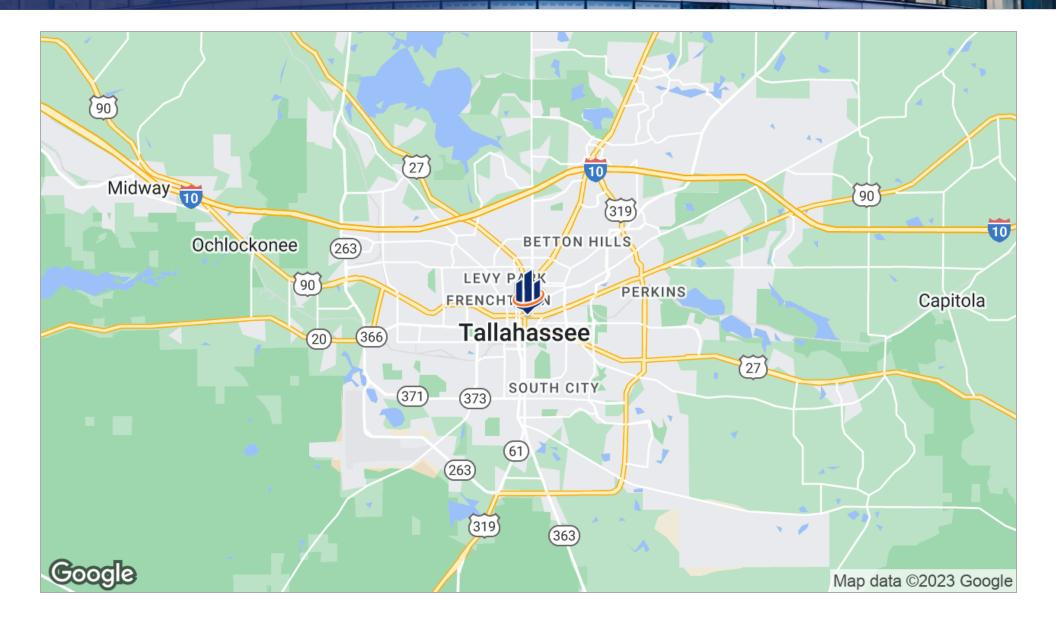


Map data ©2022 Google Imagery ©2022 , CNES / Airbus, Maxar Technologies, U.S. Geological Survey, USDA Farm Service Agency

FL PODIATRIC MEDICAL ASSOCIATION | 410 N. GADSDEN STREET TALLAHASSEE, FL 32301

SVN | SouthLand Commercial | Page 8

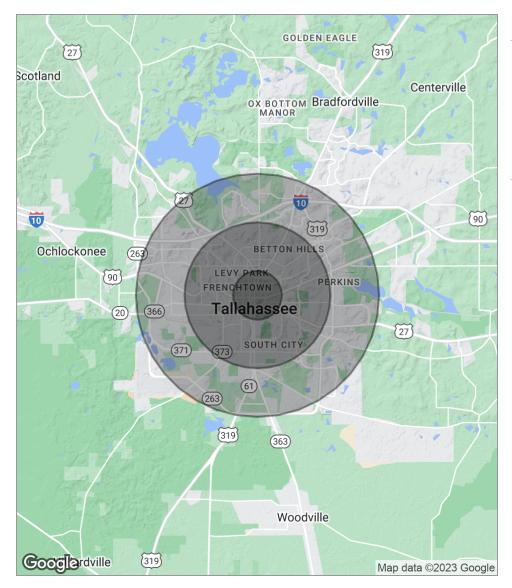
Location Maps



FL PODIATRIC MEDICAL ASSOCIATION | 410 N. GADSDEN STREET TALLAHASSEE, FL 32301

SVN | SouthLand Commercial | Page 9

Demographics Map



POPULATION	1 MILE	3 MILES	5 MILES
Total population	8,994	94,543	172,081
Median age	33.2	28.2	29.2
Median age (Male)	33.9	27.7	28.5
Median age (Female)	32.9	28.6	29.8
HOUSEHOLDS & INCOME	1 MILE	3 MILES	5 MILES
HOUSEHOLDS & INCOME Total households	1 MILE 4,466	3 MILES 38,943	5 MILES 72,229
Total households	4,466	38,943	72,229

* Demographic data derived from 2020 ACS - US Census

FL PODIATRIC MEDICAL ASSOCIATION | 410 N. GADSDEN STREET TALLAHASSEE, FL 32301

SVN | SouthLand Commercial | Page 10