FOR SALE/LEASE/BTS









67 Cass Ave.

Mount Clemens, Michigan 48043

Property Highlights

- Office/Retail Redevelopment Opportunity
- Built 1928
- 7-Story 60,000 ± SF Building
- 1.23 Acres
- Zoning Residential Office Building
- Commercial Downtown District
- Central Business District (CB) allows for a wide range of commercial, residential and mixed-use projects
- Located on Cass Avenue just East of Gratiot in the Heart of Downtown Mt. Clemens
- Parcel 05-11-14-212-001 to -043
- · Available For Sale I page or Ruild to Suit

OFFERING SUMMARY

Sale Price:	Contact Listing Agent(s)
Lot Size:	1.23 Acres
Building Size:	60,000 SF

DEMOGRAPHICS	1 MILE	3 MILES	5 MILES
Total Households	5,565	33,981	79,311
Total Population	12,491	78,238	193,875
Average HH Income	\$48,454	\$56,406	\$63,993



Leasing and Sales Associate | 248.563.0739 acho@farbman.com

Nathan Casey

Leasing and Sales Associate | 248.351.4391 casey@farbman.com

Daniel McCleary

FOR SALE/LEASE/BTS





















www.naifarbman.com

Wendy Acho

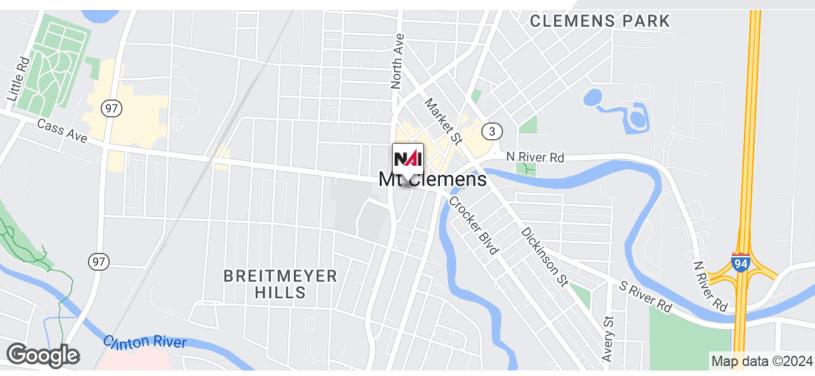
Daniel McCleary
Vice President | 248.351.4384
mccleary@farbman.com

FOR SALE/LEASE/BTS













Wendy Acho

Nathan Casey

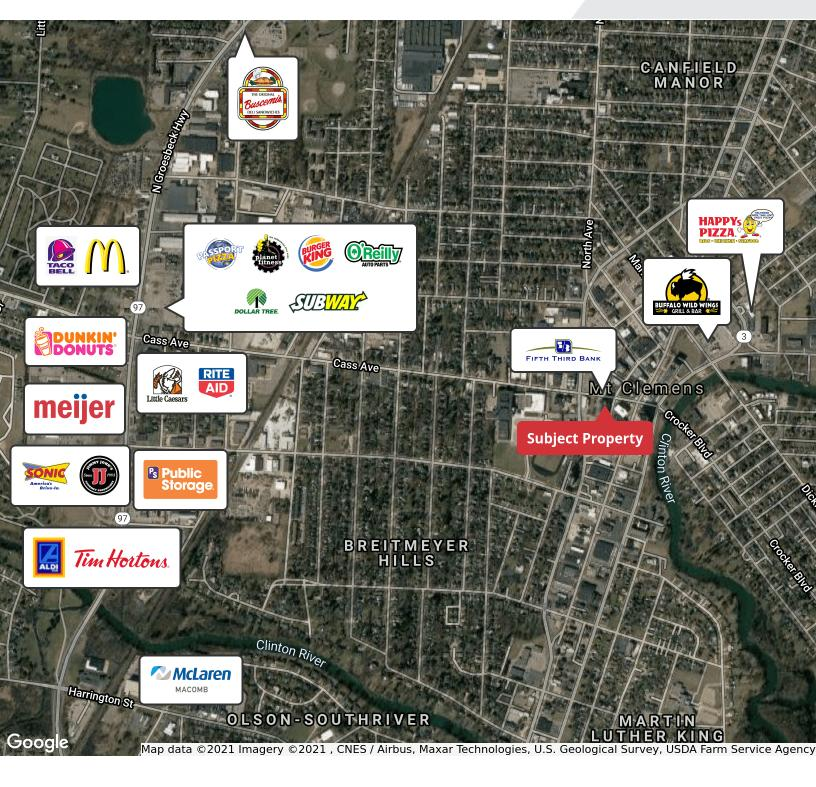
Daniel McCleary

FOR SALE/LEASE/BTS











Wendy Acho

Leasing and Sales Associate | 248.563.0739 acho@farbman.com

Nathan Casey

Leasing and Sales Associate | 248.351.4391 casey@farbman.com

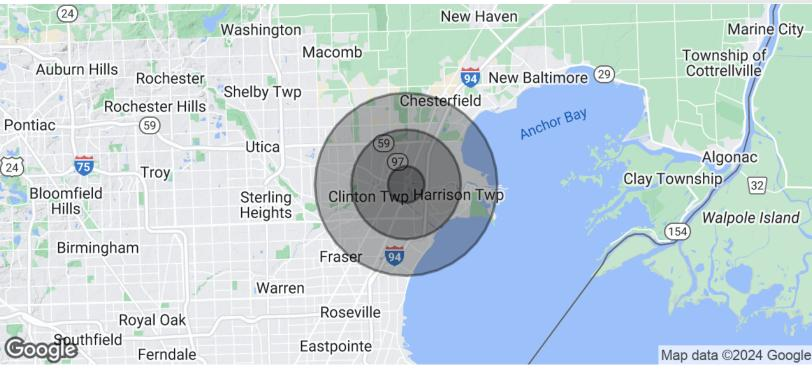
Daniel McCleary

FOR SALE/LEASE/BTS









POPULATION	1 MILE	3 MILES	5 MILES
Total Population	12,491	78,238	193,875
Average age	39.7	39.4	39.2
Average age (Male)	39.2	37.8	37.8
Average age (Female)	39.8	40.6	40.1
HOUSEHOLDS & INCOME	1 MILE	3 MILES	5 MILES
Total households	5,565	33,981	79,311
# of persons per HH	2.2	2.3	2.4
Average HH income	\$48,454	\$56,406	\$63,993
Average house value	\$103,512	\$145,004	\$166,015

^{*} Demographic data derived from 2020 ACS - US Census



Daniel McCleary