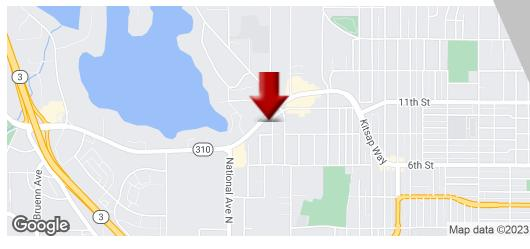
3703 Kitsap Way, Bremerton, WA 98312







OFFERING SUMMARY

AM	AII	ΛD	CF.

LEASE RATE: N/A

LOT SIZE: 7,841 SF

BUILDING SIZE: 3,620

ZONING: General Commercial

TRAFFIC COUNT: 40,568

PROPERTY OVERVIEW

For Lease-5 Bay Auto Repair Shop located on high traffic Kitsap Way in Central Bremerton.

PROPERTY HIGHLIGHTS

KW COMMERCIAL


3888 NW Randall Way #100 Silverdale, WA 98383

CARLOS JARA

Broker 0: 206.429.5380 C: 206.235.3396 carlos@jaracommercial.com

3703 Kitsap Way, Bremerton, WA 98312





KW COMMERCIAL 3888 NW Randall Way #100 Silverdale, WA 98383

CARLOS JARA

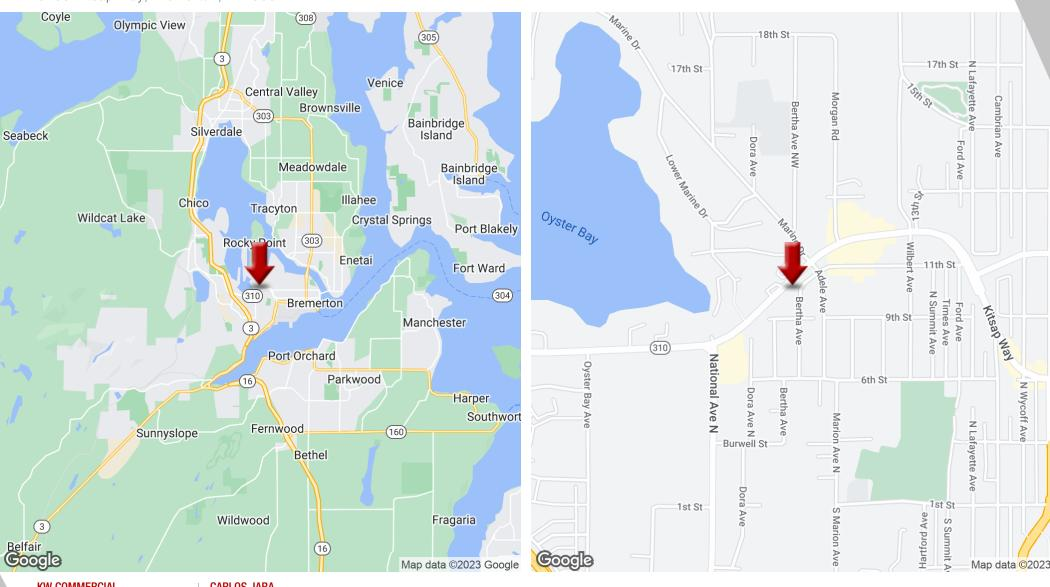
Broker 0: 206.429.5380 C: 206.235.3396 carlos@jaracommercial.com

Each Office Independently Owned and Operated kwcommercial.com

We obtained the information above from sources we believe to be reliable. However, we have not verified its accuracy and make no guarantee, warranty or representation about it. It is submitted subject to the possibility of errors, omissions, change of price, rental or other conditions, prior sale, lease or financing, or withdrawal without notice. We include projections, opinions, assumptions or estimates for example only, and they may not represent current or future performance of the property. You and your tax and legal advisors should conduct your own investigation of the property and transaction.

3703 Kitsap Way, Bremerton, WA 98312





KW COMMERCIAL

3888 NW Randall Way #100 Silverdale, WA 98383

CARLOS JARA

Broker 0: 206.429.5380 C: 206.235.3396 carlos@jaracommercial.com

Each Office Independently Owned and Operated kwcommercial.com

We obtained the information above from sources we believe to be reliable. However, we have not verified its accuracy and make no guarantee, warranty or representation about it. It is submitted subject to the possibility of errors, omissions, change of price, rental or other conditions, prior sale, lease or financing, or withdrawal without notice. We include projections, opinions, assumptions or estimates for example only, and they may not represent current or future performance of the property. You and your tax and legal advisors should conduct your own investigation of the property and transaction

3703 Kitsap Way, Bremerton, WA 98312



Coyle	Olympic View	3	308		305	
Seabeck	Si	lverdale	Central Valley Browns	Venice ville	Bainbridg Island	ge
Wildca	.Chic		Meadowdal Tracyton y Point 303	e Illahee Crystal S	prings	inbridge sland Port Blakely
			Till . Viculative	Enetai	Manchest	Fort Ward 304
	Sunnyslope		WASTER BY	rkwood 16	1501	Harper Southwort
3 Belfair Google		Wildw	ood 16		Frag Map data ©	aria 2023 Google

POPULATION	1 MILE	3 MILES	5 MILES
Total Population	9,904	61,515	119,313
Median Age	32.3	33.1	35.7
Median Age (Male)	32.5	32.5	34.9
Median Age (Female)	33.0	34.1	37.0
HOUSEHOLDS & INCOME	1 MILE	3 MILES	5 MILES
HOUSEHOLDS & INCOME Total Households	1 MILE 4,105	3 MILES 24,466	5 MILES 47,623
Total Households	4,105	24,466	47,623

^{*} Demographic data derived from 2020 ACS - US Census

KW COMMERCIAL

3888 NW Randall Way #100 Silverdale, WA 98383

CARLOS JARA

Broker 0: 206.429.5380 C: 206.235.3396 carlos@jaracommercial.com