

OFFERING SUMMARY

AVAILABLE SF: 870 - 1.058 SF

LEASE RATE: \$20.00 SF/yr (NN)

BUILDING SIZE: 16,000 SF

PROPERTY OVERVIEW

One of a kind Luxury Newly renovated mixed-use building, originally an 1876 warehouse. The property is home to 11 Luxury Apartments, Professional Tenants, Retails Tenants, and underground parking. The neighborhood has a bustling commercial presence including restaurants, schools, doctors, bars, and more. Future plans to renovate the main sidewalk frontage, add trees and planters, and utilize outdoor spaces.

PROPERTY HIGHLIGHTS

- Street retail w/ terrific neighborhood atmosphere
- Regional Access: I-76, Kelly Drive, City Ave, Roosevelt Blvd, Ridge Ave, Henry Ave
- Bustling Retail / Professional City Block (Restaurants, Childcare, Doctors office(s), Professional)
- 11 Luxury Apartments above retail space
- · Parking Available

KW COMMERCIAL 2401 Walnut Street,

Philadelphia, PA 19103


BEAU MCGETTIGAN

0: 215.360.3560 C: 484.459.7882 bmack@kwcommercial.com

RETAIL FOR LEASE

3500 Sunnyside Ave, Philadelphia, PA 19129





LEASE INFORMATION

Lease Type:NNLease Term:NegotiableTotal Space:870 - 1,058 SFLease Rate:\$20.00 SF/yr

AVAILABLE SPACES

SUITE	TENANT	SIZE (SF)	LEASE TYPE	LEASE RATE	DESCRIPTION
C1	Available	1,058 SF	Modified Net	\$20.00 SF/yr	C1- This space was most recently used as a Physical Fitness Personal Training Studio. Well suited for similar use or as use that fits into the health and wellness sector including family practice, professional office, optical/eyewear/ bicycle shop, fitness studio, dry cleaners drop-off, etc.
C4	Available	870 SF	Modified Net	\$20.00 SF/yr	C4 - This space was previously used as a Yoga studio and is ideally suited for similar use. High ceilings, natural light, vinyl wood-finish floors, neutral paint, make this space a turnkey operation and ready for use immediately.

KW COMMERCIAL 2401 Walnut Street, 6/F Philadelphia, PA 19103

BEAU MCGETTIGAN

0: 215.360.3560 C: 484.459.7882 bmack@kwcommercial.com

















KW COMMERCIAL 2401 Walnut Street, 6/F Philadelphia, PA 19103

BEAU MCGETTIGAN0: 215.360.3560
C: 484.459.7882
bmack@kwcommercial.com



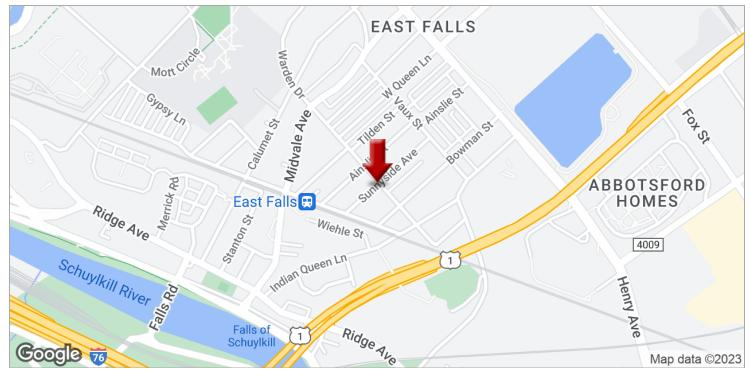


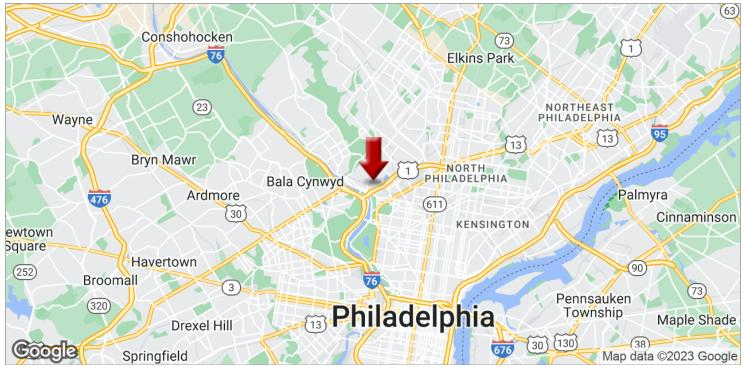


KW COMMERCIAL 2401 Walnut Street, 6/F Philadelphia, PA 19103

BEAU MCGETTIGAN0: 215.360.3560
C: 484.459.7882
bmack@kwcommercial.com



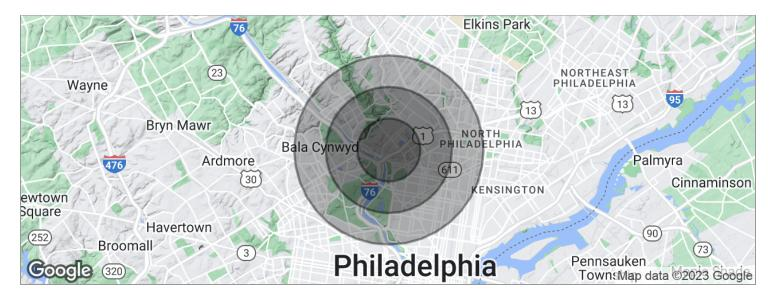




KW COMMERCIAL 2401 Walnut Street, 6/F Philadelphia, PA 19103 **BEAU MCGETTIGAN**0: 215.360.3560
C: 484.459.7882
bmack@kwcommercial.com

We obtained the information above from sources we believe to be reliable. However, we have not verified its accuracy and make no guarantee, warranty or representation about it. It is submitted subject to the possibility of errors, omissions, change of price, entail or other conditions, prior sale, lease or financing, or withdrawal without notice. We include projections, opinions, assumptions or estimates for example only, and they may not represent current or future performance of the property. You and your tax and galaxious should conduct your own investigation of the property and transaction.





POPULATION	1 MILE	2 MILES	3 MILES
Total population	17,259	110,799	276,610
Median age	29.8	34.8	35.5
Median age (male)	29.4	32.4	33.0
Median age (Female)	30.2	36.8	37.4
HOUSEHOLDS & INCOME	1 MILE	2 MILES	3 MILES
HOUSEHOLDS & INCOME Total households	1 MILE 6,833	2 MILES 47,671	3 MILES 112,049
Total households	6,833	47,671	112,049

^{*} Demographic data derived from 2020 ACS - US Census

KW COMMERCIAL 2401 Walnut Street,

Philadelphia, PA 19103

BEAU MCGETTIGAN

0: 215.360.3560 C: 484.459.7882 bmack@kwcommercial.com