

OFFERING MEMORANDUM

Todd Festa (508) 579-4230 tmftae1@gmail.co

Cedar Creek

CONTENTS

01	Executive Summary	
	Investment Summary	4
	Unit Mix Summary	5
	Location Summary	6
02	Property Description	
	Property Features	8
03	Demographics	
	Demographics	10
	Demographic Charts	12

Exclusively Marketed by Lake Park Properties

Todd Festa (508) 579-4230 tmftae1@gmail.com

We obtained the following information above from sources we believe to be reliable. However, we have not verified its accuracy and make no guarantee, warranty or representation about it. It is submitted subject to the possibility of errors, omissions, change of price, rental or other conditions, prior sale, lease or financing, or withdrawal without notice. We include projections, opinions, assumptions or estimates for example only, and they may not represent the current or future performance of the property. You and your tax and legal advisors should conduct your own investigation of the property and transaction.



DAR

Executive Summary

Investment Summary

Unit Mix Summary

Location Summary

OFFERING SUMMARY	
COUNTY	Greater Austin Area
RENTABLE SQUARE FEET	9,160
LAND ACRES	1.00
NUMBER OF UNITS	83

FINANCIAL SUMMARY

OFFERING PRICE	\$325,000
PRICE PER UNIT	\$3,916
OCCUPANCY	100.00 %
NOI (2019)	\$14,644
CAP RATE (2019)	4.51 %
GRM (2019)	11.17
GRM (Stabilized)	11.17

DEMOGRAPHICS	5 MILE	10 MILE	15 MILE
2020 Population	12,669	51,032	125,198
2020 Median HH Income	\$80,509	\$69,252	\$65,169
2020 Average HH Income	\$100,891	\$89,558	\$84,169



Property Description:

- Four one-story self-storage buildings with rollup doors
- 285 ft of Highway Frontage
- Security Fence
- Good Population Density
- Surrounded by Multiple Developments
- Numerous fairly new subdivisions near the property and more being developed
- Area Development: Tesla announced it would build a massive Gigafactory;

approximately 16 miles and 22 minutes away. The facility is projected to bring 5000

new jobs to the area. There is already talk about a battery factory being built as well.

The Tesla site is expected to spur development from State Highway 130 to Bastrop.

Unit Type	SF	Monthly Rent	Total Units	Total Rent	Units Occupied	Units Vacant	% of Property	Rent/SF	Total SF	Notes
5x12		\$25	2	\$50	1	1	2.4%	\$0	0	
6x12		\$45	2	\$90	1	1	2.4%	\$0	0	
10x10		\$40 - \$100	34	\$2,380	28	6	41.0%	\$0	0	
10x12		\$40 - \$90	30	\$1,950	21	9	36.1%	\$0	0	
10x20		\$40 - \$110	14	\$1,050	7	7	16.9%	\$0	0	
office		\$250	1	\$250	0	1	1.2%	\$0	0	
Totals/Avgs	0	\$88	83	\$5,770	58	25		\$0	0	





Location Summary

• The property is located on Highway 21, approximately 25 miles southeast


of Austin. Cedar Creek, Austin MSA, is an unincorporated community in Bastrop

County, Texas, located 10 miles west of Bastrop at the intersection of State Highway

21 and Farm to Market Road 535.



Locator Map





PROPERTY FEATURES

NUMBER OF UNITS	83
NUMBER OF BUILDINGS	4
RENTABLE SQUARE FEET	9,160
LAND ACRES	1
STREET FRONTAGE	285
NUMBER OF PARKING SPACES	10

CONSTRUCTION

YEAR BUILT	2001
FENCING	yes
CONTROLLED ACCESS	yes





DAR R

-			
Domo			9 (1)
Demo		JIILS	
	9.01		

POPULATION	5 MILE	10 MILE	15 MILE
2000 Population	7,148	25,008	64,500
2010 Population	10,331	39,076	93,097
2020 Population	12,669	51,032	125,198
2025 Population	14,500	59,364	148,867
2020 African American	661	3,395	11,474
2020 American Indian	184	589	1,396
2020 Asian	112	698	1,394
2020 Hispanic	6,052	27,827	67,067
2020 Other Race	2,569	10,716	24,695
2020 White	8,636	33,842	81,885
2020 Multiracial	496	1,763	4,248
2020-2025: Population: Growth Rate	13.70 %	15.35 %	17.60 %

2020 HOUSEHOLD INCOME	5 MILE	10 MILE	15 MILE
less than \$15,000	328	1,490	3,569
\$15,000-\$24,999	163	1,092	2,838
\$25,000-\$34,999	269	965	2,831
\$35,000-\$49,999	541	2,078	5,028
\$50,000-\$74,999	646	2,889	7,227
\$75,000-\$99,999	576	2,275	5,917
\$100,000-\$149,999	677	2,640	6,212
\$150,000-\$199,999	728	1,682	2,954
\$200,000 or greater	282	924	1,968
Median HH Income	\$80,509	\$69,252	\$65,169
Average HH Income	\$100,891	\$89,558	\$84,169

HOUSEHOLDS	5 MILE	10 MILE	15 MILE
2000 Total Housing	2,594	9,044	22,204
2010 Total Households	3,447	12,442	28,724
2020 Total Households	4,211	16,035	38,543
2025 Total Households	4,793	18,498	46,065
2020 Average Household Size	3.01	3.18	3.15
2000 Owner Occupied Housing	2,073	6,955	16,434
2000 Renter Occupied Housing	365	1,332	4,077
2020 Owner Occupied Housing	3,378	12,865	30,599
2020 Renter Occupied Housing	833	3,170	7,944
2020 Vacant Housing	313	1,180	2,847
2020 Total Housing	4,524	17,215	41,390
2025 Owner Occupied Housing	3,923	15,133	37,287
2025 Renter Occupied Housing	870	3,365	8,778
2025 Vacant Housing	403	1,422	3,273
2025 Total Housing	5,196	19,920	49,338
2020-2025: Households: Growth Rate	13.10 %	14.50 %	18.15 %

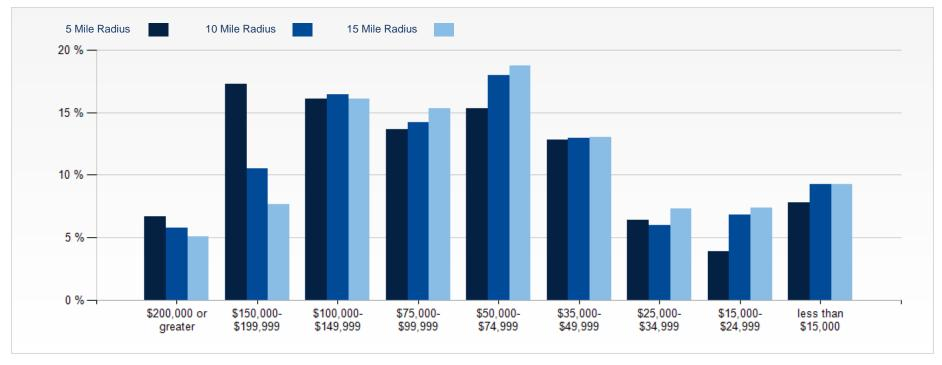


5 MILE	10 MILE	15 MILE
716	3,260	8,812
720	3,112	8,339
781	3,324	8,358
860	3,422	8,127
789	3,090	7,411
938	3,359	7,774
910	3,119	7,337
727	2,488	5,894
542	1,833	4,282
297	1,005	2,328
144	516	1,261
101	403	1,083
9,575	37,411	92,451
38	35	35
	716 720 781 860 789 938 910 727 542 297 144 101 9,575	7163,2607203,1127813,3248603,4227893,0909383,3599103,1197272,4885421,8332971,0051445161014039,57537,411

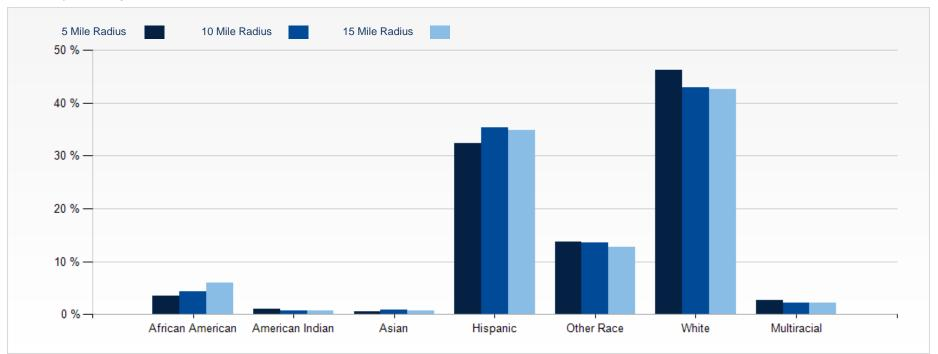
2025 POPULATION BY AGE	5 MILE	10 MILE	15 MILE
2025 Population Age 30-34	1,026	4,541	11,693
2025 Population Age 35-39	846	3,877	10,372
2025 Population Age 40-44	833	3,504	9,344
2025 Population Age 45-49	880	3,619	9,169
2025 Population Age 50-54	942	3,648	8,741
2025 Population Age 55-59	870	3,337	8,114
2025 Population Age 60-64	1,003	3,544	8,412
2025 Population Age 65-69	937	3,188	7,701
2025 Population Age 70-74	701	2,385	5,857
2025 Population Age 75-79	500	1,682	4,018
2025 Population Age 80-84	248	849	2,057
2025 Population Age 85+	140	531	1,427
2025 Population Age 18+	10,956	43,520	110,013
2025 Median Age	39	36	35

2020 INCOME BY AGE	5 MILE	10 MILE	15 MILE	2025 INCOME BY AGE	5 MILE	10 MILE	15 MILE
Median Household Income 25-34	\$80,224	\$69,189	\$64,926	Median Household Income 25-34	\$84,387	\$76,216	\$71,120
Average Household Income 25-34	\$101,484	\$86,427	\$80,740	Average Household Income 25-34	\$109,464	\$96,228	\$88,828
Median Household Income 35-44	\$97,565	\$81,620	\$77,419	Median Household Income 35-44	\$103,787	\$88,918	\$83,413
Average Household Income 35-44	\$108,041	\$98,732	\$92,557	Average Household Income 35-44	\$117,867	\$109,283	\$102,338
Median Household Income 45-54	\$90,172	\$78,749	\$76,324	Median Household Income 45-54	\$97,745	\$85,149	\$82,188
Average Household Income 45-54	\$104,805	\$97,000	\$94,037	Average Household Income 45-54	\$114,482	\$107,674	\$104,731
Median Household Income 55-64	\$83,810	\$71,191	\$67,159	Median Household Income 55-64	\$89,277	\$77,228	\$74,152
Average Household Income 55-64	\$104,410	\$92,168	\$86,905	Average Household Income 55-64	\$113,374	\$102,484	\$97,215
Median Household Income 65-74	\$74,181	\$60,054	\$55,941	Median Household Income 65-74	\$79,314	\$65,213	\$60,973
Average Household Income 65-74	\$100,198	\$84,683	\$75,707	Average Household Income 65-74	\$110,078	\$94,748	\$85,123
Average Household Income 75+	\$75,371	\$63,113	\$62,458	Average Household Income 75+	\$86,070	\$72,707	\$71,351

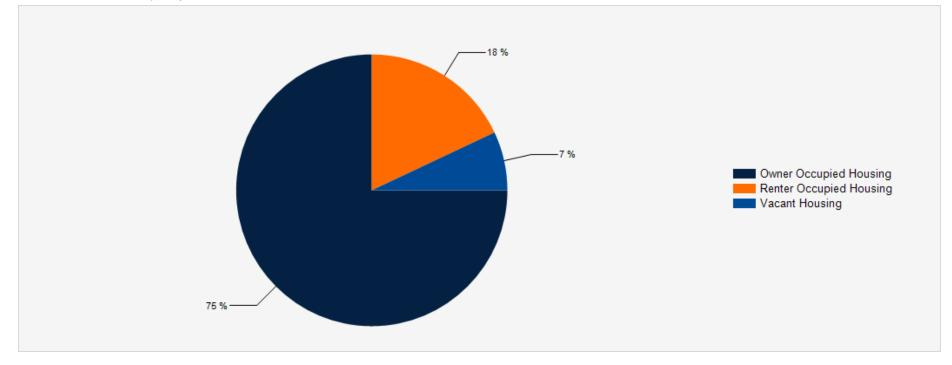
2020 Household Income



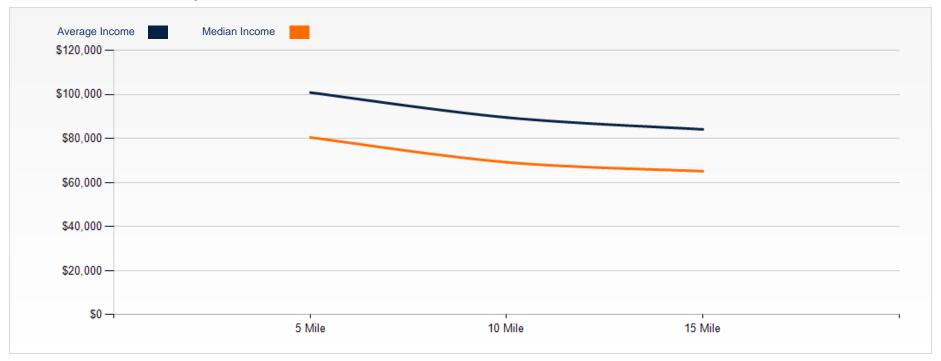
2020 Population by Race



2020 Household Occupancy - 5 Mile Radius



2020 Household Income Average and Median



Cedar Creek

CONFIDENTIALITY and DISCLAIMER

The information contained in the following offering memorandum is proprietary and strictly confidential. It is intended to be reviewed only by the party receiving it from Lake Park Investing LLC and it should not be made available to any other person or entity without the written consent of Lake Park Investing LLC.

By taking possession of and reviewing the information contained herein the recipient agrees to hold and treat all such information in the strictest confidence. The recipient further agrees that recipient will not photocopy or duplicate any part of the offering memorandum. If you have no interest in the subject property, please promptly return this offering memorandum to Lake Park Investing LLC. This offering memorandum has been prepared to provide summary, unverified financial and physical information to prospective purchasers, and to establish only a preliminary level of interest in the subject property.

The information contained herein is not a substitute for a thorough due diligence investigation. Lake Park Investing LLC has not made any investigation, and makes no warranty or representation with respect to the income or expenses for the subject property, the future projected financial performance of the property, the size and square footage of the property and improvements, the presence or absence of contaminating substances, PCBs or absestos, the compliance with local, state and federal regulations, the physical condition of the improvements thereon, or financial condition or business prospects of any tenant, or any tenant's plans or intentions to continue its occupancy of the subject property.

The information contained in this offering memorandum has been obtained from sources we believe reliable; however, Lake Park Investing LLC has not verified, and will not verify, any of the information contained herein, nor has Lake Park Investing LLC conducted any investigation regarding these matters and makes no warranty or representation whatsoever regarding the accuracy or completeness of the information provided. All potential buyers must take appropriate measures to verify all of the information set forth herein. Prospective buyers shall be responsible for their costs and expenses of investigating the subject property.

Exclusively Marketed by Lake Park Properties

Todd Festa (508) 579-4230 tmftae1@gmail.com