

### **OFFERING SUMMARY**

SALE PRICE:	\$980,000	
NUMBER OF UNITS:	5	
CAP RATE:	6.0%	
NOI:	\$58,800	
AVAILABLE SF:		
LEASE RATE:	N/A	
LOT SIZE:	43,134 SF	
BUILDING SIZE:	6,900 SF	
RENOVATED:	2009	
ZONING:	[C-G] COMMERCIAL, GENERAL	
MARKET:	Phoenix, AZ	
SUBMARKET:	Mesa, AZ	
PRICE / SF:	\$142.03	

# CLICK HERE TO VIEW VIDEO

#### **PROPERTY OVERVIEW**

Amazing opportunity to own a fantastic Office property on almost one acre with the perfect location! The expansive parking for the 6900sf office building is perfectly situated in a highly transited corner lot! Roof redone in August 2021! There is potential for a Drive-Thru operation, and the building is currently 100% occupied with long time tenants, great for an investor. Take a look before it's too late!

#### **PROPERTY HIGHLIGHTS**

- • Long Term Tenants
- · High Traffic Area
- In a large complex with medical tenants
- Room for rent growth
- Proforma Cap of 10%

#### KW COMMERCIAL

5301 N. Pima Road, Suite 130 Scottsdale, AZ 85250

## **DAN MCCLURE**

Associate Broker 0: 480.788.6254 C: 480.788.6254 danmcclure@kw.com AZ #BR652615000

We obtained the information above from sources we believe to be reliable. However, we have not verified its accuracy and make no guarantee, warranty or representation about it. It is submitted subject to the possibility of errors, omissions, change of price, rental or other conditions, prior sale, lease or financing, or withdrawal without notice. We include projections, opinions, assumptions or estimates for example only, and they may not represent current or future performance of the property. You and your tax and legal advisors should conduct your own investigation of the property and transaction.





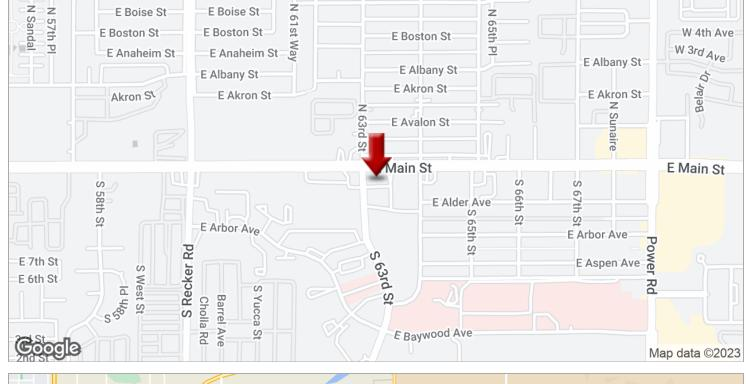
# KW COMMERCIAL 5301 N. Pima Road, Suite 130 Scottsdale, AZ 85250

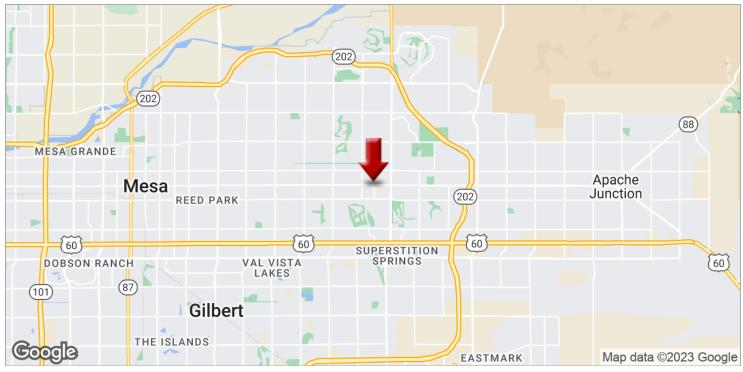
# **DAN MCCLURE**

Associate Broker 0: 480.788.6254 C: 480.788.6254 danmcclure@kw.com AZ #BR652615000

We obtained the information above from sources we believe to be reliable. However, we have not verified its accuracy and make no guarantee, warranty or representation about it. It is submitted subject to the possibility of errors, omissions, change of price, rental or other conditions, prior sale, lease or financing, or withdrawal without notice. We include projections, opinions, assumptions or estimates for example only, and they may not represent current or future performance of the property. You and your tax and legal advisors should conduct your own investigation of the property and transaction.







#### **KW COMMERCIAL**

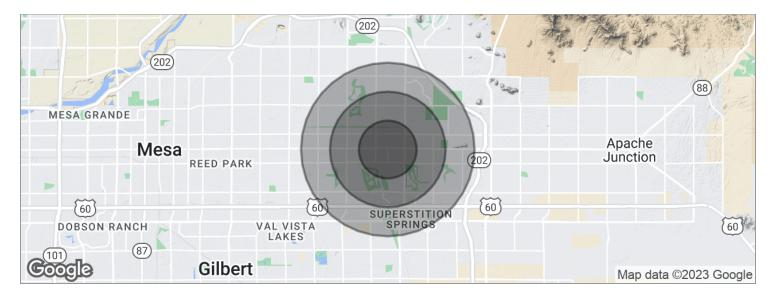
5301 N. Pima Road, Suite 130 Scottsdale, AZ 85250

# DAN MCCLURE

Associate Broker 0: 480.788.6254 C: 480.788.6254 danmcclure@kw.com AZ #BR652615000

We obtained the information above from sources we believe to be reliable. However, we have not verified its accuracy and make no guarantee, warranty or representation about it. It is submitted subject to the possibility of errors, omissions, change of price, ental or other conditions, prior sale, lease or financing, or withdrawal without notice. We include projections, opinions, assumptions or estimates for example only, and they may not represent current or future performance of the property. You and your tax and legal advisors should conduct your own investigation of the property and transaction.





POPULATION	1 MILE	2 MILES	3 MILES
Total population	18,584	64,966	133,632
Median age	51.6	43.3	40.2
Median age (male)	49.8	41.8	38.9
Median age (Female)	53.7	45.3	41.8
HOUSEHOLDS & INCOME	1 MILE	2 MILES	3 MILES
HOUSEHOLDS & INCOME  Total households	<b>1 MILE</b> 8,927	<b>2 MILES</b> 27,234	<b>3 MILES</b> 52,855
Total households	8,927	27,234	52,855

<sup>\*</sup> Demographic data derived from 2020 ACS - US Census

KW COMMERCIAL 5301 N. Pima Road, Suite 130 Scottsdale, AZ 85250

# **DAN MCCLURE**

Associate Broker 0: 480.788.6254 C: 480.788.6254 danmcclure@kw.com AZ #BR652615000