EXECUTIVE SUMMARY

Former Golden Corrall • 225 Cypress Edge Dr Palm Coast, FL 32164



OFFERING SUMMARY

Sale Price:

\$3,500,000

Price / SF: \$314.44

Lot Size: 2.56 Acres

Year Built: 2008

11,131 SF **Building Size:**

18-11-31-1230-00000-APN#:

0041

PROPERTY OVERVIEW

Incredible outparcel to Lowe's Home Improvement and other national tenants to include

Wal-Mart, Zaxby's and many others.

Located off highly desirable Palm Coast Pkwy.

Second generation restaurant that could be converted to retail or other uses.

LOCATION OVERVIEW

In the busy retail section off Palm Coast Pkwy and I-95

PHOTOS

Former Golden Corrall • 225 Cypress Edge Dr Palm Coast, FL 32164





JEFFERY T. ROBISON, CCIM

President | Broker 321.722.0707 X13 jeff@teamlbr.com Lightle Beckner Robison, Inc.

321.722.0707 • teamlbr.com 70 W. Hibiscus Blvd., Melbourne, FL 32901

Former Golden Corrall • 225 Cypress Edge Dr Palm Coast, FL 32164





JEFFERY T. ROBISON, CCIM

President | Broker 321.722.0707 X13 jeff@teamlbr.com

Lightle Beckner Robison, Inc.


ADDITIONAL PHOTOS

Former Golden Corrall • 225 Cypress Edge Dr Palm Coast, FL 32164










President | Broker 321.722.0707 X13 jeff@teamlbr.com Lightle Beckner Robison, Inc. 321.722.0707 • teamlbr.com 70 W. Hibiscus Blvd., Melbourne, FL 32901

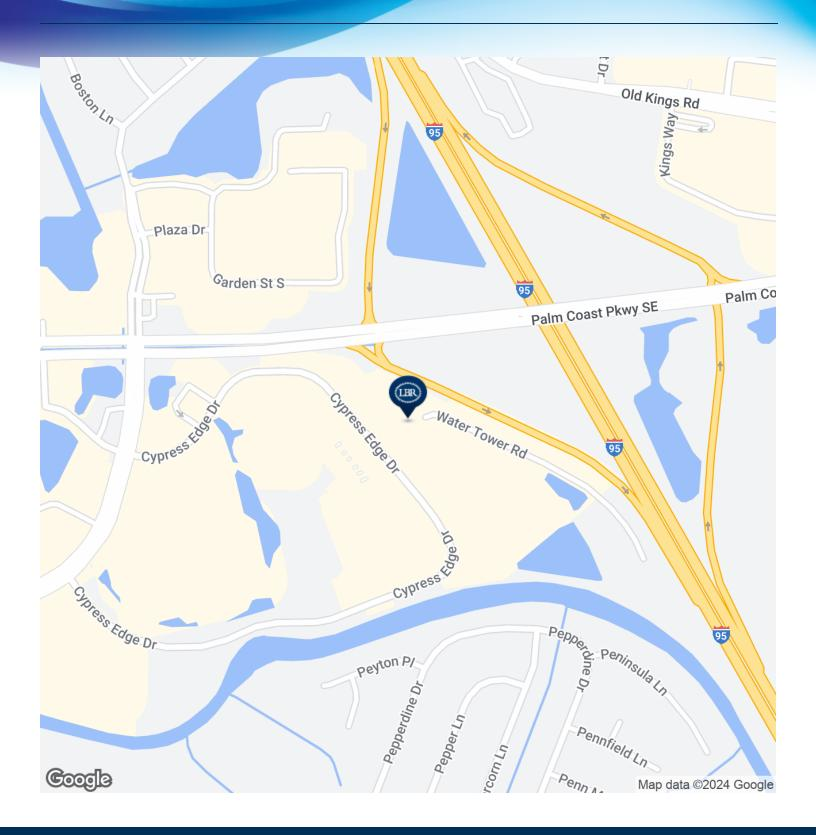
RETAIL MAP

Former Golden Corrall • 225 Cypress Edge Dr Palm Coast, FL 32164



LOCATION MAP

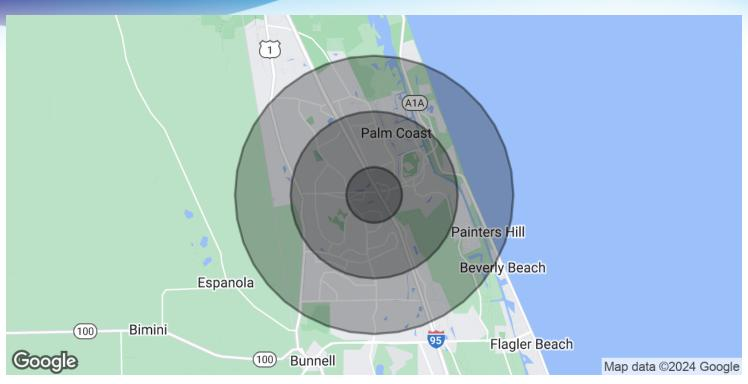
Former Golden Corrall • 225 Cypress Edge Dr Palm Coast, FL 32164



President | Broker 321.722.0707 X13 jeff@teamlbr.com Lightle Beckner Robison, Inc.
321.722.0707 • teamlbr.com
70 W. Hibiscus Blvd.,
Melbourne, FL 32901

DEMOGRAPHICS MAP & REPORT

Former Golden Corrall • 225 Cypress Edge Dr Palm Coast, FL 32164



POPULATION	I MILE	3 MILES	5 MILES
Total Population	5,374	39,156	66,341
Average Age	46.5	49.6	47.2
Average Age (Male)	43.9	48.3	46.1
Average Age (Female)	47.8	50.2	47.8
HOUSEHOLDS & INCOME	I MILE	3 MILES	5 MILES
HOUSEHOLDS & INCOME Total Households	I MILE 2,128	3 MILES 15,833	5 MILES 25,960
Total Households	2,128	15,833	25,960
Total Households # of Persons per HH	2,128 2.5	15,833 2.5	25,960 2.6

^{*} Demographic data derived from 2020 ACS - US Census