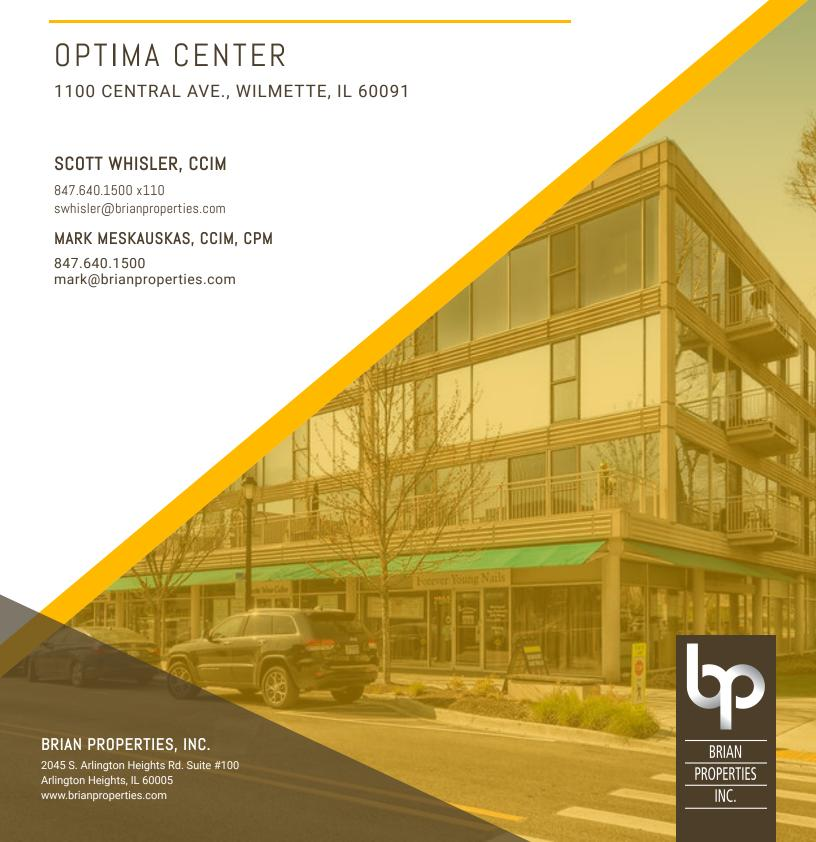
# RETAIL PROPERTY FOR LEASE





### **EXECUTIVE SUMMARY**

OPTIMA CENTER 1100 CENTRAL AVE. | WILMETTE, IL 60091



OFFERING SUMMARY

Building Size: 16,803 SF

Available SF: 2,375 - 2,843 SF

Rental Rate: \$24-45.00 SF/yr (NNN)

CAM: \$4.25 / SF

Real Estate Taxes: \$12.50 / SF

Traffic Count: 2,100

Parking Ratio: - per 1,000

Zoning: VC - Village Center Business

#### PROPERTY OVERVIEW

The Optima building is an established retail destination in the Wilmette community. The retail spaces available for lease are suitable for a variety of businesses and provide tenants with a high-quality environment in which to operate. The building is well-maintained and offers ample parking for customers. In addition, the location is highly visible and easily accessible, making it ideal for businesses looking to attract new customers.

#### LOCATION OVERVIEW

The Optima building is an outstanding retail opportunity located in the high-traffic near north suburb of Wilmette. The property is situated in the heart of downtown Wilmette providing excellent visibility and access. This village is a highly desirable northwest suburb, with a population of approximately 28,170.

#### PROPERTY HIGHLIGHTS

- · The building is prominently located in downtown Wilmette
- Ample Parking: Street parking, as well as surface parking, are available
- · Excellent visibility from the street

SCOTT WHISLER, CCIM

847.640.1500 x110 swhisler@brianproperties.com

MARK MESKAUSKAS, CCIM, CPM

847.640.1500

mark@brianproperties.com


BRIAN PROPERTIES, INC.

638-640 E. Golf Rd | Arlington Heights, IL 60005 847.640.1500 | brianproperties.com



# AVAILABLE SPACES

OPTIMA CENTER 1100 CENTRAL AVE. | WILMETTE, IL 60091



SUITE NUMBER	SIZE (SF)	LEASE RATE	REAL ESTATE TAXES	CAM	MONTHLY GROSS RENT	LEASE TYPE	COMMENTS
С	2,843 SF	\$24.00 SF/yr	\$12.50 SF/yr	\$4.25	\$9,654	NNN	
Н	2,375 SF	\$24.00 SF/yr	\$12.50 SF/yr	\$4.25	\$8,065	NNN	



# ADDITIONAL PHOTOS

OPTIMA CENTER 1100 CENTRAL AVE. | WILMETTE, IL 60091













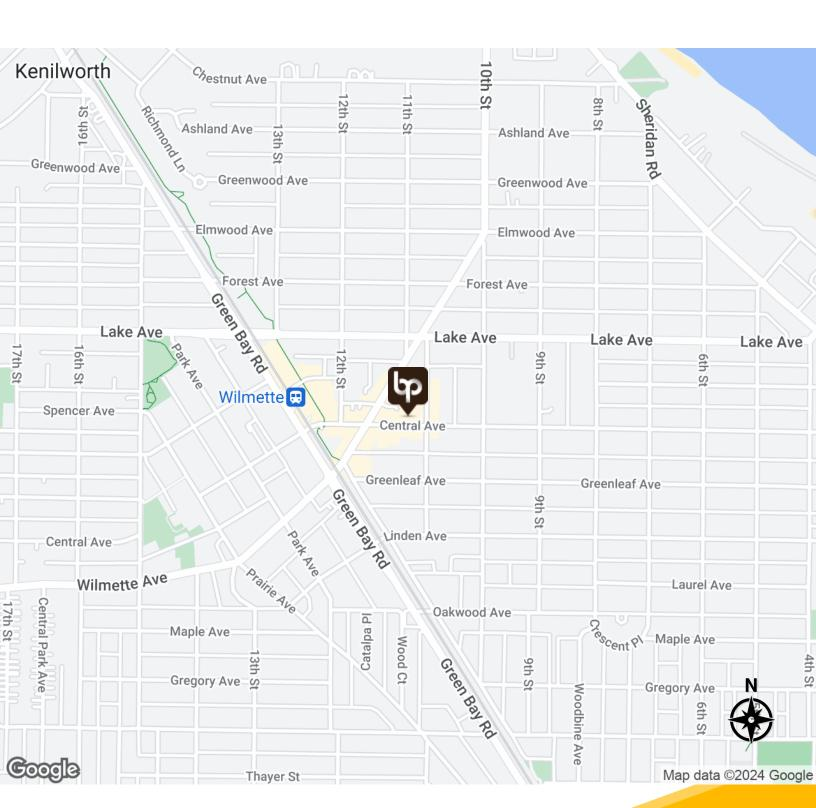






### LOCATION MAP

1100 CENTRAL AVE. | WILMETTE, IL 60091

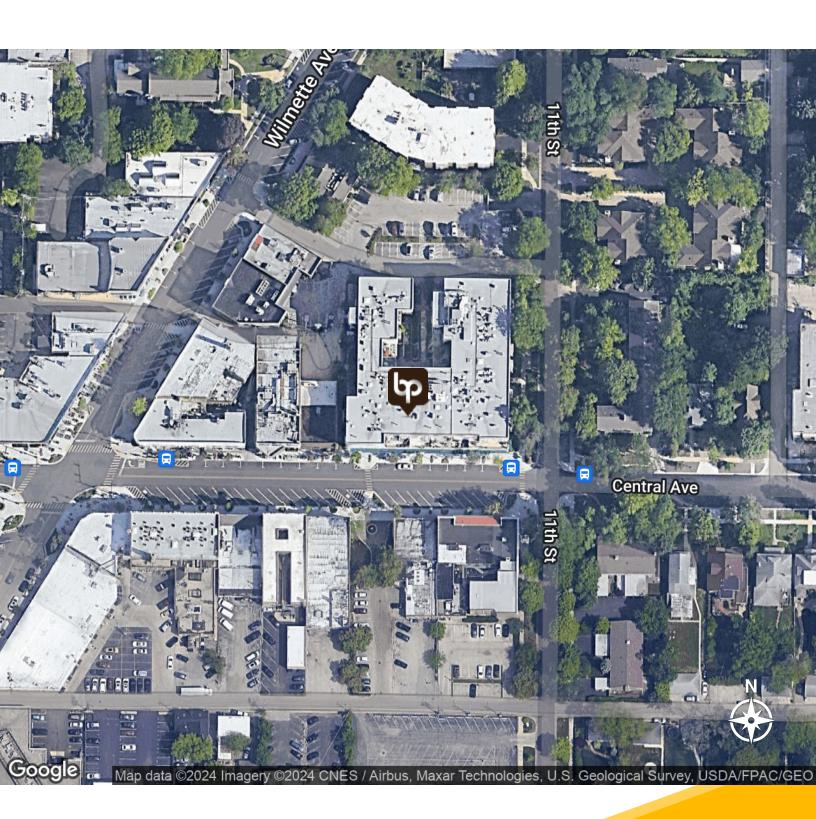




## **AERIAL MAP**

OPTIMA CENTER

1100 CENTRAL AVE. | WILMETTE, IL 60091

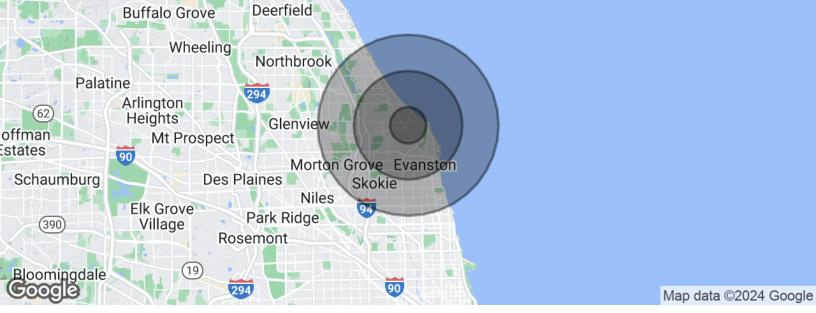




Lake Zurich

### DEMOGRAPHICS MAP & REPORT

OPTIMA CENTER 1100 CENTRAL AVE. | WILMETTE, IL 60091



(41)

Highland Park

POPULATION	1 MILE	3 MILES	5 MILES
Total Population	14,892	102,139	277,085
Average Age	42.4	40.1	39.9
Average Age (Male)	41.4	39.1	38.5
Average Age (Female)	43.8	41.0	41.2
HOUSEHOLDS & INCOME	1 MILE	3 MILES	5 MILES
Total Households	5,358	37,534	103,521
# of Persons per HH	2.8	2.7	2.7
Average HH Income	\$186,610	\$149,359	\$114,858
Average House Value	\$663,095	\$605,144	\$512,486

<sup>\*</sup> Demographic data derived from 2020 ACS - US Census

#### BRIAN PROPERTIES, INC.

2045 S. Arlington Heights Rd. Suite #100 Arlington Heights, IL 60005 www.brianproperties.com The information furnished herein is from sources deemed reliable and is subject to inspection and verification by all parties relying on it. No liability for its accuracy, errors, or omissions is assumed by Brian Properties, Inc. Price is subject to change listing may be withdrawn without notice.

