STEEL FABRICATION / WELDING SHOP FOR LEASE

TURN-KEY WELDING SHOP, EQUIPMENT AND FIXTURES IN PLACE

COMMERCIAL

24 Broadway St, Pittsfield, NH 03263





PROPERTY DESCRIPTION

Available once in a lifetime, the former home of Luckern Steel Services is available for lease to an active welder. Manufacturing area comes already set up with various equipment and materials, including but not limited to: 25,000+/- forklift, heavy-duty GEKA Hydrocrop sheer for stock steel, overhead crane on roller base, two massive welding tables, 36'+/- band saw, Lincoln Arc Welder R3S, 3-phase compressor, DeWault chop-saw and much more. This unique 4,549 SF building is sitting on 2.15 acres site. Provides ample outdoor storage, 3 Phase power municipal water and sewer, heated by Modine-type heater powered by propane to keep costs low. Drive-in with electric 14X12 foot roll-up door.

There is separate office area with cabinets and desks for easy set up, kitchenette, common break area and renovated restroom. Perfect turn-key start up business for hard-working and motivated to grow user

OFFERING SUMMARY

Lease Rate:	Negotiable
Number of Units:	1
Available SF:	Fully Leased
Lot Size:	2.15 Acres
Building Size:	4,549 SF

DEMOGRAPHICS	1 MILE	3 MILES	5 MILES
Total Households	229	1,996	4,129
Total Population	485	4,312	9,196
Average HH Income	\$62,559	\$65,655	\$75,290

We obtained the information above from sources we believe to be reliable. However, we have not verified its accuracy and make no guarantee, warranty or representation about it. It is submitted subject to the possibility of errors, omissions, change of price, rental or other conditions, prior sale, lease or financing, or withdrawal without notice. We include projections, opinions, assumptions or estimates for example only, and they may not represent current or future performance of the property. You and your tax and legal advisors should conduct your own investigation of the property and transcription.

VIKTORIA ALKOVA

Commercial Real Estate Agent, MiCP 0: 603.610.8500 C: 646.577.1194 viktoria@kwclcg.com NH #074657

DAVE GARVEY

Managing Director 0: 603.610.8523 C: 603.491.2854 davegarvey@kwcommercial.com NH #004637

KELLER WILLIAMS COASTAL REALTY

603.610.8500
750 Lafayette Rd.
Suite 201 - Coastal Land & Commercial Group
Portsmouth, NH 03801

STEEL FABRICATION / WELDING SHOP FOR LEASE

WAREHOUSE/SHOP AREA

24 Broadway St, Pittsfield, NH 03263

















We obtained the information above from sources we believe to be reliable. However, we have not verified its accuracy and make no guarantee, warranty or representation about it. It is submitted subject to the possibility of errors, omissions, change of price, rental or other conditions, prior sale, lease or financing, or withdrawal without notice. We include projections, opinions, assumptions or estimates for example only, and they may not represent current or future performance of the property. You and your tax and legal advisors should conduct your own investigation of the property and transactions.

VIKTORIA ALKOVA

Commercial Real Estate Agent, MiCP 0: 603.610.8500 C: 646.577.1194 viktoria@kwclcg.com NH #074657

DAVE GARVEY

Managing Director 0: 603.610.8523 C: 603.491.2854 davegarvey@kwcommercial.com NH #004637

KELLER WILLIAMS COASTAL REALTY

603.610.8500
750 Lafayette Rd.
Suite 201 - Coastal Land & Commercial Group
Portsmouth, NH 03801


STEEL FABRICATION / WELDING SHOP FOR LEASE

KITCHENETTE, BREAKROOM W/T LOCKERS AND BATHROOM

24 Broadway St, Pittsfield, NH 03263











We obtained the information above from sources we believe to be reliable. However, we have not verified its accuracy and make no guarantee, warranty or representation about it. It is submitted subject to the possibility of errors, omissions, change of price, rental or other conditions, prior sale, lease or financing, or withdrawal without notice. We include projections, opinions, assumptions or estimates for example only, and they may not represent current or future performance of the property. You and your tax and legal advisors should conduct your own investigation of the property and transaction.

Transaction.

VIKTORIA ALKOVA

Commercial Real Estate Agent, MiCP 0: 603.610.8500 C: 646.577.1194 viktoria@kwclcg.com NH #074657

DAVE GARVEY

Managing Director 0: 603.610.8523 C: 603.491.2854 davegarvey@kwcommercial.com NH #004637

KELLER WILLIAMS COASTAL REALTY

603.610.8500
750 Lafayette Rd.
Suite 201 - Coastal Land & Commercial Group
Portsmouth. NH 03801

EQUIPMENT AND FIXTURES IN PLACE

24 Broadway St, Pittsfield, NH 03263


















We obtained the information above from sources we believe to be reliable. However, we have not verified its accuracy and make no guarantee, warranty or representation about it. It is submitted subject to the possibility of errors, omissions, change of price, rental or other conditions, prior sale, lease or financing, or withdrawal without notice. We include projections, opinions, assumptions or estimates for example only, and they may not represent current or future performance of the property. You and your tax and legal advisors should conduct your own investigation of the property and transaction.

VIKTORIA ALKOVA

Commercial Real Estate Agent, MiCP 0: 603.610.8500 C: 646.577.1194 viktoria@kwclcg.com NH #074657

DAVE GARVEY

Managing Director 0: 603.610.8523 C: 603.491.2854 davegarvey@kwcommercial.com NH #004637

KELLER WILLIAMS COASTAL REALTY

603.610.8500 750 Lafayette Rd. Suite 201 - Coastal Land & Commercial Group Portsmouth, NH 03801

Latitude: 43.30397

Longitude: -71.32333

24 Broadway St, Pittsfield, New Hampshire, 03263 (20 minutes) 24 Broadway St, Pittsfield, New Hampshire, 03263 Drive time of 20 minutes

DEMOGRAPHIC SUMMARY

24 Broadway St, Pittsfield, New Hampshire, 03263

Drive time of 20 minutes

POPULATION



24,661

2022 Total Population (Esri)



19,184

2022 Total Daytime Population (Esri)

HOUSEHOLDS AND INCOME



9,514

2022 Total Households (Esri)



\$80,230

2022 Median Household Income (Esri)



\$104,153

2022 Average Household Income (Esri)

BUSINESS AND EMPLOYEES



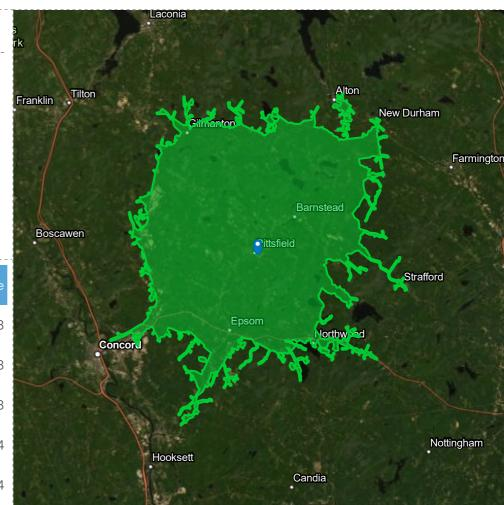
Businesses

953 2022 Total (NAICS11-99)



7,854
2022 Total (NAICS11-99)
Employees

Traffic volume	Street name	Direction D	istance
91	Warren Avenue	NW	0.3
91	Oak Street	NW	0.3
91	Joy Street	NW	0.3
4,271	Main St	NW	0.4
1,600	Catamount Rd	SE	0.4
91	Fairview Road	SE	0.5
91	Crescent Street	NW	0.5
91	Swett Road	SW	0.6
91	Russet Dr	SE	0.6
2,923	Barnstead Road	NE	0.7
Closest 10 locations	S		1 1 1 1 1



No data in this panel

Demographic Summary with Traffic

24 Broadway St, Pittsfield, New Hampshire, 03263 (20 minutes)24 Broadway St, Pittsfield, New Hampshire, 03263

Drive time of 20 minutes

Prepared by Esri & Viktoria Alkova

Latitude: 43.30397

Longitude: -71.32333

DEMOGRAPHIC SUMMARY

24 Broadway St, Pittsfield, New Hampshire, 03263

Drive time of 20 minutes

POPULATION



24,661

2022 Total Population (Esri)



19,184

2022 Total Daytime Population (Esri)

HOUSEHOLDS AND INCOME



9,514

2022 Total Households (Esri)



\$80,230

2022 Median Household Income (Esri)



\$104,153

2022 Average Household Income (Esri)

BUSINESS AND EMPLOYEES



953

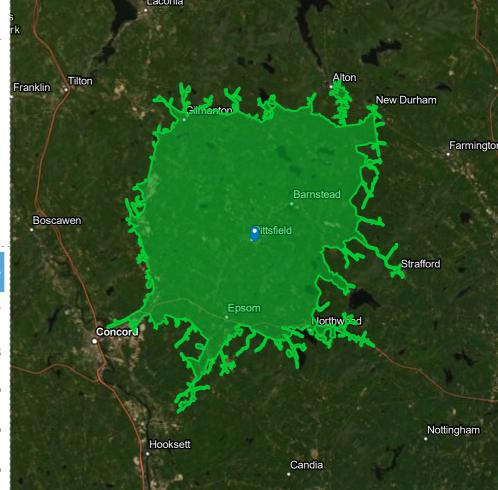
2022 Total (NAICS11-99) Businesses



7,854

2022 Total (NAICS11-99) Employees

1	Traffic volume	Street name	Direction	Distance
	3,106	Barnstead Road	NE	0.7
	9,900	Suncook Valley Rd	NE	0.8
	91	Cameron Drive	NW	0.9
- 4	1,836	Barnstead Rd	NE	0.9
	91	Cameron Drive	NW	0.9



No data in this panel

Closest 5 locations

Source: Esri-Data Axle, Esri. The vintage of the data is 2022.