8100 Sandpiper Circle, Suite 308, Nottingham, MD 21236 Available: 5,672 SF





#### **LISTING DATA**

**AVAILABLE SF:** 5,672

#### **ECONOMIC DATA**

**SALE PRICE:** \$215.00 / SF

#### **PROPERTY INFORMATION**

COUNTY:	Baltimore
MARKET:	Baltimore
SUBMARKET:	Baltimore County East

### **BUILDING DATA**

TOTAL BUILDING	<b>SF:</b> 45,000 SF
YEAR BUILT:	2009
ZONING:	ML

#### **PROPERTY OVERVIEW**

Class A professional condo for sale \$1,458.75 per month condo fees \$15,672.96 per year in real estate taxes

#### LOCATION OVERVIEW

Excellent access to I-695, I-95, Routes 43 and Rt 1. Located near The Avenue At White Marsh and White Marsh Mall.

#### **PROPERTY HIGHLIGHTS**

• Completely built out with a mix of private offices, conference room, and full kitchen

in

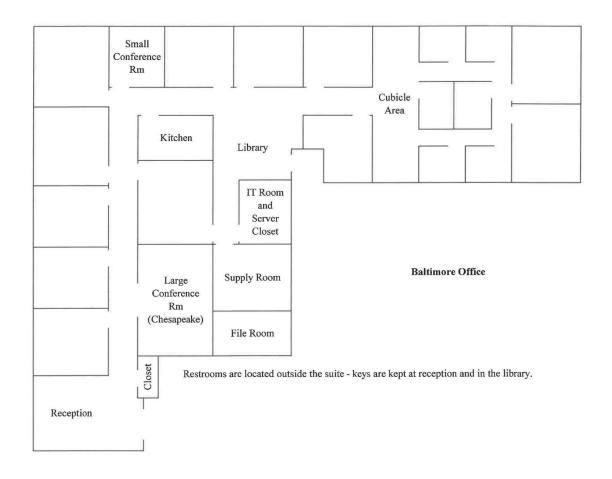
- Multiple nearby restaurants, shopping centers, and hospitality
- 3rd-floor space with immediate presence directly off the elevator

Bill Harrison Senior Vice President 443.741.4045 bharrison@lee-associates.com Ben Brooks Senior Associate 443.741.4053 bbrooks@lee-associates.com

8100 Sandpiper Circle, Suite 308, Nottingham, MD 21236 Available: 5,672 SF



in



#### Suite 308 | 5,672 SF

Bill Harrison Senior Vice President 443.741.4045 bharrison@lee-associates.com Ben Brooks Senior Associate 443.741.4053 bbrooks@lee-associates.com

8100 Sandpiper Circle, Suite 308, Nottingham, MD 21236 Available: 5,672 SF











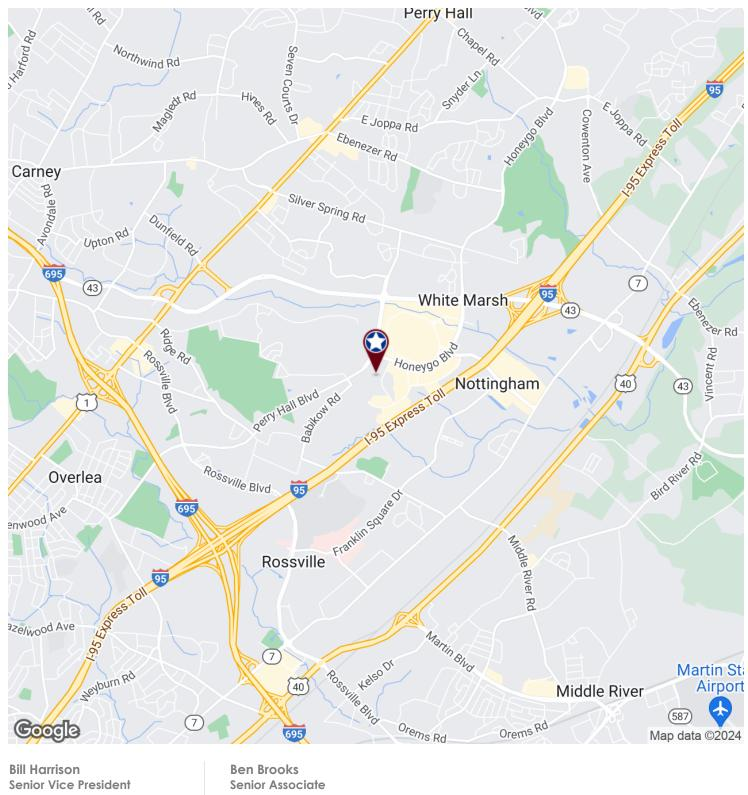




Bill Harrison Senior Vice President 443.741.4045 bharrison@lee-associates.com Ben Brooks Senior Associate 443.741.4053 bbrooks@lee-associates.com

8100 Sandpiper Circle, Suite 308, Nottingham, MD 21236 Available: 5,672 SF

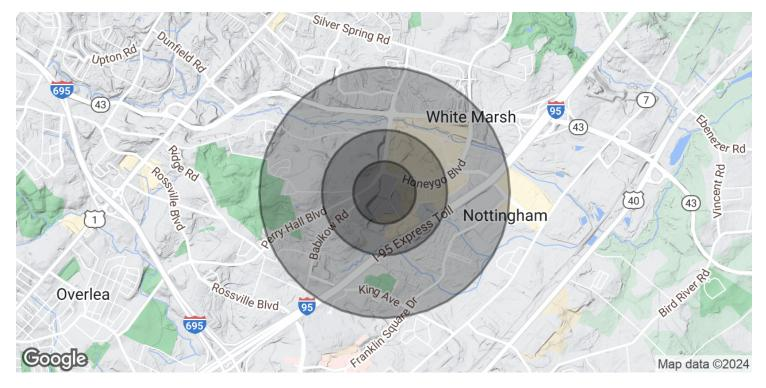




443.741.4045 bharrison@lee-associates.com 443.741.4053 bbrooks@lee-associates.com

8100 Sandpiper Circle, Suite 308, Nottingham, MD 21236 Available: 5,672 SF





POPULATION	0.25 MILES	0.5 MILES	1 MILE
Total Population	191	968	8,596
Average Age	43.9	44.0	40.1
Average Age (Male)	47.1	46.1	39.5
Average Age (Female)	43.3	44.8	41.9
HOUSEHOLDS & INCOME	0.25 MILES	0.5 MILES	1 MILE
HOUSEHOLDS & INCOME Total Households	<b>0.25 MILES</b> 64	<b>0.5 MILES</b> 369	<b>1 MILE</b> 3,597
Total Households	64	369	3,597
Total Households # of Persons per HH	64 3.0	369 2.6	3,597 2.4

\* Demographic data derived from 2020 ACS - US Census

Bill Harrison Senior Vice President 443.741.4045 bharrison@lee-associates.com Ben Brooks Senior Associate 443.741.4053 bbrooks@lee-associates.com