

## **Thorp Street Portfolio**

BINGHAMTON, NY



PRESENTED BY:

KW COMMERCIAL 49 Court Street Suite 300B Binghampton, NY 13901

#### SCOTT WARREN, CCIM

Associate Broker 0: 607.621.0439 scottwarrencre@gmail.com NY #10401296678

#### **Table Of Contents**

#### **TABLE OF CONTENTS**

PROPERTY INFORMATION	3
LOCATION INFORMATION	7
FINANCIAL ANALYSIS	11
SALE COMPARABLES	15
LEASE COMPARABLES	18
DEMOGRAPHICS	21
ADDITIONAL INFORMATION	23

#### **CONFIDENTIALITY & DISCLAIMER**

All materials and information received or derived from Scott Warren - KW - NY - Greater Binghamton its directors, officers, agents, advisors, affiliates and/or any third party sources are provided without representation or warranty as to completeness, veracity, or accuracy, condition of the property, compliance or lack of compliance with applicable governmental requirements, developability or suitability, financial performance of the property, projected financial performance of the property for any party's intended use or any and all other matters.

Neither Scott Warren - KW - NY - Greater Binghamton its directors, officers, agents, advisors, or affiliates makes any representation or warranty, express or implied, as to accuracy or completeness of the any materials or information provided, derived, or received. Materials and information from any source, whether written or verbal, that may be furnished for review are not a substitute for a party's active conduct of its own due diligence to determine these and other matters of significance to such party. Scott Warren - KW - NY - Greater Binghamton will not investigate or verify any such matters or conduct due diligence for a party unless otherwise agreed in writing.

#### EACH PARTY SHALL CONDUCT ITS OWN INDEPENDENT INVESTIGATION AND DUE DILIGENCE.

Any party contemplating or under contract or in escrow for a transaction is urged to verify all information and to conduct their own inspections and investigations including through appropriate third party independent professionals selected by such party. All financial data should be verified by the party including by obtaining and reading applicable documents and reports and consulting appropriate independent professionals. Scott Warren - KW - NY - Greater Binghamton makes no warranties and/or representations regarding the veracity, completeness, or relevance of any financial data or assumptions. Scott Warren - KW - NY - Greater Binghamton does not serve as a financial advisor to any party regarding any proposed transaction. All data and assumptions regarding financial performance, including that used for financial modeling purposes, may differ from actual data or performance. Any estimates of market rents and/or projected rents that may be provided to a party do not necessarily mean that rents can be established at or increased to that level. Parties must evaluate any applicable contractual and governmental limitations as well as market conditions, vacancy factors and other issues in order to determine rents from or for the property.

Legal questions should be discussed by the party with an attorney. Tax questions should be discussed by the party with a certified public accountant or tax attorney. Title questions should be discussed by the party with a title officer or attorney. Questions regarding the condition of the property and whether the property complies with applicable governmental requirements should be discussed by the party with appropriate engineers, architects, contractors, other consultants and governmental agencies. All properties and services are marketed by Scott Warren - KW - NY - Greater Binghamton in compliance with all applicable fair housing and equal opportunity laws.



## 1

## **PROPERTY INFORMATION**

PROPERTY SUMMARY
PROPERTY DESCRIPTION
PROPERTY DETAILS

THORP STREET PORTFOLIO 1 | PROPERTY INFORMATION

### **Property Summary**



#### **PROPERTY DESCRIPTION**

Offered for sale is 3 parcels. 30, 72 and 48 Thorp St Binghamton. This includes a 4,200 SF warehouse, a parking lot and a 1,896 SF single family home on a corner location.

#### **PROPERTY HIGHLIGHTS**

OFFERING SUMMARY	
Sale Price:	\$800,000
Lot Size:	0.41 Acres

Building Size: 6,096 SF

DEMOGRAPHICS	0.25 MILES	0.5 MILES	1 MILE
Total Households	872	3,247	9,795
Total Population	1,910	6,838	18,882
Average HH Income	\$43,893	\$40,770	\$49,394



THORP STREET PORTFOLIO 1 | PROPERTY INFORMATION

### **Property Description**



#### **PROPERTY DESCRIPTION**

Offered for sale is 3 parcels. 30, 72 and 48 Thorp St Binghamton. This includes a 4,200 SF warehouse, a parking lot and a 1,896 SF single family home on a corner location.

#### **LOCATION DESCRIPTION**

Package deal of 3 Parcels all located on Thorp Street in Binghamton



THORP STREET PORTFOLIO 1 | PROPERTY INFORMATION

### **Property Details**

\$800,000 Sale Price

**LOCATION INFORMATION** 

**Building Name** Thorp Street Portfolio Street Address 30, 72 & 48 Thorp St City, State, Zip Binghamton, NY 13901 Broome County

**BUILDING INFORMATION** 

**Building Size** 6,096 SF Tenancy Multiple Number of Floors 2 Year Built 1960 PROPERTY INFORMATION Property Type Special Purpose Property Subtype

Zoning Residential multi-unit dwelling

Other

Lot Size 0.41 Acres

**PARKING & TRANSPORTATION** 

**UTILITIES & AMENITIES** 



## 2

## LOCATION INFORMATION

**REGIONAL MAP** 

**LOCATION MAP** 

**AERIAL MAP** 

THORP STREET PORTFOLIO 2 | LOCATION INFORMATION

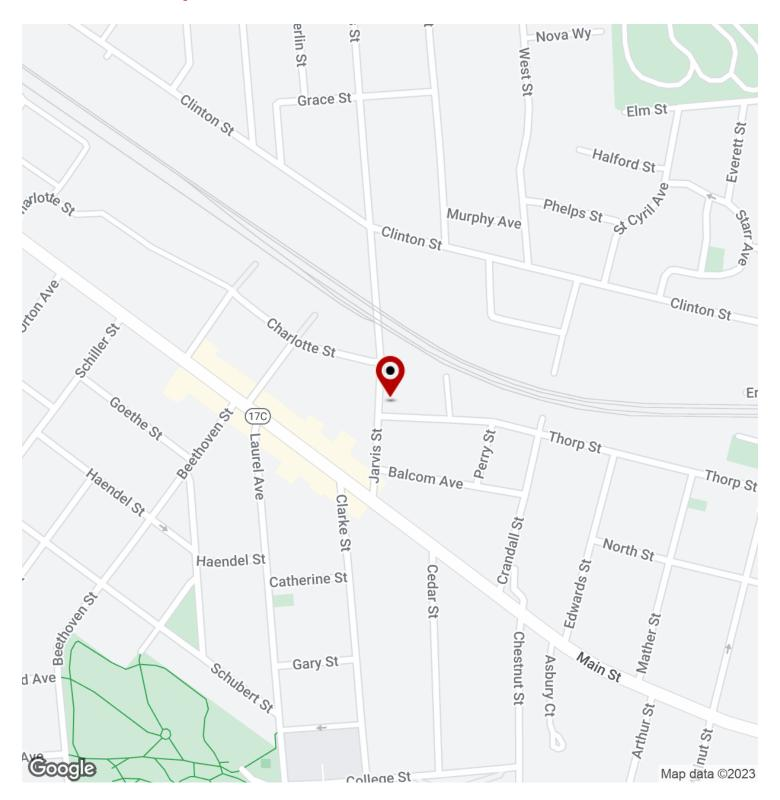
### **Regional Map**





THORP STREET PORTFOLIO 2 | LOCATION INFORMATION

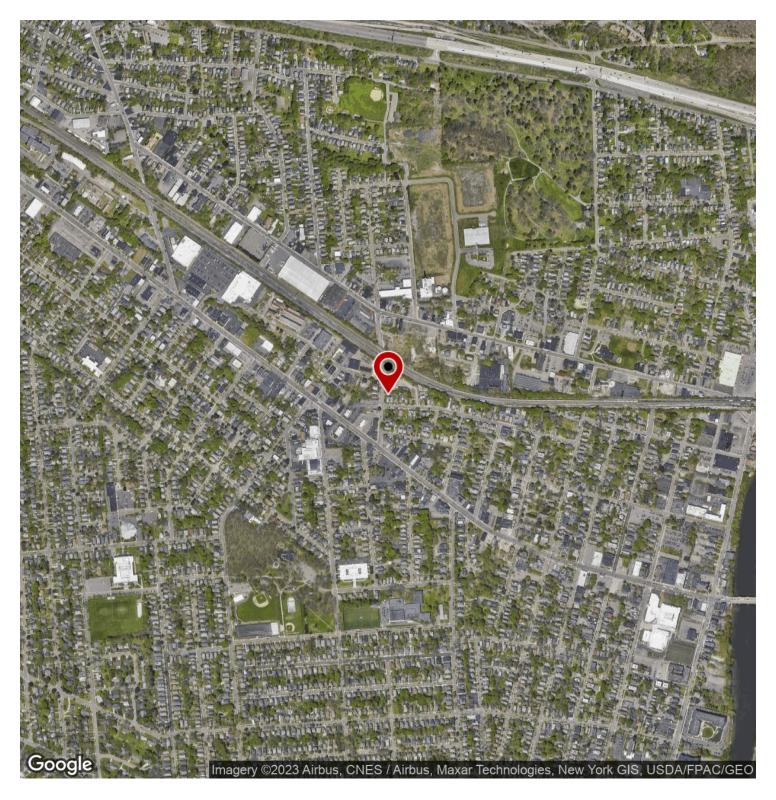
### **Location Map**





THORP STREET PORTFOLIO 2 | LOCATION INFORMATION

### **Aerial Map**





## 3

## FINANCIAL ANALYSIS

FINANCIAL SUMMARY
INCOME & EXPENSES
TENANT PROFILES

THORP STREET PORTFOLIO 3 | FINANCIAL ANALYSIS

## **Financial Summary**

NVEST		

Price \$800,000

Price per SF \$131

**OPERATING DATA** 

**FINANCING DATA** 



THORP STREET PORTFOLIO 3 | FINANCIAL ANALYSIS

## **Income & Expenses**

INCOME SUMMARY	
NET INCOME	\$0
EXPENSES SUMMARY	
OPERATING EXPENSES	\$0
NET OPERATING INCOME	\$0



THORP STREET PORTFOLIO 3 | FINANCIAL ANALYSIS

#### **Tenant Profiles**

Please Upload **Tenant Logo/Photo** 

#### **TENANT HIGHLIGHTS**

- · Add bullets here...

#### **TENANT OVERVIEW**

Company: Founded: Locations: Total Revenue: Net Income: Net Worth: Lease Rate: Headquarters: -

#### **RENT SCHEDULE**

LEASE YEARS	ANNUAL RENT	BUMP	YIELD
-	-	-	-
-	-	-	-
-	-	-	-
_	_	_	_

#### **CUSTOM TEXT**

Add text here...



## 4

## SALE COMPARABLES

SALE COMPS

SALE COMPS MAP & SUMMARY

THORP STREET PORTFOLIO 4 | SALE COMPARABLES

### Sale Comps



It turns out, you don't have any Comps Selected!



THORP STREET PORTFOLIO 4 | SALE COMPARABLES

### Sale Comps Map & Summary



It turns out, you don't have any Comps Selected!



## 5

## LEASE COMPARABLES

**LEASE COMPS** 

LEASE COMPS MAP & SUMMARY

THORP STREET PORTFOLIO 5 | LEASE COMPARABLES

### **Lease Comps**



It turns out, you don't have any Comps Selected!



THORP STREET PORTFOLIO 5 | LEASE COMPARABLES

## **Lease Comps Map & Summary**



It turns out, you don't have any Comps Selected!

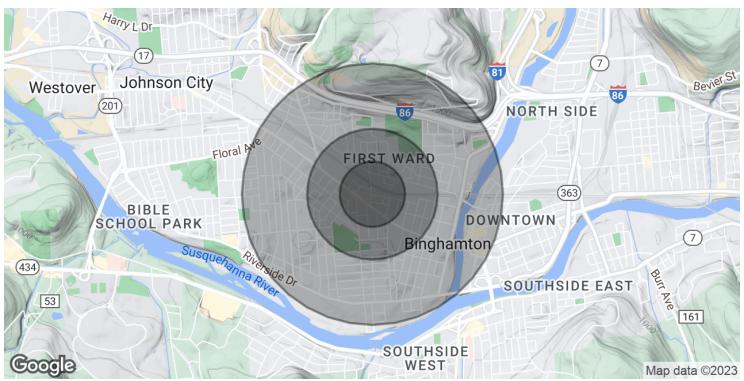


# THORP STREET PORTFOLIO DEMOGRAPHICS

**DEMOGRAPHICS MAP & REPORT** 

THORP STREET PORTFOLIO 6 | DEMOGRAPHICS

### Demographics Map & Report



POPULATION	0.25 MILES	0.5 MILES	1 MILE
Total Population	1,910	6,838	18,882
Average Age	25.4	27.9	35.9
Average Age (Male)	25.2	27.2	33.9
Average Age (Female)	27.8	30.6	38.3
HOUSEHOLDS & INCOME	0.25 MILES	0.5 MILES	1 MILE
Total Households	872	3,247	9,795
# of Persons per HH	2.2	2.1	1.9
Average HH Income	\$43,893	\$40,770	\$49,394
Average House Value	\$37,595	\$51,221	\$76,794
* Demonstration data devision of from 2000 ACC LIC Consus			

<sup>\*</sup> Demographic data derived from 2020 ACS - US Census



## 7

## **ADDITIONAL INFORMATION**

SITE PLANS

THORP STREET PORTFOLIO 7 | ADDITIONAL INFORMATION

### **Site Plans**



It turns out, you don't have any Site Plans Uploaded!

(be sure to add site plans in the <u>Property Edit Form</u> or "Publish on Website and Docs" in the <u>Plans Tab</u>)

