

Hawley St Portfolio

BINGHAMTON, NY



PRESENTED BY:

KW COMMERCIAL 49 Court Street Suite 300B Binghampton, NY 13901

SCOTT WARREN, CCIM

Associate Broker 0: 607.621.0439 scottwarrencre@gmail.com NY #10401296678

Table Of Contents

TABLE OF CONTENTS

| PROPERTY INFORMATION | 3 |
|------------------------|----|
| LOCATION INFORMATION | 8 |
| FINANCIAL ANALYSIS | 12 |
| SALE COMPARABLES | 16 |
| LEASE COMPARABLES | 19 |
| DEMOGRAPHICS | 22 |
| ADDITIONAL INFORMATION | 24 |

CONFIDENTIALITY & DISCLAIMER

All materials and information received or derived from Scott Warren - KW - NY - Greater Binghamton its directors, officers, agents, advisors, affiliates and/or any third party sources are provided without representation or warranty as to completeness, veracity, or accuracy, condition of the property, compliance or lack of compliance with applicable governmental requirements, developability or suitability, financial performance of the property, projected financial performance of the property for any party's intended use or any and all other matters.

Neither Scott Warren - KW - NY - Greater Binghamton its directors, officers, agents, advisors, or affiliates makes any representation or warranty, express or implied, as to accuracy or completeness of the any materials or information provided, derived, or received. Materials and information from any source, whether written or verbal, that may be furnished for review are not a substitute for a party's active conduct of its own due diligence to determine these and other matters of significance to such party. Scott Warren - KW - NY - Greater Binghamton will not investigate or verify any such matters or conduct due diligence for a party unless otherwise agreed in writing.

EACH PARTY SHALL CONDUCT ITS OWN INDEPENDENT INVESTIGATION AND DUE DILIGENCE.

Any party contemplating or under contract or in escrow for a transaction is urged to verify all information and to conduct their own inspections and investigations including through appropriate third party independent professionals selected by such party. All financial data should be verified by the party including by obtaining and reading applicable documents and reports and consulting appropriate independent professionals. Scott Warren - KW - NY - Greater Binghamton makes no warranties and/or representations regarding the veracity, completeness, or relevance of any financial data or assumptions. Scott Warren - KW - NY - Greater Binghamton does not serve as a financial advisor to any party regarding any proposed transaction. All data and assumptions regarding financial performance, including that used for financial modeling purposes, may differ from actual data or performance. Any estimates of market rents and/or projected rents that may be provided to a party do not necessarily mean that rents can be established at or increased to that level. Parties must evaluate any applicable contractual and governmental limitations as well as market conditions, vacancy factors and other issues in order to determine rents from or for the property.

Legal questions should be discussed by the party with an attorney. Tax questions should be discussed by the party with a certified public accountant or tax attorney. Title questions should be discussed by the party with a title officer or attorney. Questions regarding the condition of the property and whether the property complies with applicable governmental requirements should be discussed by the party with appropriate engineers, architects, contractors, other consultants and governmental agencies. All properties and services are marketed by Scott Warren - KW - NY - Greater Binghamton in compliance with all applicable fair housing and equal opportunity laws.



PROPERTY INFORMATION

PROPERTY SUMMARY
PROPERTY DESCRIPTION
PROPERTY DETAILS
ADDITIONAL PHOTOS

Property Summary



PROPERTY DESCRIPTION

Offered for sale as a package or as individual properties is 6 Buildings on Hawley St in Binghamton. These are ready for renovations or redevelopment. 132 Hawley has 4 beds and is 2,024 sq ft. 134 Hawley is 2,121 sq ft. 160 Hawley is 2,146 sq ft. 181 Hawley has 7bed 2 1/2 bath at 3,581 sq ft.


PROPERTY HIGHLIGHTS

| UFFERING SUMMARY | |
|------------------|-------------|
| Sale Price: | \$1,600,000 |
| Number of Units: | 11 |
| Lot Size: | 0.09 Acres |
| Building Size: | 16,396 SF |

| DEMOGRAPHICS | 0.25 MILES | 0.5 MILES | 1 MILE |
|-------------------|------------|-----------|----------|
| Total Households | 655 | 2,330 | 8,049 |
| Total Population | 963 | 3,419 | 14,094 |
| Average HH Income | \$19,090 | \$21,489 | \$34,401 |



Property Description



PROPERTY DESCRIPTION

Offered for sale as a package or as individual properties is 6 Buildings on Hawley St in Binghamton. These are ready for renovations or redevelopment. 132 Hawley has 4 beds and is 2,024 sq ft. 134 Hawley is 2,121 sq ft. 160 Hawley is 2,146 sq ft. 181 Hawley has 7bed 2 1/2 bath at 3,581 sq ft.

LOCATION DESCRIPTION

Court Street to Rutherford, right onto Hawley Street



Broome

Property Details

Sale Price \$1,600,000

LOCATION INFORMATION

Building Name Hawley St Portfolio
Street Address 132, 134, 137, 160 181-182
Hawley Street
City, State, Zip Binghamton, NY 13901

BUILDING INFORMATION

County

Building Size 16,396 SF
Tenancy Multiple
Number of Floors 2
Year Built 1985

PROPERTY INFORMATION

Property Type Multifamily
Property Subtype Mid-Rise
Zoning Multi Unit Residential Dwelling
Lot Size 0.09 Acres

PARKING & TRANSPORTATION

UTILITIES & AMENITIES



Additional Photos




























2

LOCATION INFORMATION

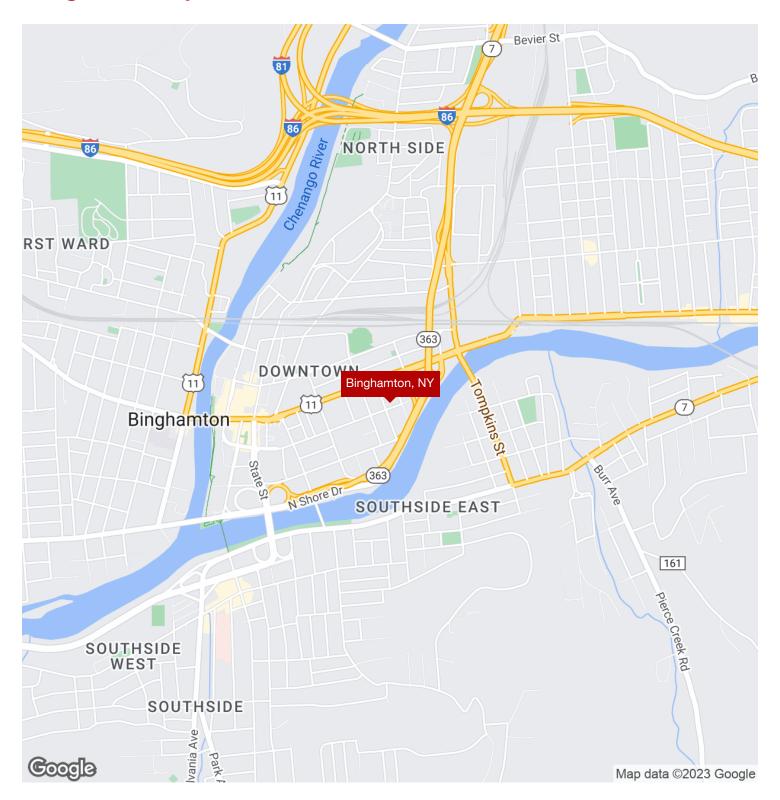
REGIONAL MAP

LOCATION MAP

AERIAL MAP

HAWLEY ST PORTFOLIO 2 | LOCATION INFORMATION

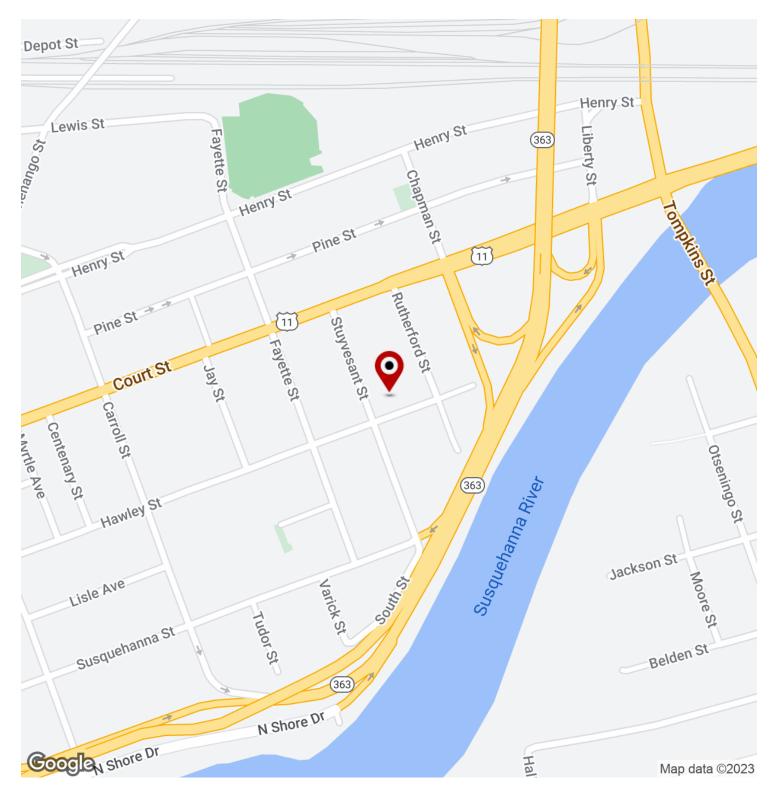
Regional Map





HAWLEY ST PORTFOLIO 2 | LOCATION INFORMATION

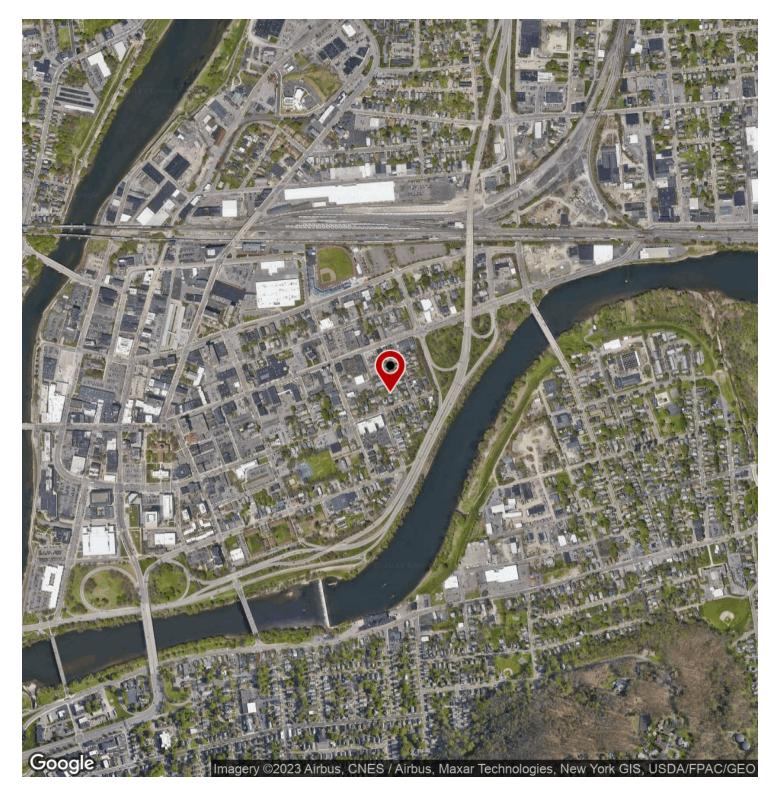
Location Map





HAWLEY ST PORTFOLIO 2 | LOCATION INFORMATION

Aerial Map





3

FINANCIAL ANALYSIS

FINANCIAL SUMMARY
INCOME & EXPENSES
TENANT PROFILES

HAWLEY ST PORTFOLIO 3 | FINANCIAL ANALYSIS

Financial Summary

INVESTMENT OVERVIEW

 Price
 \$1,600,000

 Price per SF
 \$98

Price per Unit \$145,455

OPERATING DATA

FINANCING DATA



HAWLEY ST PORTFOLIO 3 | FINANCIAL ANALYSIS

Income & Expenses

| INCOME SUMMARY | |
|----------------------|-----|
| NET INCOME | \$0 |
| | |
| EXPENSES SUMMARY | |
| OPERATING EXPENSES | \$0 |
| | |
| NET OPERATING INCOME | \$0 |



HAWLEY ST PORTFOLIO 3 | FINANCIAL ANALYSIS

Tenant Profiles

Please Upload **Tenant Logo/Photo**

TENANT HIGHLIGHTS

- · Add bullets here...

TENANT OVERVIEW

Company: Founded: Locations: Total Revenue: Net Income: Net Worth: Lease Rate: Headquarters: -

RENT SCHEDULE

| LEASE YEARS | ANNUAL RENT | BUMP | YIELD |
|-------------|-------------|------|-------|
| - | - | - | - |
| - | - | - | - |
| - | - | - | - |
| _ | _ | _ | _ |

CUSTOM TEXT

Add text here...



4

SALE COMPARABLES

SALE COMPS

SALE COMPS MAP & SUMMARY

HAWLEY ST PORTFOLIO 4 | SALE COMPARABLES

Sale Comps



It turns out, you don't have any Comps Selected!



HAWLEY ST PORTFOLIO 4 | SALE COMPARABLES

Sale Comps Map & Summary



It turns out, you don't have any Comps Selected!



5

LEASE COMPARABLES

LEASE COMPS

LEASE COMPS MAP & SUMMARY

HAWLEY ST PORTFOLIO 5 | LEASE COMPARABLES

Lease Comps



It turns out, you don't have any Comps Selected!



HAWLEY ST PORTFOLIO 5 | LEASE COMPARABLES

Lease Comps Map & Summary



It turns out, you don't have any Comps Selected!

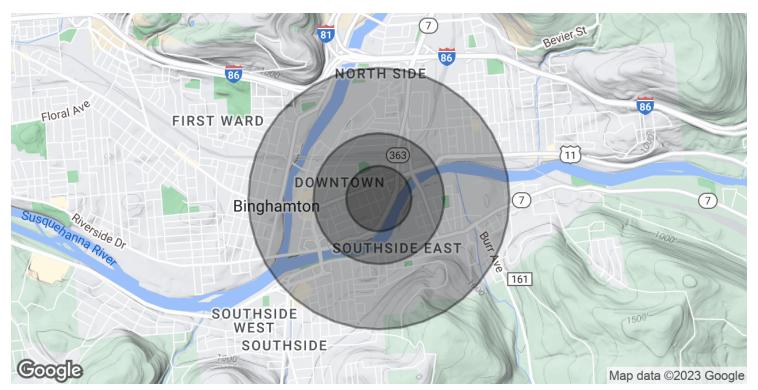


DEMOGRAPHICS 6

DEMOGRAPHICS MAP & REPORT

HAWLEY ST PORTFOLIO 6 | DEMOGRAPHICS

Demographics Map & Report



| POPULATION | 0.25 MILES | 0.5 MILES | 1 MILE |
|--|------------|-----------|----------|
| Total Population | 963 | 3,419 | 14,094 |
| Average Age | 30.0 | 33.9 | 37.1 |
| Average Age (Male) | 28.8 | 35.3 | 34.7 |
| Average Age (Female) | 29.0 | 32.4 | 39.1 |
| | | | |
| HOUSEHOLDS & INCOME | 0.25 MILES | 0.5 MILES | 1 MILE |
| Total Households | 655 | 2,330 | 8,049 |
| # of Persons per HH | 1.5 | 1.5 | 1.8 |
| Average HH Income | \$19,090 | \$21,489 | \$34,401 |
| Average House Value | \$280,252 | \$145,438 | \$87,030 |
| * Demographic data derived from 2020 ACS - US Census | | | |

^{*} Demographic data derived from 2020 ACS - US Census



7

ADDITIONAL INFORMATION

SITE PLANS

HAWLEY ST PORTFOLIO 7 | ADDITIONAL INFORMATION

Site Plans



It turns out, you don't have any Site Plans Uploaded!

(be sure to add site plans in the <u>Property Edit Form</u> or "Publish on Website and Docs" in the <u>Plans Tab</u>)

