



# 211 E MONROE











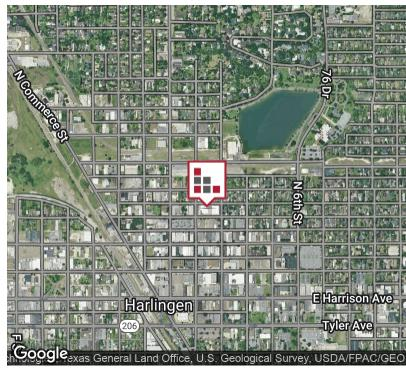
Indicative of the Revitalization of the Harlingen Downtown Area, this +/- 2,724 square foot office is available with Reception area, five (5) potential offices, two (2) restroom and two (2) large work area for cubicles or shared work space. This Newly Renovated Office has a State-of-the-Art interior finish out! Unit offers ceramic tile flooring, new paint, designer ceiling tiles in reception and office areas and



### FOR LEASE 211 E MONROE

## **EXECUTIVE SUMMARY**





#### **OFFERING SUMMARY**

Lease Rate:	\$12.00 SF/yr
	\$3.25 NNN
Monthly Rent:	\$3,461.85
Building Size:	2,724 SF
Available SF:	2,724 SF
Lot Size:	7,000 SF
Number of Units:	1
Zoning:	Commercial

#### PROPERTY OVERVIEW

Indicative of the Revitalization of the Harlingen Downtown Area, this +/- 2,724 square foot office is available with Reception area, five (5) potential offices, two (2) restroom and two (2) large work area for cubicles or shared work space. This Newly Renovated Office has a State-of-the-Art interior finish out! Unit offers ceramic tile flooring, new paint, designer ceiling tiles in reception and office areas and move-in ready for your business!

#### PROPERTY HIGHLIGHTS

- Redeveloped Office Space
- State-of-the-Art Interior Improvements
- Move-In Ready





#### **CINDY HOPKINS REAL ESTATE**

# FOR LEASE 211 E MONROE


## **ADDITIONAL PHOTOS**















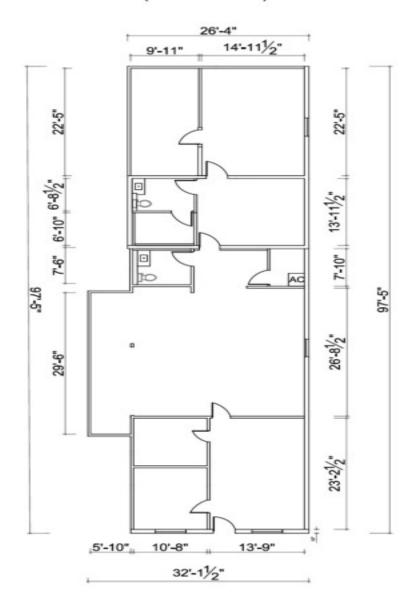
### **CINDY HOPKINS REAL ESTATE**



## **FLOOR PLAN**

### 211 E. MONROE AVE. HARLINGEN TX. 78550

(2723.88 SQFT)

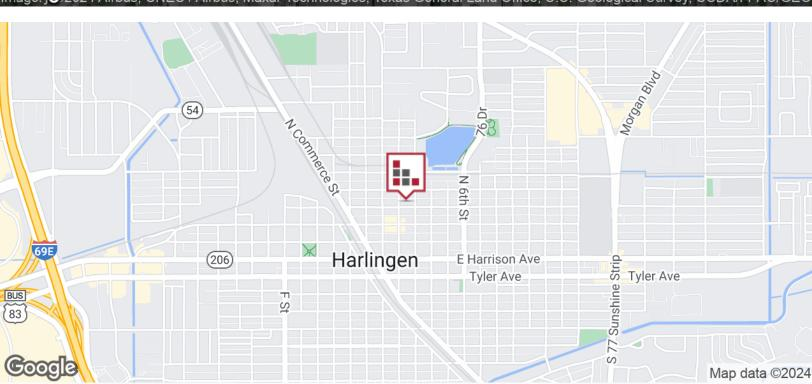




# FOR LEASE 211 E MONROE

## **LOCATION MAP**







### **CINDY HOPKINS REAL ESTATE**





### **DEMOGRAPHICS MAP**



POPULATION	3 MILES	5 MILES	10 MILES
Total population	60,318	88,016	152,257
Median age	30.7	32.9	33.4
Median age (Male)	30.2	32.3	32.9
Median age (Female)	33.0	35.0	35.4
HOUSEHOLDS & INCOME	3 MILES	5 MILES	10 MILES
Total households	22,995	33,679	56,387
# of persons per HH	2.6	2.6	2.7
Average HH income	\$46,799	\$49,805	\$48,428
Average house value	\$93,257	\$98,582	\$93,561
ETHNICITY (%)	3 MILES	5 MILES	10 MILES
Hispanic	84.3%	83.4%	86.4%
RACE (%)			
White	85.1%	84.6%	84.5%
Black	1.6%	1.3%	0.8%
Asian	1.0%	0.9%	0.8%
Hawaiian	0.1%	0.1%	0.1%
American Indian	0.3%	0.3%	0.2%
Other	5.7%	5.4%	5.0%

 $<sup>^{\</sup>star}$  Demographic data derived from 2020 ACS - US Census



#### **CINDY HOPKINS REAL ESTATE**