

231 N. MAIN ST., NILES, OH 44446

PROPERTY SUMMARY



LOCATION DESCRIPTION

Legacy Commercial Property has commercial real estate available at 231 N MAIN ST in Niles, OH. This well-managed retail or office space has vet good visibility on the NE corner of N Main St & Robbins Ave with up to 2000 SF. The building is in a well-established area with great on-site parking, over 40 spaces. The 9,400 SF building is located near the heart of the Niles business district and is ready for its next generation of retail. This property is a well-known retail staple of the Niles community for years and offers landmark recognition & engaging signage. Give our Trumbull County commercial leasing agents a call at 847-904-9200 to learn more about about leasing options. This is the perfect opportunity to grow your business' footprint on the NE corner of N Main St & Robbins Ave.

PROPERTY HIGHLIGHTS

OFFERING SUMMARY

Lease Rate:			Negotiable
Available SF:			1,868 SF
Building Size:			11,632 SF
DEMOGRAPHICS	1 MILE	3 MILES	5 MILES
Total Households	3,243	16,256	37,998
Total Population	6,666	32,983	77,291
Average HH Income	\$44,982	\$52,046	\$51,618

231 N. MAIN ST., NILES, OH 44446

ADDITIONAL PHOTOS



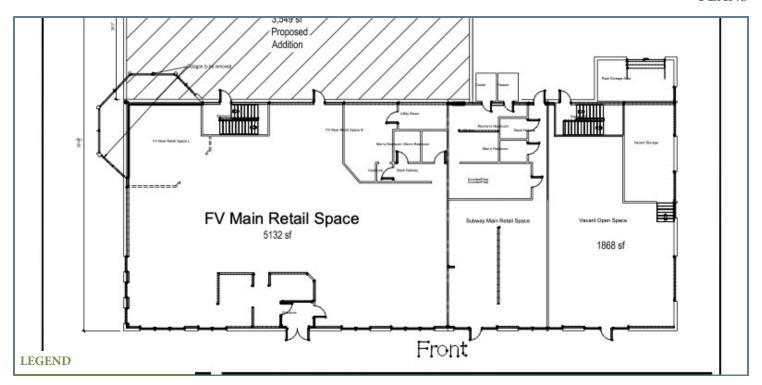






231 N. MAIN ST., NILES, OH 44446

PLANS

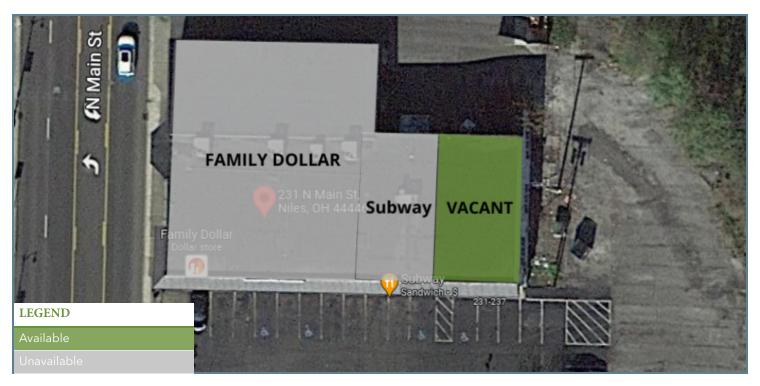


LEASE INFORMATION

Lease Type:			NNN	Lease Term:		Negotiable
Total Space:			1,868 SF	Lease Rate:		Negotiable
AVAILABLE S	SPACES					
SUITE	TENANT	SIZE	TYPE	RATE	DESCRIPTION	

231 N. MAIN ST., NILES, OH 44446

PLANS



LEASE INFORMATION

Lease Type:	NNN Lease Term:	Negotiable
Total Space: 1,8	68 SF Lease Rate:	Negotiable

AVAILABLE SPACES

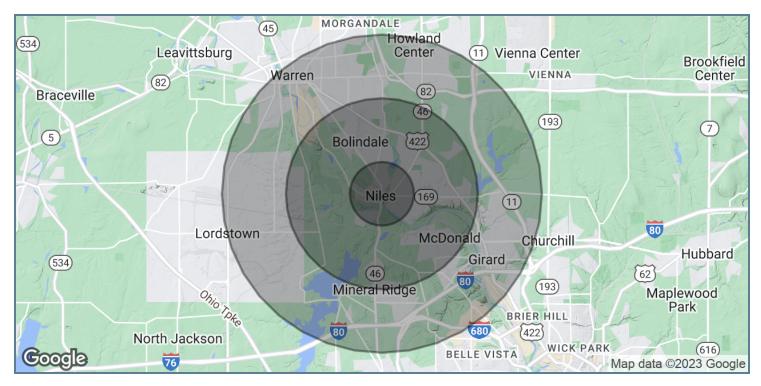
SUIL ILIAM SIZE III KAIL DESCRIII	SUITE	TENANT	SIZE	TYPE	RATE	DESCRIPTION
-----------------------------------	-------	--------	------	------	------	-------------

231 N. MAIN ST., NILES, OH 44446

RETAILER MAP

231 N. MAIN ST., NILES, OH 44446

DEMOGRAPHICS MAP & REPORT



POPULATION	1 MILE	3 MILES	5 MILES
Total Population	6,666	32,983	77,291
Average Age	41.7	44.8	43.1
Average Age (Male)	39.5	42.3	41.6
Average Age (Female)	41.1	46.2	44.1
HOUSEHOLDS & INCOME	1 MILE	3 MILES	5 MILES
Total Households	3,243	16,256	37,998
# of Persons per HH	2.1	2.0	2.0
Average HH Income	\$44,982	\$52,046	\$51,618
Average House Value	\$75,030	\$101,803	\$98,635

^{*} Demographic data derived from 2020 ACS - US Census





RETAIL DE NOVO EXPANSION

We help retailers find locations that work for them to enable their growth strategy. We site select, purchase and develop quickly so our partner can focus on their operations. We have the ability to acquire and develop hard to find, "off-market" commercial real estate. With boots on the ground in over 20 states, our team is prepared to move quickly – we find sites fast, we build fast and we turnover fast. We've found and developed over 800 high-quality retail locations since 1948.

CASE STUDIES



Towards the end of the Family Video era, Dollar General approached us with interest in a few select locations to lease. Dollar General coveted our properties' location, parking lots and track record of retail success. Five years after the first deal was signed, Dollar General now occupies 150+ locations with over 1 Million SF leased.



Our strength in site selection and development led us to a deal with veterinary group, Heartland Veterinary Parners. Legacy serves as their strategic real estate partner to support their clinic expansion strategy. The deal was completed in 2022 and Heartland is currently operating in 20+ Legacy properties across the country.

