

±15,200 SF OFFICE WAREHOUSE SPACE AVAILABLE

11765 DARRYL DRIVE BATON ROUGE, LA 70815



LEASE RATE: \$7.00 SF/YR ±2,000 - 9,200 SF | GROSS LEASE TYPE

- > 2 Suites currently available 1 suite has ±1,984 SF office space
- > ±15' Roll-up doors
- > ±27' Eave height, and ±30' clear height
- > Landlord open to buildout for qualified tenants

CONTACT:

JACOB LOVELAND COLE BREWTON 225.460.0877 936.585.3132

800.895.9329 | https://elifinrealty.com | May 2024 640 Main St, Suite A, Baton Rouge, LA 70801 Broker of Record, Mathev Laborde; Licensed by the Louisiana, Mississippi, and Ohio Real Estate Commissions. This information has been secured from sources we believe to be reliable, but we make no representations or warranties, expressed or implied, as to the accuracy of the information. References to square footage or age are approximate. Interested parties must verify the information and bears all risk for any inaccuracies.

🛤 ELIFIN

OFFERING SUMMARY



PROPERTY SUMMARY

- There are currently 2 suites available for lease at 11765 Darryl Dr, a ±51,200 SF warehouse located just off of S Choctaw Dr. The suites can be leased separately or together.
- Some of the suites are currently leased month-to-month. *Please do not disturb tenants call Jacob Loveland for touring information.*
- The warehouses are equipped with ±15' roll-up doors, ±27' eave height, and a ±30' clear height.
- Landlord open to buildout for qualified tenants. Suite 1 is the only suite currently built out – contact agent for the Suite 1 floor plan.
- This property is highly accessible there are two separate access points on Elbert Dr and Darryl Dr. There are also two outlets to S Choctaw Dr and one outlet to N Sherwood Forest Dr.
- > Located ±1 minute from S Choctaw Dr at N Sherwood Forest Dr.



LEASE SPACES



SUITE 1 – ±7,200 SF SUITE 2 – ±2,000 SF

LEASE INFORMATION

Lease Type:	Gross	Lease Term:	Negotiable
Total Space:	±2,000 - 9,200 SF	Lease Rate:	\$7.00 SF/yr

AVAILABLE SPACES

SUITE	TENANT	SIZE (SF)	LEASE TYPE	LEASE RATE	DESCRIPTION	
Suite 1	Available	7,200 SF	Gross	\$7.00 SF/yr	\$4,200 / month	
Suite 2	Available	2,000 SF	Gross	\$7.00 SF/yr	\$1,167 / month	

INTERIOR PHOTOS

state and the second se





CONTACT: JACOB LOVELAND COLE BREWTON 225.460.0877 936.585.3132 800.895.9329 | https://elifinrealty.com | May 2024 640 Main St, Suite A, Baton Rouge, LA 70801 and Ohio Real Estate Commissions. This information has been secured from sources we believe to be reliable, but we make no representations or warranties, expressed or implied, as to the accuracy of the information. References to square footage or age are approximate. Interested parties must verify the information and bears all risk for any inaccuracies.



SELIFIN

EXTERIOR PHOTOS





CONTACT: JACOB LOVELAND COLE BREWTON 225.460.0877 936.585.3132

800.895.9329 | https://elifinrealty.com | May 2024 640 Main St, Suite A, Baton Rouge, LA 70801 and Ohio Real Estate Commissions. This information has been secured from sources we believe to be reliable, but we make no representations or warranties, expressed or implied, as to the accuracy of the information. References to square footage or age are approximate. Interested parties must verify the information and bears all risk for any inaccuracies.



AERIAL PHOTOS





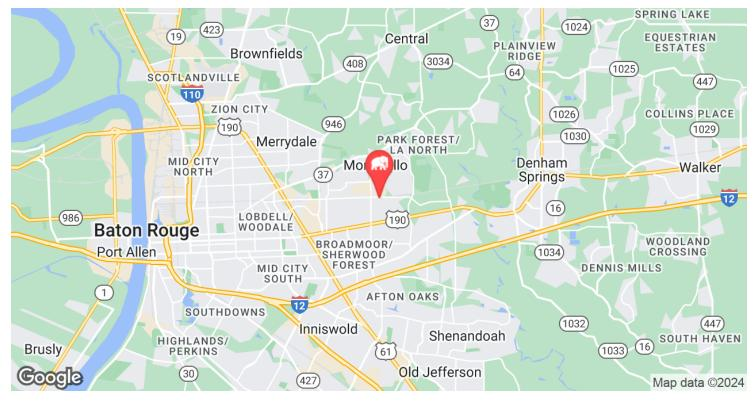
CONTACT:

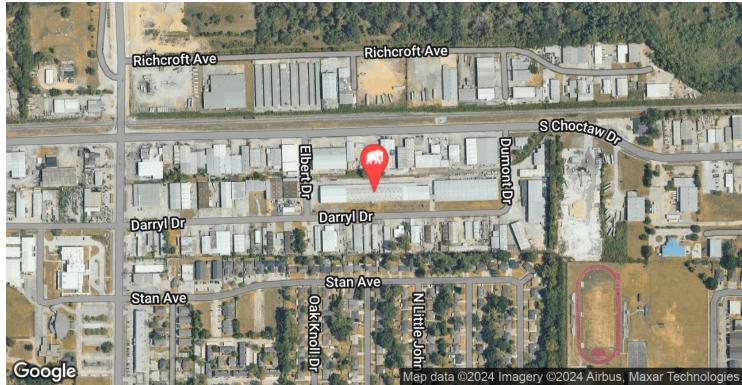
JACOB LOVELAND COLE BREWTON 225.460.0877 936.585.3132

 $\begin{array}{c} 800.895.9329 \ | \mbox{https://elifinrealty.com | May 2024} \\ 640 \ Main St, Suite A, Baton Rouge, LA 70801 \\ \mbox{Broker of Record, Mathew Laborde; Licensed by the Louislana, Mississippi, and Ohio Real Estate Commissions. This information has been secured from sources we believe to be reliable, but we make on representations or warranties, expressed or implied, as to the accuracy of the information. References to square footage or age are approximate. Interested parties must verify the information and bears all risk for any inaccuracies. \\ \end{array}$



LOCATION MAP





CONTACT:

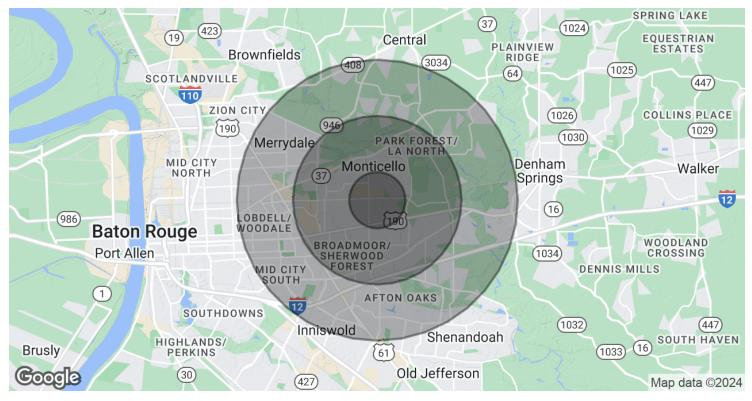
JACOB LOVELAND 225.460.0877

COLE BREWTON 936.585.3132

800.895.9329 | https://elifinrealty.com | May 2024 640 Main St, Suite A, Baton Rouge, LA 70801 Broker of Record, Mathev Laborde; Licensed by the Louisiana, Mississippi, and Ohio Real Estate Commissions. This information has been secured from sources we believe to be reliable, but we make no representations or warranties, expressed or implied, as to the accuracy of the information. References to square footage or age are approximate. Interested parties must verify the information and bears all risk for any inaccuracies.



DEMOGRAPHICS MAP & REPORT



POPULATION	1 MILE	3 MILES	5 MILES
Total Population	9,210	61,341	145,708
Average Age	29.0	36.4	36.0
Average Age (Male)	24.2	33.0	34.1
Average Age (Female)	33.1	39.3	38.1
HOUSEHOLDS & INCOME	1 MILE	3 MILES	5 MILES
Total Households	2 711		
Total Trousenoids	3,711	24,964	64,179
# of Persons per HH	2.5	24,964	64,179
	,		
# of Persons per HH	2.5	2.5	2.3

 CONTACT:

 JACOB LOVELAND
 COLE BREWTON

 225.460.0877
 936.585.3132

800.895.9329 | https://elifinrealty.com | May 2024 640 Main St. Suite A, Baton Rouge, LA 70801 Broker of Record, Mathew L Aborde; Licensed by the Louisiana, Mississippi, and Ohio Real Estate Commissions. This information has been secured from sources we believe to be reliable, but we make no representations or warranties, expressed or implied, as to the accuracy of the information. References to square footage or age are approximate. Interested parties must verify the information and bears all risk for any inaccuracies.