AN OWNER/USER OR INDUSTRIAL INVESTMENT OPPORTUNITY



900 N PENNSYLVANIA

OKLAHOMA CITY, OK 73107



OFFERING SUMMARY

Sale Price: \$2,250,000

Price / SF: \$75.00

Building Size SF: 30,000

Lot Size: 1.50 Acres

Year Built: 1972

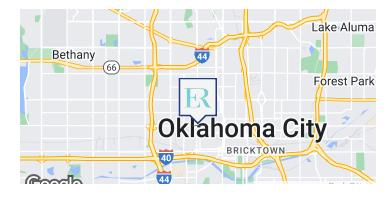
Zoning: I-2

Traffic Count: 9,194 (ACOG

'22)

LOCATION OVERVIEW

This Industrial Building is located just South of NW 10th along the East side of N Pennsylvania in Oklahoma City, OK.



PROPERTY HIGHLIGHTS

- Clear Height 14'
- Fully Sprinkled
- 4 Dock High Loading Doors
- Pylon Signage
- Showroom, Office, Warehouse, 2 Restrooms
- Building currently occupied with a lease expiration of 12/31/25
- DO NOT DISTURB TENANT

DAVID LIDE

Equity Commercial Realty Advisors, LLC dlide@equityrealty.net

(405) 361-2100 cell (405) 364-5300 office


AN OWNER/USER OR INDUSTRIAL INVESTMENT OPPORTUNITY



900 N PENNSYLVANIA

OKLAHOMA CITY, OK 73107











DAVID LIDE

Equity Commercial Realty Advisors, LLC dlide@equityrealty.net

(405) 361-2100 cell (405) 364-5300 office

AN OWNER/USER OR INDUSTRIAL INVESTMENT OPPORTUNITY



900 N PENNSYLVANIA

OKLAHOMA CITY, OK 73107



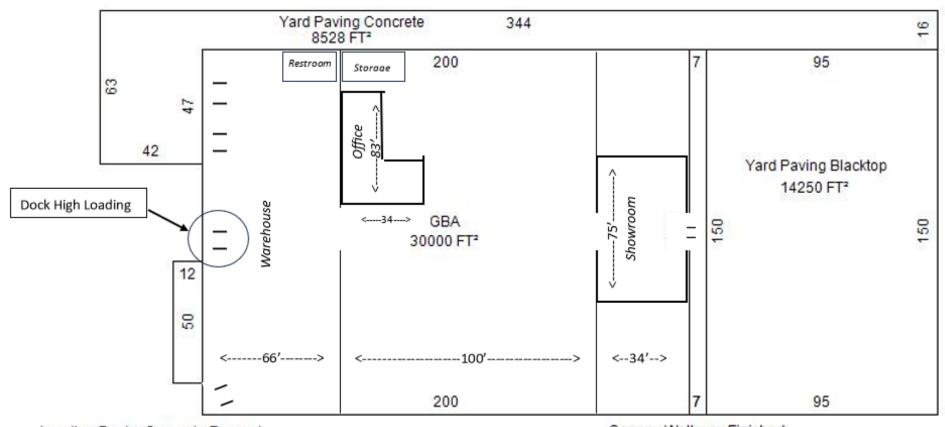
DAVID LIDE

Equity Commercial Realty Advisors, LLC dlide@equityrealty.net

(405) 361-2100 cell (405) 364-5300 office

900 N PENNSYLVANIA

OKLAHOMA CITY, OK 73107



Loading Dock - Concrete Framed 600 FT² Canopy Walkway Finished 1050 FT²

Not to Scale – For visual purposes only

DAVID LIDE