FOR LEASE

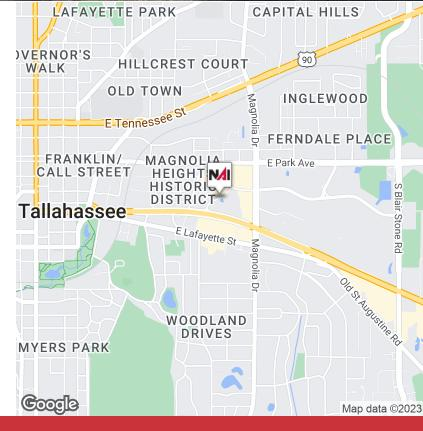




Office | 3,500 SF

- Former Patient's First
- 9 Exam Rooms
- Nurses Station
- Lab Area
- 3 Doctor Offices
- AADT Apalachee Pkwy: 31,235
- Great location near retail and downtown!

Lease Rate: \$15.00 SF/Yr NNN





talcor.com

FOR LEASE

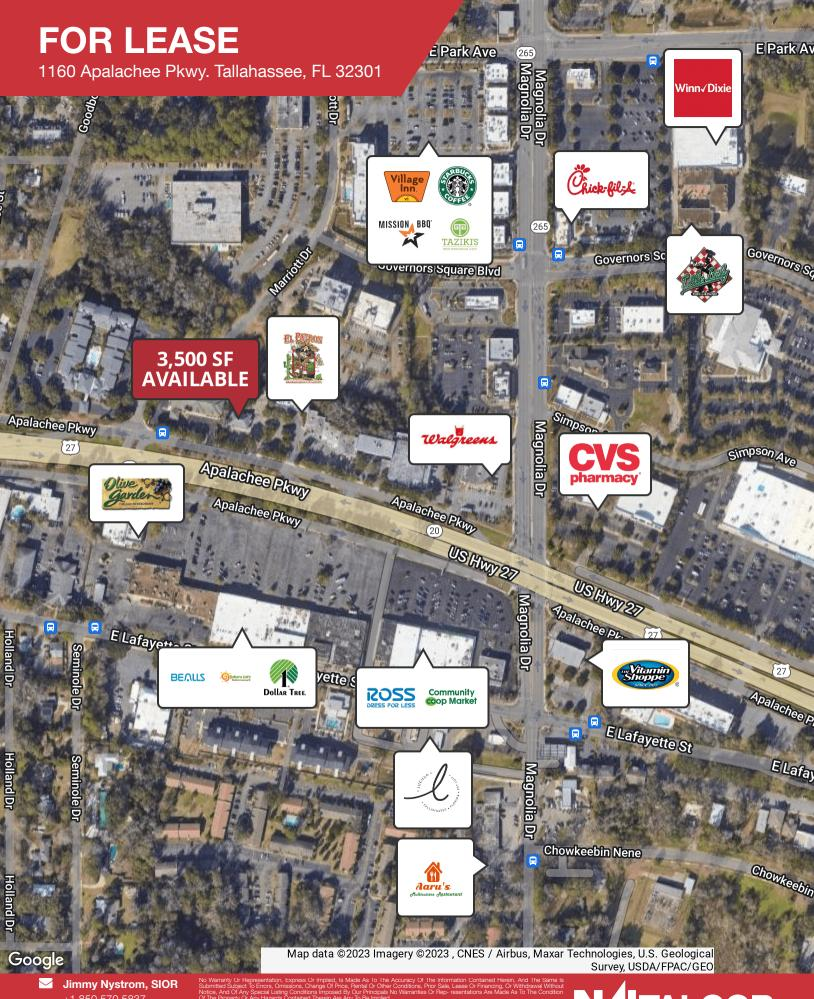
1160 Apalachee Pkwy. Tallahassee, FL 32301

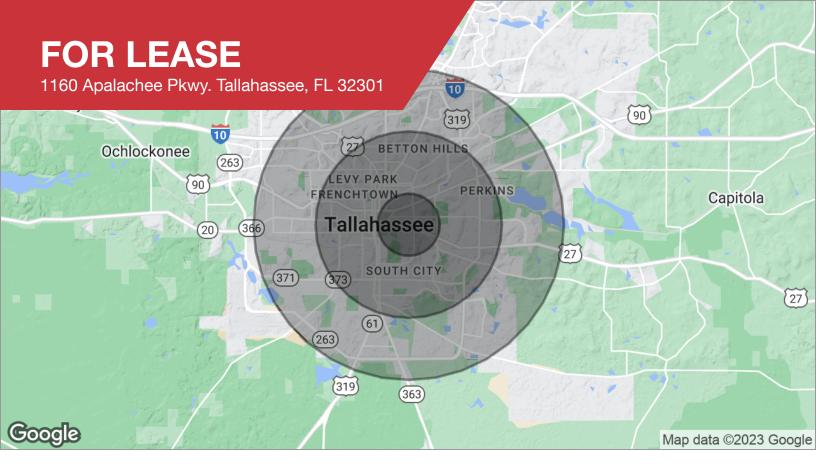












DEMOGRAPHICS

POPULATION	1 MILE	3 MILES	5 MILES
Total population	5,410	78,737	161,339
Median age	36.5	29.7	29.7
Median age (male)	34.6	28.8	28.9
Median age (Female)	38.8	30.5	30.3
HOUSEHOLDS & INCOME	1 MILE	3 MILES	5 MILES
Total households	3,094	33,124	68,254
# of persons per HH	1.7	2.4	2.4
Average HH income	\$52,798	\$47,407	\$47,599
Average house value	\$255,555	\$219,733	\$212,155

^{*} Demographic data derived from 2020 ACS - US Census

