OFFICE BUILDING FOR LEASE

430 S STATE ST



430 S STATE ST JACKSON, MS 39201



JEFF SPEED, CCIM 601.624.8380 jeff@speedcres.com

SPEED COMMERCIAL REAL ESTATE

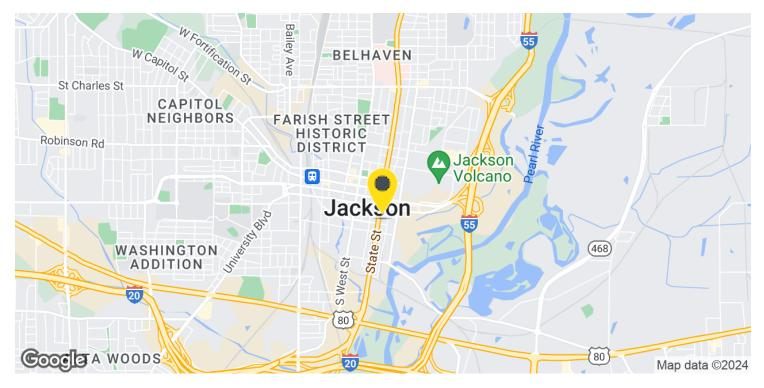
601.987.0202 | 805 South Wheatley | Ridgeland, MS 39157 | speedcres.com

This information has been obtained from sources believed reliable, but has not been verified for accuracy or completeness. You should conduct a careful, independent investigation of the property and verify all information. Any reliance on this information is solely at your own risk. All of other marks displayed on this document are the property of their respective



430 S STATE ST

OFFICE BUILDING FOR LEASE



LOCATION DESCRIPTION

Located on the corner of State and Court Streets on the Southern boundary of the Business Improvement District, this property consists of 21,700 sf sitting on 50,208 sf of land. This lot is situated on a major thoroughfare of downtown Jackson, one of the few two-way streets within the Business Improvement District. This area features a high-volume traffic in excess of 5200 cars per day.

This property sits immediately adjacent to the historic Old Capital Building on the Pearl River Bluffs and is adjacent to the Pearl Street exit from I-55 which is the primary entrance into downtown Jackson restaurants, museums and attractions. The United States Court House and more are less than five minutes away from this location.


OFFERING SUMMARY

| Lease Rate: | | \$5,000.00 per month (MG) | |
|----------------|-------------------|---------------------------|--|
| Number of | Units: | 2 | |
| Available SF: | | 3,897 SF | |
| Lot Size: | | 1.153 Acres | |
| Building Size: | | 23,410 SF | |
| SPACES | LEASE RATE | SPACE SIZE | |
| 100 | \$5,000 per month | 3,897 SF | |



SPEED COMMERCIAL REALESTATE

OFFICE BUILDING FOR LEASE










SPEED COMMERCIAL REALESTATE

OFFICE BUILDING FOR LEASE



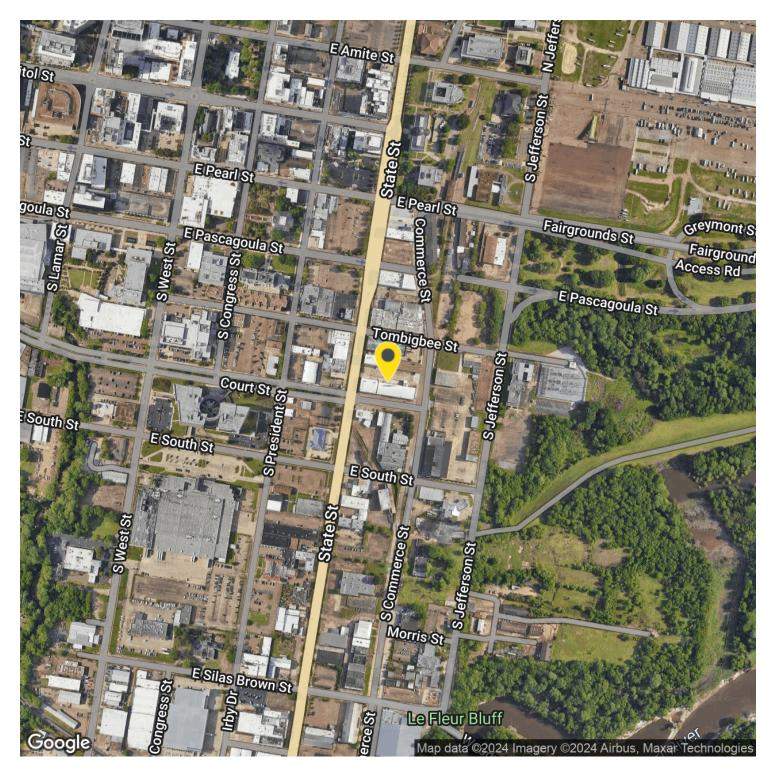






SPEED COMMERCIAL REALESTATE

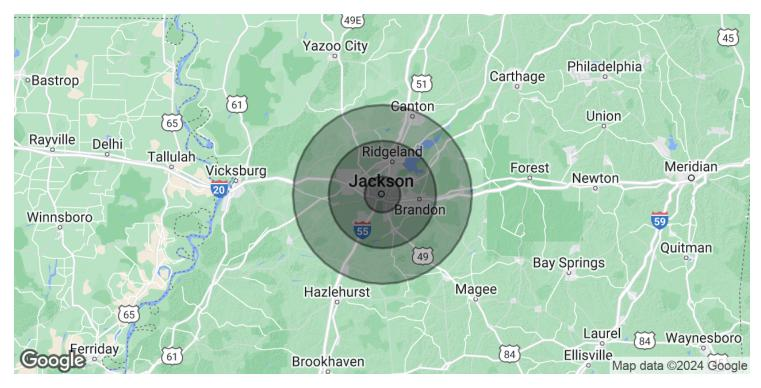
OFFICE BUILDING FOR LEASE



430 S STATE ST

SPEED COMMERCIAL REALESTATE

OFFICE BUILDING FOR LEASE



| POPULATION | 5 MILES | 15 MILES | 25 MILES |
|----------------------|----------|-----------|-----------|
| Total Population | 111,963 | 398,054 | 488,878 |
| Average Age | 34.1 | 37.2 | 37.6 |
| Average Age (Male) | 33.9 | 36.0 | 36.4 |
| Average Age (Female) | 35.4 | 38.9 | 39.0 |
| HOUSEHOLDS & INCOME | 5 MILES | 15 MILES | 25 MILES |
| Total Households | 52,207 | 167,675 | 205,311 |
| # of Persons per HH | 2.1 | 2.4 | 2.4 |
| Average HH Income | \$43,194 | \$68,929 | \$70,186 |
| Average House Value | \$92,554 | \$157,794 | \$161,415 |
| | | | |

2020 American Community Survey (ACS)



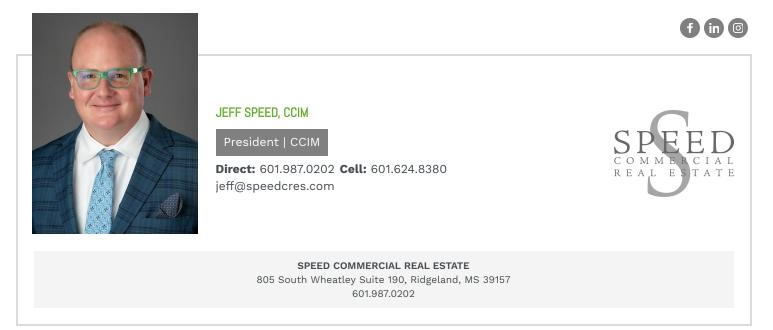


OFFICE BUILDING FOR LEASE





OFFICE BUILDING FOR LEASE



.....

JEFF SPEED, CCIM

jeff@speedcres.com

601.624.8380