

INDUSTRIAL BUILDING AVAILABLE FOR LEASE

7055 Central Highway, Pennsauken, NJ

PROPERTY/BUILDING HIGHLIGHTS

Recent rennovations include a new white-boxed interior, upgraded LED lighting, roof replacement, new paving and new office build-out.

LAND SIZE: 2.17 Acres

- SIZE: 20,721 SF
- UTILITIES: Electric: PSE&G Gas: PSE&G Water/Sewer: Pennsauken Township
- PARKING: Twenty-Nine (29) marked surface spaces
- YEAR BUILT: 1965
- **YEAR RENOVATED:** 2022
- TRANSPORTATION: Served by NJ Transit Bus Routes 409 & 414 and the Cherry Hill station of the Atlantic City Rail Line

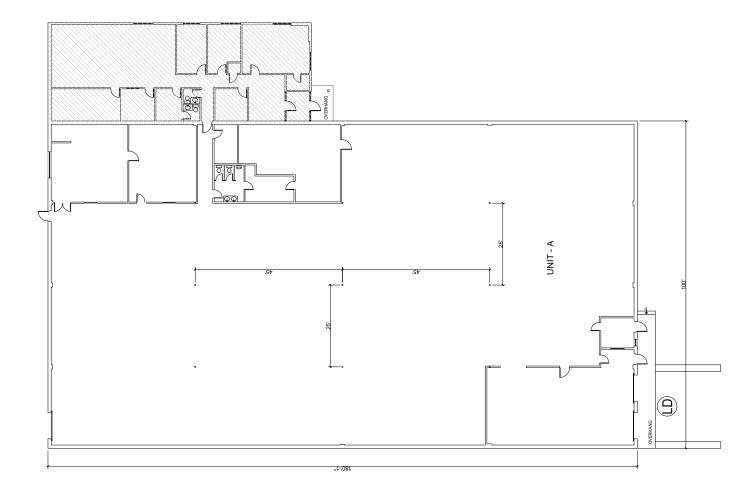
- **OFFICE:** 2,453 SF
- CEILING HEIGHT: 13' clear
- COLUMN SPACING: 24'x44'
- LOADING: Tailgates: Two (2)
 Drive-In: One (1) 8'x 8'
- SPRINKLER SYSTEM:
 100% Wet Sprinkler System
- HVAC: Air Conditioning (Office): 2 Units (Rheem Split System) Heat: 3 Boilers (245 MBH) York Air-Handling Unit
- CONSTRUCTION: Warehouse: Built-Up Office: Single-Ply EPDM Foundation: Reinforced concrete slab-on-grade Structure: Concrete block over steel frame








FLOOR PLAN





INTERIOR PHOTOS





LOCATION

This property is located in Pennsauken Township and is situated minutes from Route 90, which offers access to Routes 130 & 73, as well Northeast Philadelphia via the Betsy Ross Bridge.

DISTANCE TO KEY LOCATIONS

Bridge

3.9 miles

South St



95

∠ிπղ∖

Tacony-Palmyra

Bridge

Riverton

130

Cinnaminson

(41)

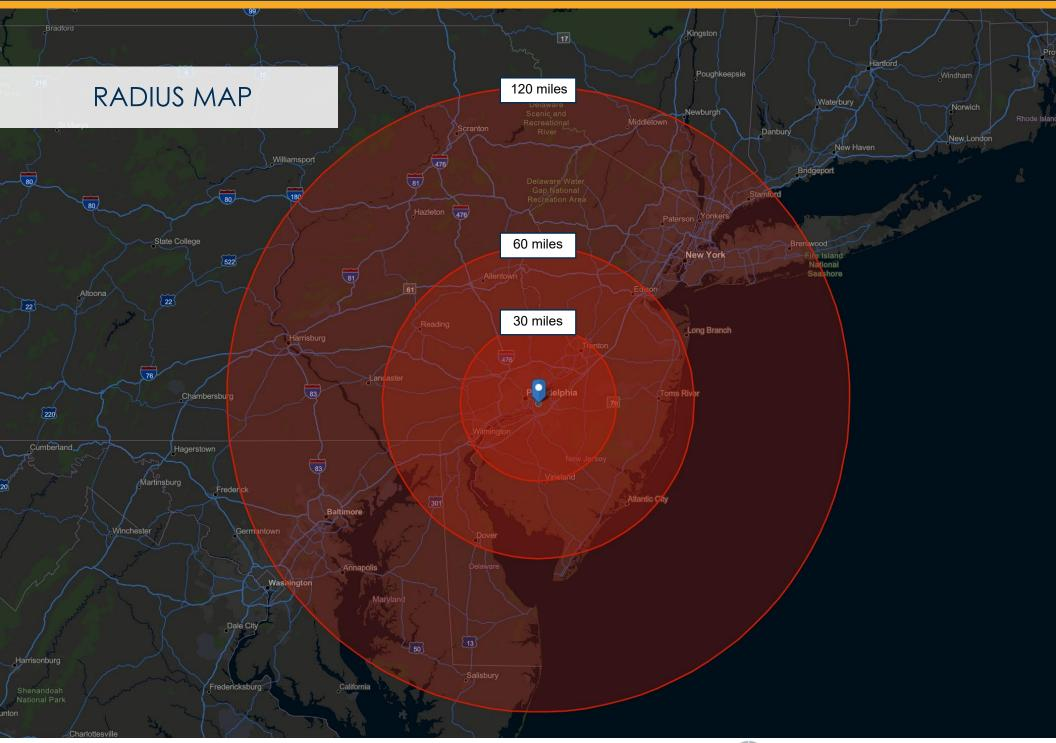
41

Palmyra

7055 CENTRAL HIGHWAY



7055 Central Highway, Pennsauken, NJ





BINSWANGER Established 1931

CONTACT



Mike Torsiello, SIOR Senior Vice President 215.448.6210 mtorsiello@binswanger.com



Three Logan Square 1717 Arch Street, Suite 5100 Philadelphia, PA, 19103 Phone: 215.448.6000 binswanger.com

The information contained herein is from sources deemed reliable, but no warranty or representation is made as to the accuracy thereof and no liability may be imposed.

