

## OFFERING SUMMARY

Sale Price:	\$1,400,000
Building Size:	13,312 SF
Lot Size:	65,886 SF
Number of Units:	1
Price / SF:	\$105.17
Year Built:	1965
Zoning:	MXG

## **PROPERTY OVERVIEW**

This property is open for sale or lease, with the current business expressing interest in leasing half of the building. Encompassing over 13,312 sqft, the property is easily divisible, accommodating multiple tenants. The warehouse areas, accessible through drive-in doors facing both North and South, provide versatile functionality. The front of the building offers office space and a spacious reception area. With 1.52 acres, ample parking, yard space, and outdoor storage are available. If your company is expanding, this property presents an excellent option worth considering.

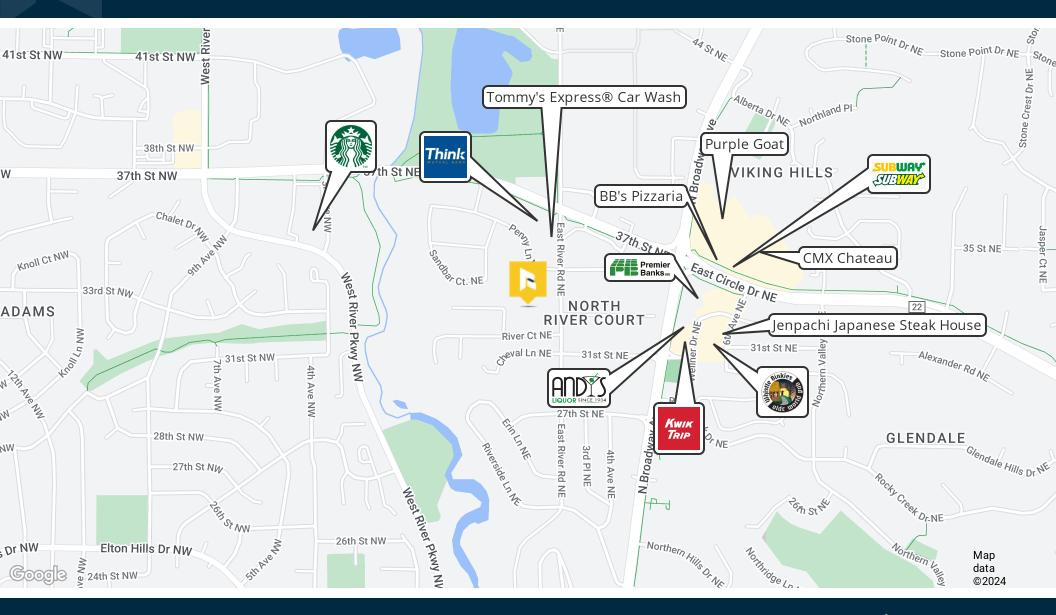
## **PROPERTY HIGHLIGHTS**

- 13,312 sqft building for sale or lease
- Adaptable for multiple tenants
- Leaseback option available
- Functional design with drive-in doors, office space, and reception area
- 1.52 acres for ample parking, yard space, and outdoor storage

## BUCKY BEEMAN DYLAN CARTY

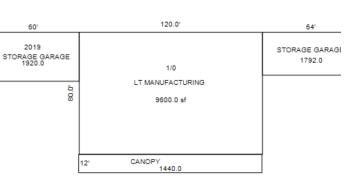
507.951.7130 bucky@rgi-group.com 507.272.8049 dylan@rgi-group.com





BUCKY BEEMANDYLAN CARTY507.951.7130507.272.8049bucky@rgi-group.comdylan@rgi-group.com















BUCKY BEEMANDYLAN CARTY507.951.7130507.272.8049bucky@rgi-group.comdylan@rgi-group.com

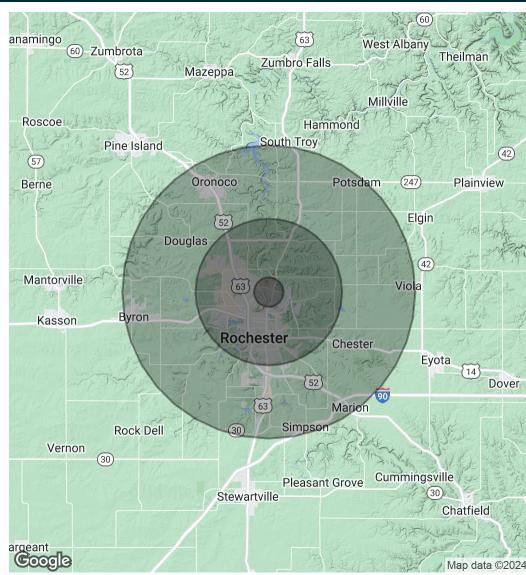


## 3201 E RIVER RD NE East River Road Warehouse Building

POPULATION	1 MILE	5 MILES	10 MILES
Total Population	7,517	105,321	137,204
Average Age	38.4	38.2	38.9
Average Age (Male)	35.8	36.8	37.8
Average Age (Female)	40.1	39.4	39.9

HOUSEHOLDS & INCOME	1 MILE	5 MILES	10 MILES
Total Households	3,400	46,472	58,967
# of Persons per HH	2.2	2.3	2.3
Average HH Income	\$91,478	\$91,943	\$101,480
Average House Value	\$229,033	\$222,374	\$245,238

2020 American Community Survey (ACS)



### DYLAN CARTY BUCKY BEEMAN 507.272.8049

507.951.7130 bucky@rgi-group.com dylan@rgi-group.com





## **BUCKY BEEMAN**

Realtor-Developer-Partner

**Direct:** 507.951.7130 **Cell:** 507.951.7130 bucky@rgi-group.com

MN #40149580



## DYLAN CARTY

Broker-Developer-Partner

**Direct:** 507.272.8049 **Cell:** 507.272.8049 dylan@rgi-group.com

MN #40525429

## BUCKY BEEMANDYLAN CARTY507.951.7130507.272.8049bucky@rgi-group.comdylan@rgi-group.com

