


Office Spaces

For Lease

1717 Pierce Street Sioux City, IA 51105







1,347 - 1,392 SF | \$10.00 - 11.00 SF/yr Office Space

Property Description

Office space located in midtown area of Sioux City. Conveniently located at the corner of 18th and Pierce Streets with available signage on the building and marquee, and parking near front door.

Location Description

Located at the intersection of 18th & Pierce Streets



1,347 - 1,392 SF | \$10.00 - 11.00 SF/yr Office Space

Location Information

Street Address	1717 Pierce Street
City, State, Zip	Sioux City, IA 51105
County	Woodbury
Building Information	
Building Size	4,186 SF
Building Class	В
Occupancy %	67.0%
Tenancy	Multiple
Year Built	1970
Office Buildout	Offices/Reception
Lease Spaces	
Suite 300 (1,392 SF)	\$10.00 SF/yr
Suite 100 (1,347 SF)	\$11.00 SF/yr

Property Information

Property Type	Office
Property Subtype	Office Building
Zoning	MU
Lot Size	0.33 Acres
APN#	894721355017
Lot Frontage	100 ft
Lot Depth	144 ft
Traffic Count	3340
Traffic Count Street	Pierce St
MLS#	821968 & 823613
Parking & Transportation	
Parking Ratio	3.58
Number of Parking Spaces	15



For Lease 1,347 - 1,392 SF | \$10.00 - 11.00 SF/yr Office Space



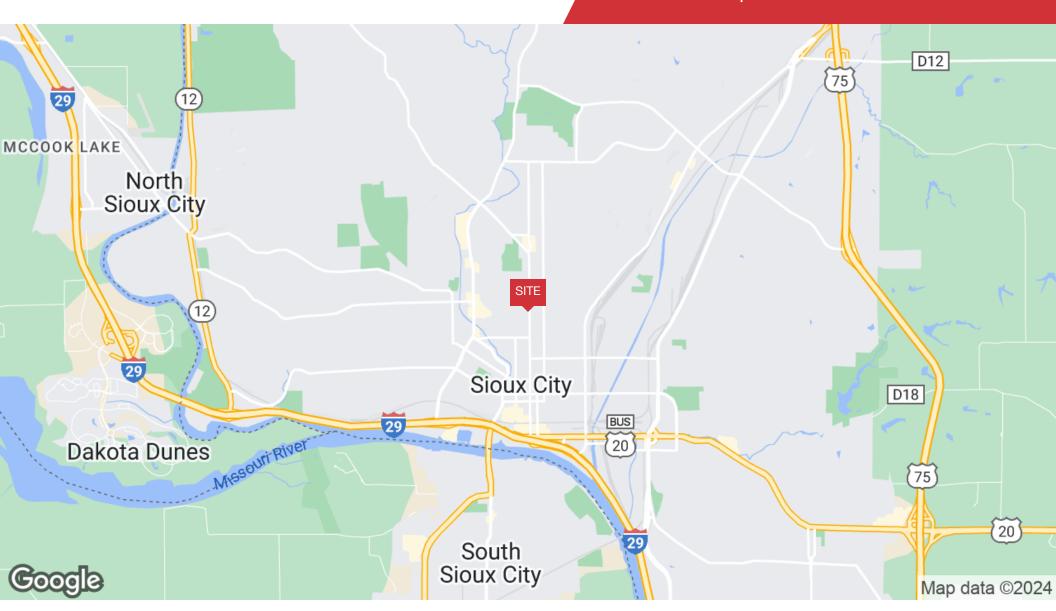
Available Spaces

Suite Size (SF)Lease TypeLease RateDescription

Ste. 100 1,347	SF Modified Gross	\$11.00 SF/yr	Office space located in midtown area of Sioux City. Currently formatted with a reception area, two private offices (with windows), bullpen, and kitchenette. Conveniently located at the corner of 18th & Pierce Streets with available signage on the building and marquee. Available June 1st, 2024.
Ste. 300 1,392	SF Modified Gross	\$10.00 SF/yr	Office suite measures 1,392 SF (including common area) and has four private offices, break room, reception area, open area for assistants or conference table. Conveniently located at the corner of 18th and Pierce Streets with available signage on the building and marquee, and parking near front door.

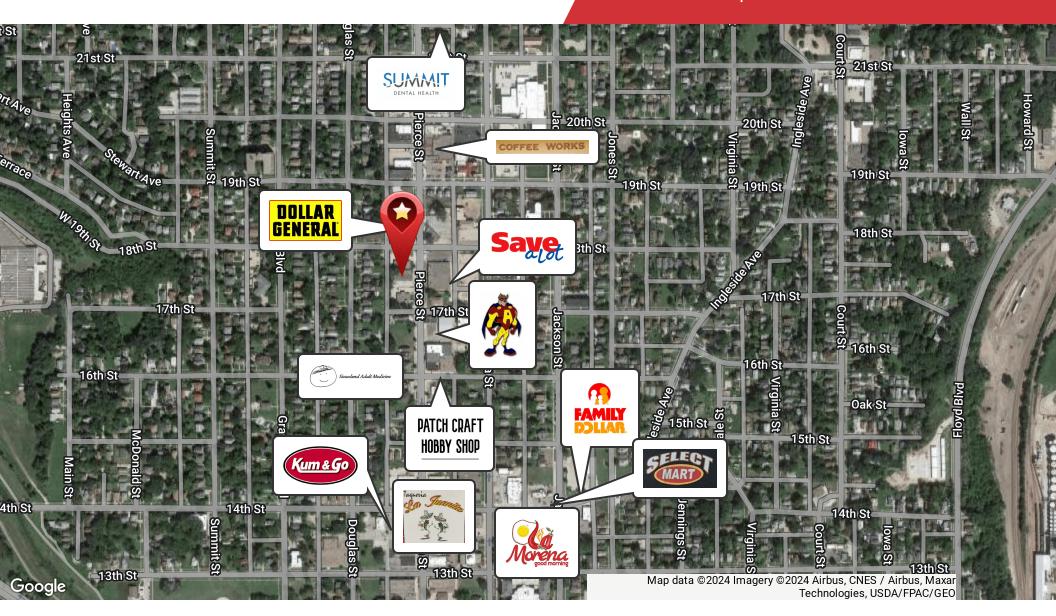


1,347 - 1,392 SF | \$10.00 - 11.00 SF/yr Office Space






1,347 - 1,392 SF | \$10.00 - 11.00 SF/yr Office Space





For Lease- Suite 100 1,347 SF | \$11.00 SF/yr Office Space















For Lease- Suite 300 1,392 SF | \$10.00 SF/yr Office Space



















For Lease 1,347 - 1,392 SF | \$10.00 - 11.00 SF/yr Office Space

Population Total Population	0.25 Miles	0.5 Miles 5,332	1 Mile
<u> </u>	,	<u> </u>	
Average Age	29.9	31.1	30.8
Average Age (Male)	30.3	33.5	33.7
Average Age (Female)	33.3	32.5	30.2
Households & Income	0.25 Miles	0.5 Miles	1 Mile
Households & Income Total Households	0.25 Miles 727	0.5 Miles 2,179	1 Mile 6,378
Total Households	727	2,179	6,378
Total Households # of Persons per HH	727	2,179	6,378

2020 American Community Survey (ACS)

