FOR SALE/LEASE









425 S Campbell

Detroit, Michigan 48209

Property Highlights

- Fenced in Lot
- Growing Delray Market
- 2 Grade Level OHD
- Zoned M4
- Newer Roof

OFFERING SUMMARY

| Sale Price: | | Contact Listi | ng Agent(s) | |
|------------------|--------|---------------|-------------|--|
| Lot Size: | | 12,545 SF | | |
| Building Size: | | 12,000 SF | | |
| DEMOGRAPHICS | 1 MILE | 2 MILES | 3 MILES | |
| Total Households | 3,149 | 13,869 | 30,061 | |

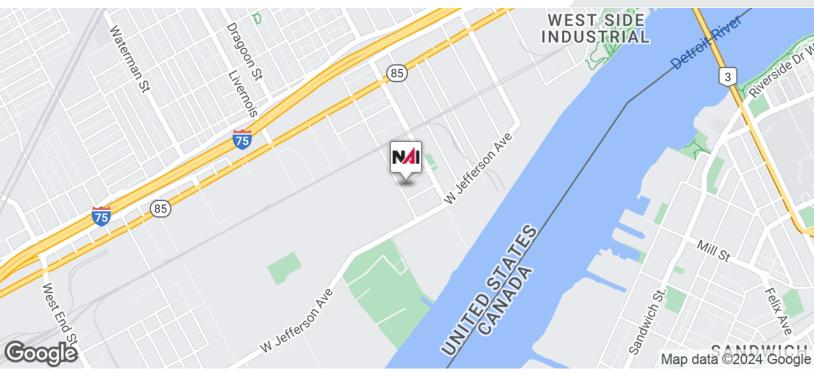
| | DEWOGNAPHICS | I WILE | Z WIILES | 3 WILES |
|--|-------------------|----------|----------|----------|
| | Total Households | 3,149 | 13,869 | 30,061 |
| | Total Population | 8,003 | 32,711 | 65,867 |
| | Average HH Income | \$35,280 | \$35,712 | \$39,669 |
| | | | | |

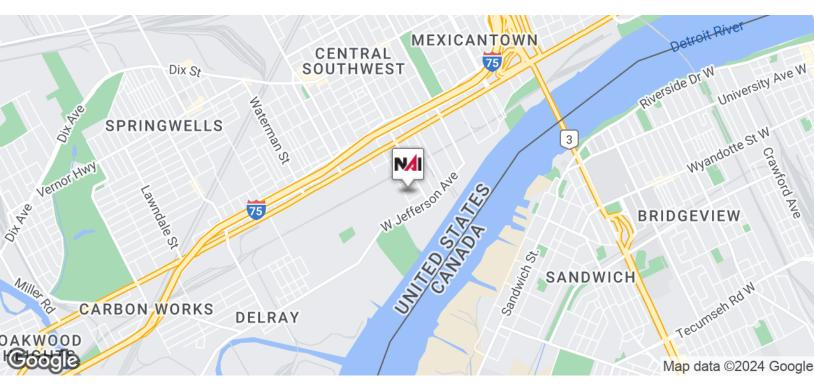
































































FOR SALE/LEASE









Pedestrian bridge locations map















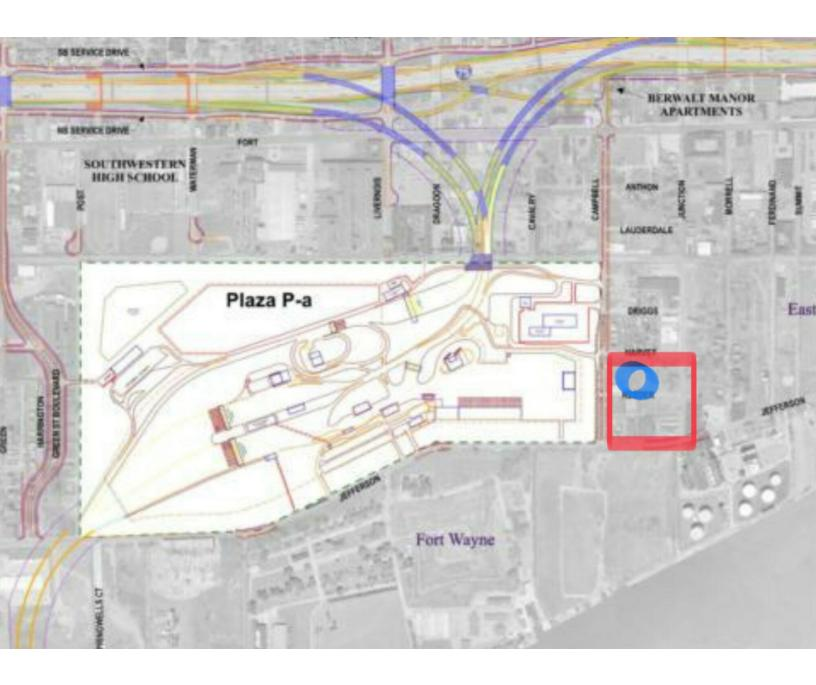




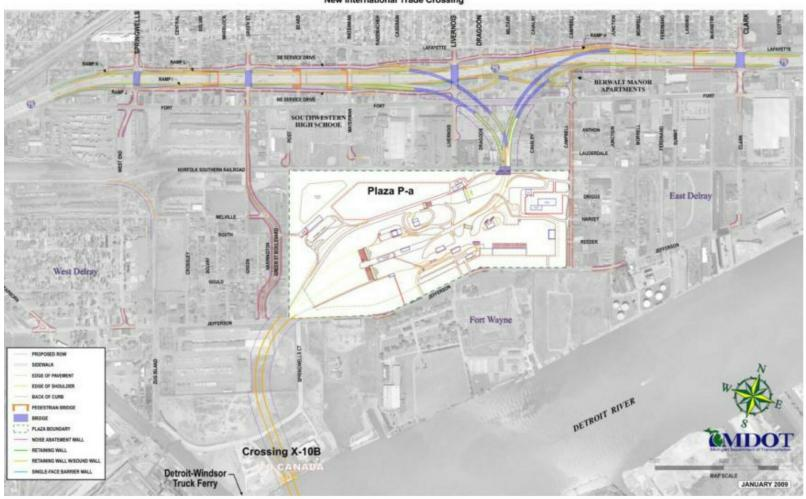








Figure 2 Selected Alternative New International Trade Crossing

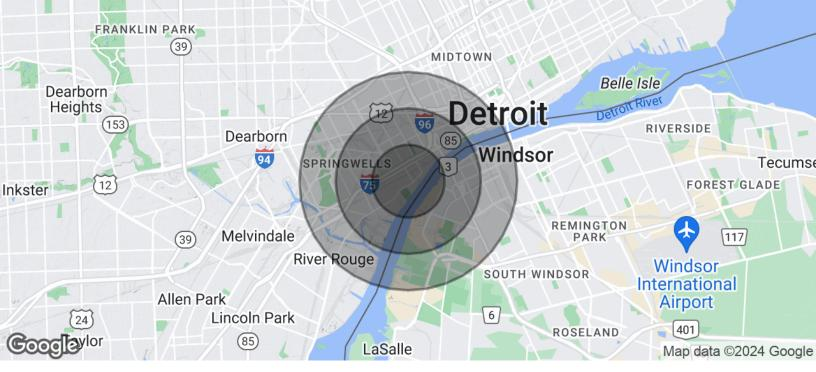


FOR SALE/LEASE









| POPULATION | 1 MILE | 2 MILES | 3 MILES |
|----------------------|----------|----------|----------|
| TOTOLATION | TWILE | Z WILLO | OWILLO |
| Total Population | 8,003 | 32,711 | 65,867 |
| Average Age | 28.2 | 29.9 | 31.0 |
| Average Age (Male) | 29.1 | 31.0 | 30.8 |
| Average Age (Female) | 27.3 | 29.1 | 31.1 |
| HOUSEHOLDS & INCOME | 1 MILE | 2 MILES | 3 MILES |
| Total Households | 3,149 | 13,869 | 30,061 |
| # of Persons per HH | 2.5 | 2.4 | 2.2 |
| Average HH Income | \$35,280 | \$35,712 | \$39,669 |
| Average House Value | \$72,041 | \$77,965 | \$86,382 |
| | | | |

2020 American Community Survey (ACS)

