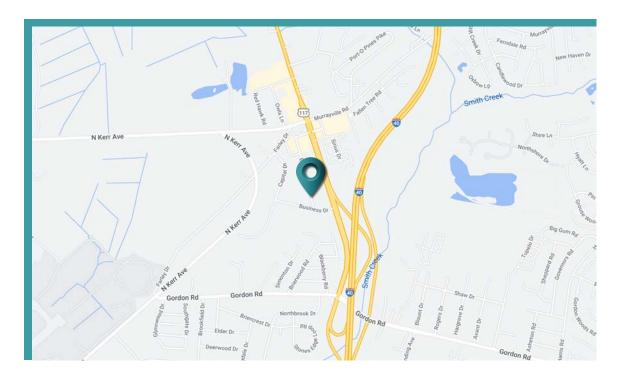


2710-C Exchange Drive Wilmington, North Carolina, 28405

FOR LEASE







Excellent \pm 1,569 SF flex unit available for lease in popular Murrayville Station, just off of North College Road and I-40. This unit contains two offices, a reception area, a conditioned work area and the remaining space is a \pm 600 SF warehouse. There is one restroom in this unit along with a 10'x10' overhead at-grade door.

This property is well-located in the high-growth area of Murrayville in Wilmington with visibility from North College Road and convenient access to I-40 and I-140. Please call listing brokers for more details.

Landlord Pays: Building TICAM and HVAC maintenance/repairs, water, sewer & trash.

Tenant Pays: Phone/Data, Electric, Janitorial, Liability Insurance.

2710 Exchange Drive Wilmington, NC 28405

BUSINESS PARK	Murrayville Station	
SUITE	С	
SPACE AVAILABLE	1,569 SF	
ACREAGE [*]	0.59 Acres	
LEASE RATE	\$2,223 Per Month	
LEASE TYPE	Modified Gross	
PRIMARY USE	Industrial	
GRADE LEVEL DOOR	10' x 10'	
DATE AVAILABLE	3-1-2024	

^{*}The land acreage and/or building square footage was obtained from the County's Geographical Information System or other electronic resources. For exact square footage and/or acreage, we recommend that prior to purchase, a prospective Buyer/Tenant obtain a boundary survey or have the building measured professionally.






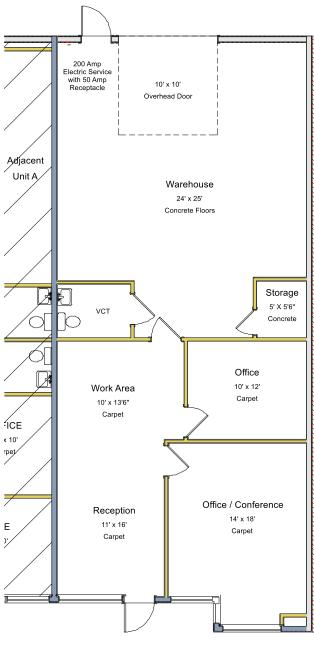










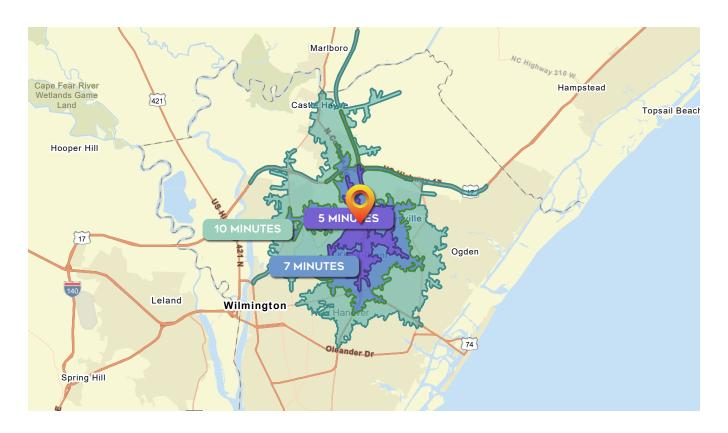


Front Entrance









DEMOGRAPHICS	5 MINUTES	7 MINUTES	10 MINUTES
Total Population	7.717	23,021	59,114
Average Age	40	38.1	36.2
Households	3,116	9,613	26,674
Average HH Size	2.47	2.38	2.18
Median HH Income	\$62,624	\$63,465	\$58,539
Average HH Income	\$84,478	\$84,754	\$82,968
Per Capita Income	\$34,396	\$35,334	\$37,312

Source: Esri forecasts for 2023 and 2028. U.S. Census Bureau 2020 decennial Census in 2020 geographies.



TYLER PEGG

910 512 3550 tyler.pegg@scpcommercial.com **CODY CRESS**

910 409 8421 cody.cress@scpcommercial.com

SUN COAST PARTNERS COMMERCIAL

1430 Commonwealth Drive, Suite 102 Wilmington, NC 28403 910 350 1200 | scpcommercial.com





