EXCLUSIVELY LISTED BY:

FOR SALE








530-536 & 548 NE 32nd St, Oakland Park, FL 33334

DESCRIPTION

Fantastic investment or owner-user opportunity in the heart of Oakland Park's Industrial district! This gem offers 5 bays, totaling 8,984 SF, set on 17,111 SF lot (0.39 AC) with B-3 zoning. Current leases are under market value, with all expiring by year-end. Elevate rental rates to market standards, unlocking a lucrative 6.75% CAP rate as per proforma projections. Don't miss your chance to capitalize on this prime small bay warehouse!







SUMMARY

Pricing Guidance \$1,950,000

Proforma Cap Rate 6.75%

Actual Cap Rate 6.20%

Lot Size 17,111 FT

Building Size 8,984

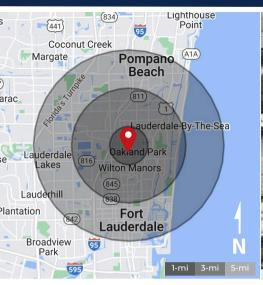
Units 5

Zoning B-3



530-536 & 548 NE 32nd St Oakland Park, FL 33334







LOCATION DESCRIPTION

The property is located in the heart of the Oakland Park Industrial District. This site is just one block north of E Oakland Park Blvd., five blocks from Dixie highway and less than two miles to I-95 and US-1.







\$89,631 Avg. Household Income



\$1.87 B Consumer Spending



142,860
Residential Population



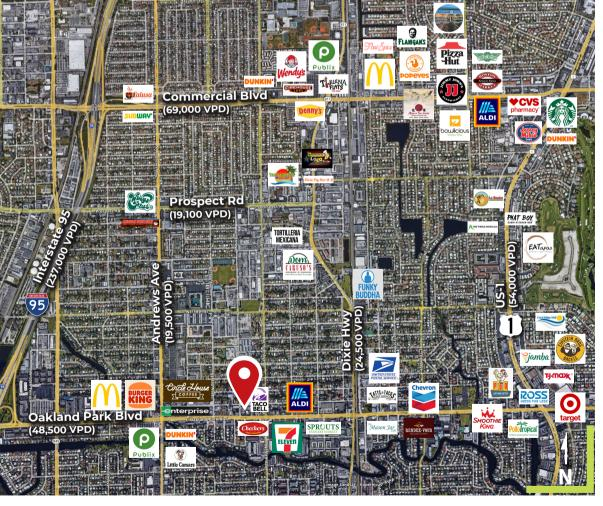
117,194 Daytime Workforce



1.5 miles, 5 min.



The surrounding area is vibrant, with notable landmarks like Oakland Park's Downtown Core and Central Business District. Over the next two years, 1,000 new residential units will be delivered within a onemile radius, promising a steadily increasing customer base.





(954) 372 -7280











Rent Roll & Expenses

ADDRESS	Approx. SF	Price per sq. ft.	Monthly Rent	Other	Yearly	Monthly/ Tax/Water	Term of Lease	Other
530 NE 32nd Street Oakland Park, FL 33334	1,600 sq. ft.	\$23.50	\$3,133.33	None	\$37,600.00	\$3,337.00	10.1.23- 4.30.24	Tenant pays taxes & electric
532 NE 32nd Street Oakland Park, FL 33334	1,600 sq. ft.	\$16.00	\$2,133.33	\$100 / water	\$26,799.96	\$2,382.66	1.1.2023- 12.31.2023	Tenant pays taxes, electric & \$100 water
534 NE 32nd Street Oakland Park, FL 33334	1,600 sq. ft.	\$15.00	\$2,000.00	\$100 / water	\$25,200.00	\$2,240.00	Month to month	Tenant pays taxes, electric & \$100 water
536 NE 32nd Street Oakland Park, FL 33334	1,600 sq. ft.	\$15.00	\$2,000.00	\$100 / water	\$25,200.00	\$2,240.00	1.1.2023- 12.31.2023	Tenant pays taxes, electric & \$100 water
YEARLY INCOME				\$300.00	\$114,799.96			
548 NE 32nd Street Oakland Park, FL 33334	2,500 sq. ft	\$0.00	\$0.00	x	\$0.00	\$0.00	VACANT	
MONTHLY INCOME	6400		\$9,266.66					
			\$/sf	Expenses	Gross			
			\$2.40	Property Taxes	\$21,400.00			
			\$1.50	Insurance	\$13,350.00			
			\$1.00	Maintenance	\$8,900.00			
					\$43,650.00			









530-536 & 548 NE 32nd StOakland Park, FL 33334



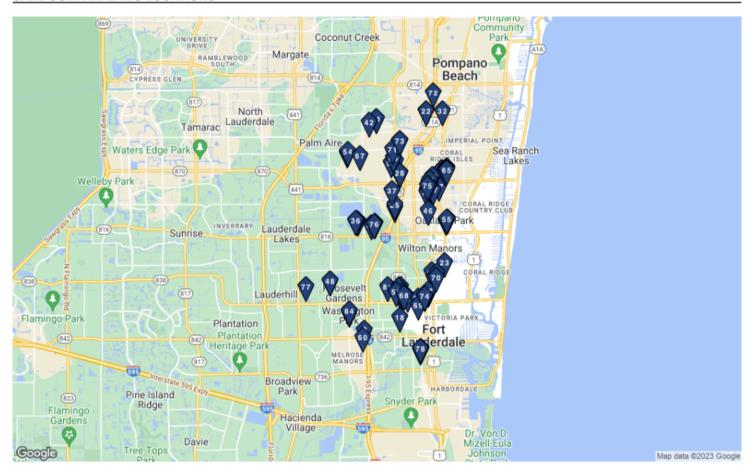
Sale Comps Map & List Report

Sale Comparables Avg. Cap Rate Avg. Price/SF Avg. Vacancy At Sale

85 5.1% 9

5295 -

SALE COMPARABLES LOCATIONS



SALE COMPARABLES SUMMARY STATISTICS

Sales Attributes	Low	Average	Median	High
Sale Price	\$225,000	\$2,053,294	\$1,439,417	\$9,420,000
Price Per Unit	\$26	\$295	\$208	\$2K
Cap Rate	1.4%	5.1%	5.5%	7.4%
Time Since Sale in Months	1.0	13.5	14.0	23.0

Property Attributes	Low	Average	Median	High
Building SF	5,000 SF	7,268 SF	7,084 SF	10,000 SF
Floors	1	1	1	2
Typical Floor	2,415 SF	7,562 SF	7,084 SF	33,000 SF
Vacancy Rate at Sale	-		-	
Year Built	1949	1971	1969	2019
Star Rating	****	★★ ★★★ 1.7	★★ ★★★ 2.0	****









