SMALL OFFICES SPACES FOR LEASE

MOVE-IN READY!



PHILLIP A. YEDDIS

Executive Vice President

C:303.619.3603 O:303.512.1162

pyeddis@uniqueprop.com



EXECUTIVE SUMMARY





OFFERING SUMMARY

Lease Rate: \$12 PSF/yr (Full Service)

Building Size: 10,508 SF

Available SF: 392 - 575 SF

Lot Size: 0.49 Acres

Year Built: 1980

Zoning: S-CC3X

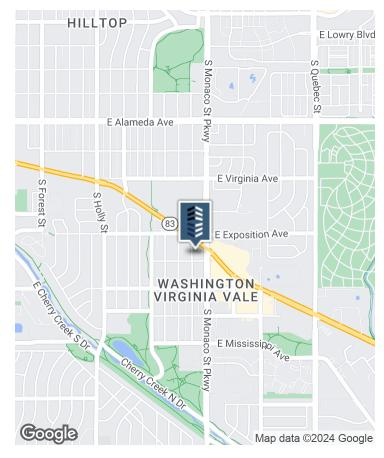
PROPERTY OVERVIEW

- · Lowest rental rate in the area
- Near RTD bus line
- Flexible lease terms
- Ample parking
- Move-in ready suites
- 24 hour building access
- Free surface parking
- Walk to nearby restaurants, retail, and banks
- Blocks from Leetsdale and Monaco
- Close to Cherry Creek Shopping Center

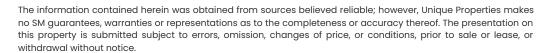


SPACES AVAIABLE

SUITE	LEASE RATE	UNIT SIZE
150	\$575 month	575 RSF
350	\$392 month	392 RSF
250	LEASED! \$428 month	428 RSF



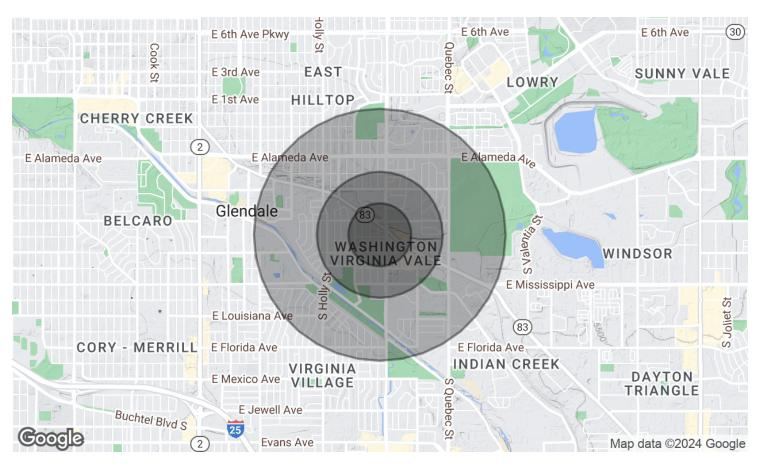








DEMOGRAPHICS MAP & REPORT



POPULATION	0.25 MILES	0.5 MILES	1 MILE
Total Population	1,174	5,235	21,845
Average Age	40.0	38.4	36.9
Average Age (Male)	36.7	36.6	36.6
Average Age (Female)	47.6	44.0	38.6
HOUSEHOLDS & INCOME	0.25 MILES	0.5 MILES	1 MILE
Total Households	486	2,322	10,278
Total Households # of Persons per HH	486 2.4		
		2,322	10,278

2020 American Community Survey (ACS)



