### **FOR LEASE - ONE HARBOR PLACE**

One Harbor Place • 1901 S Harbor City Blvd Melbourne, FL 32901



#### **OFFERING SUMMARY**

**Available SF:** 5,952 SF

**Lease Rate:** \$25.00 SF/yr (Gross)

Lot Size:

**Building Size:** 78,488 SF

**Market:** South Brevard

**Submarket:** Melbourne

#### PROPERTY OVERVIEW

One of the most prestigious Class "A" office buildings in Brevard County. This building is geared towards those with discriminating taste. One Harbor Place has undergone multi-million dollar renovations over the past several years.

Situated on the Indian River with amazing views of the river, dolphins, and rockets launching into space.

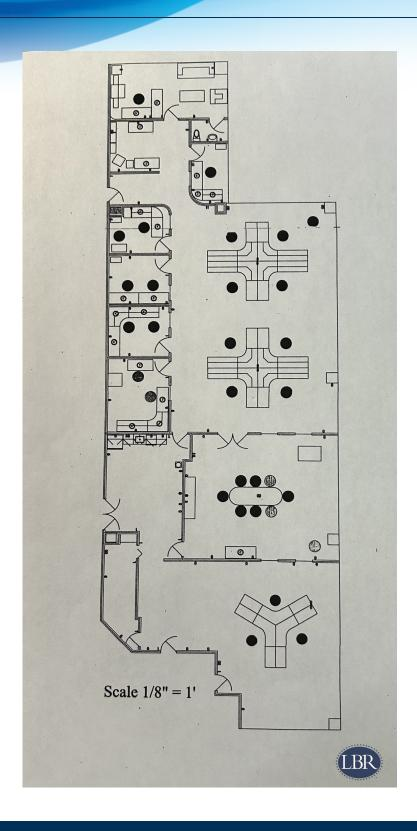
#### **PROPERTY HIGHLIGHTS**

- On-site covered parking garage
- On-site management team
- · On-site facilities manager
- Weight room ~ exercise facilities
- After hours restricted access

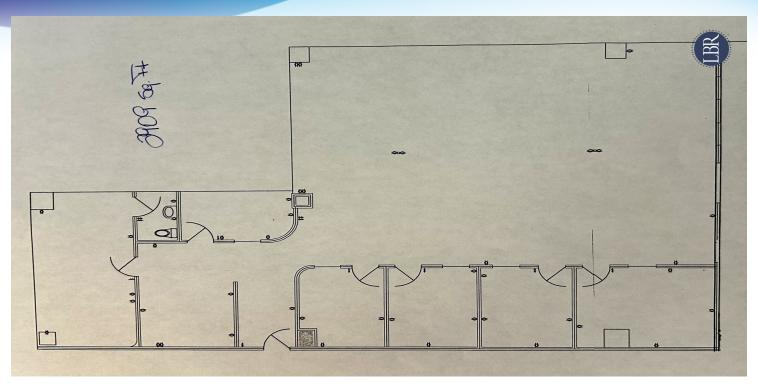
ROB BECKNER, SIOR

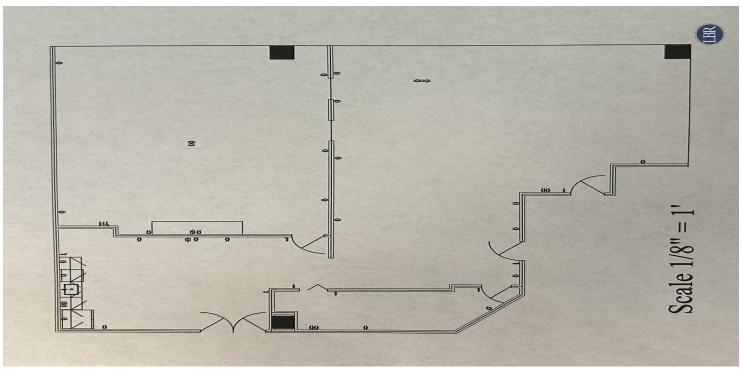
Principal 321.722.0707 XII rob@teamlbr.com

## **FLOOR PLAN**




# **SITE PLANS**






### **ADDITIONAL PHOTOS**





One Harbor Place





# **AVAILABLE SPACES**

One Harbor Place • 1901 S Harbor City Blvd Melbourne, FL 32901

**Lease Rate:** \$25.00 SF/YR (GROSS) **Total Space** 5,952 SF

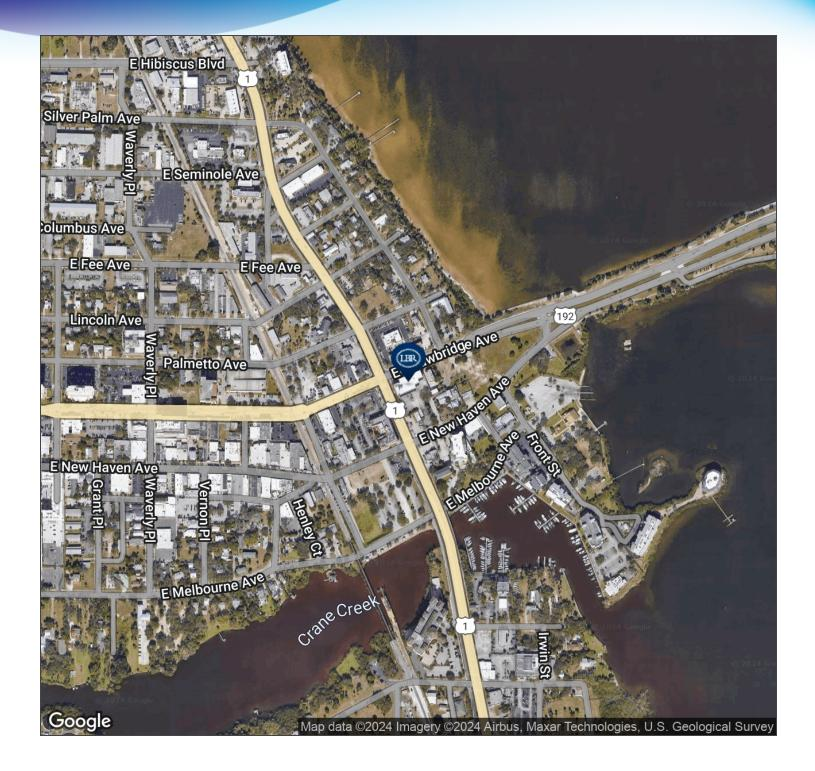
**Lease Type:** Gross **Lease Term:** Negotiable

 SPACE
 LEASE RATE
 LEASE TYPE
 SIZE (SF)

 #710
 \$25.00 SF/YR
 Gross
 5,952 SF

### **AERIAL MAP**

One Harbor Place • 1901 S Harbor City Blvd Melbourne, FL 32901



Principal 321.722.0707 XII rob@teamlbr.com Lightle Beckner Robison, Inc.

321.722.0707 • teamlbr.com 70 W. Hibiscus Blvd., Melbourne, FL 32901

# **LOCATION MAPS**



