### 3 ACRES ON HIGHLY VISIBLE ON ROUTE 66



3530 Route 66 | Neptune, NJ 07753

#### PROPERTY SUMMARY

Sale Price: N/A

Lot Size: + 3.0 Acres

**Ground Lease:** Ground lease possible

Cross Streets: Jumping Brook Road and Green Grove Road

### **PROPERTY OVERVIEW**

3 Acres (2 Buildable) for Sale on Route 66, Neptune Highly Visible on Route 66

### **LOCATION OVERVIEW**

Located between the Home Depot and the WaWa, opposite the Super Walmart on Route 66, with immediate access to Route 18 and Exit 100 of the Garden State Parkway.

#### **PROPERTY HIGHLIGHTS**

- All utilities are available at the site including gas, electric, water and sewer
- Zoned C-1. Permitted uses include a wide range of retail; restaurant; bakeries, beer, wine and liquor; pharmacies; food; health; pet stores; banks, medical; diagnositc imaging; ambulance; hotels; publishers: and many more
- Neighboring retailers include Home Dept, WaWa, Walgreens, Restaurant Depot, McDonalds, Chase, Walmart, Ruby Tuesdays, Kiddie Academy, Dunkin Donuts, Brick House Restaurant, and New Jersey Premium Outlet with tenants such as Kate Spade, Gap, Ann Taylor, Cole Haan, Michael Kors, Banana Republic, and many more.

FOR MORE INFORMATION. PLEASE CONTACT:

Helena Loelius | P: 732.449.2000 X2200 | C: 908.285.4322 | loelius@sitarcompany.com Trista Ricciardelli | P: 732.449.2000 X2214 | C: 732.232.9800 | ricciardelli@sitarcompany.com



FOR SALE | LAND

# 3 ACRES ON HIGHLY VISIBLE ON ROUTE 66



3530 Route 66 | Neptune, NJ 07753

FOR MORE INFORMATION, PLEASE CONTACT:

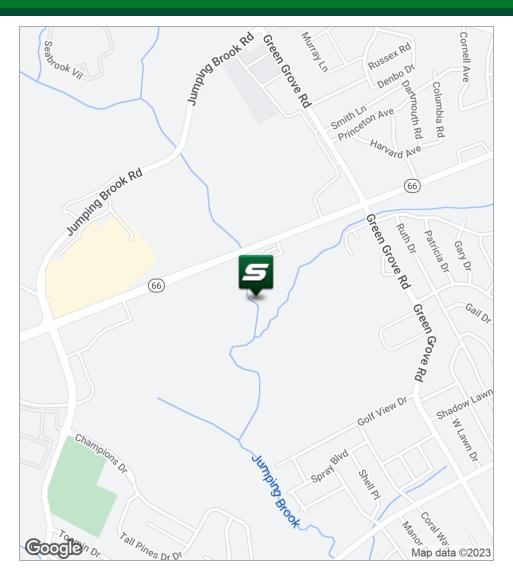
Helena Loelius | P: 732.449.2000 X2200 | C: 908.285.4322 | loelius@sitarcompany.com Trista Ricciardelli | P: 732.449.2000 X2214 | C: 732.232.9800 | ricciardelli@sitarcompany.com

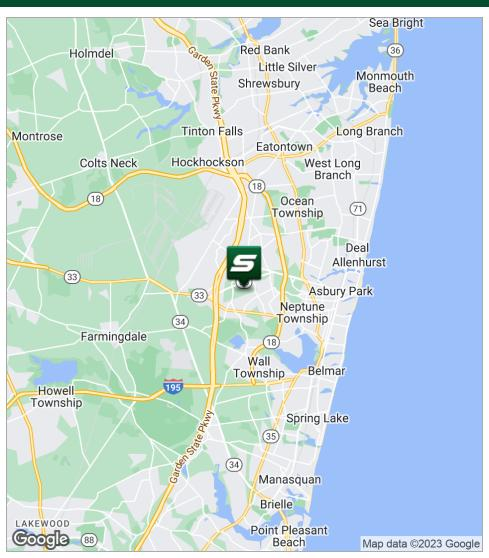


### 3 ACRES ON HIGHLY VISIBLE ON ROUTE 66



3530 Route 66 | Neptune, NJ 07753





FOR MORE INFORMATION, PLEASE CONTACT:

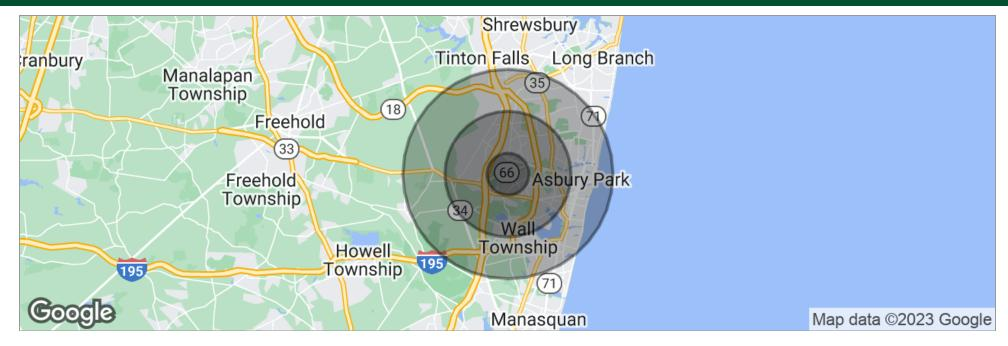
Helena Loelius | P: 732.449.2000 X2200 | C: 908.285.4322 | loelius@sitarcompany.com Trista Ricciardelli | P: 732.449.2000 X2214 | C: 732.232.9800 | ricciardelli@sitarcompany.com



## 3 ACRES ON HIGHLY VISIBLE ON ROUTE 66



3530 Route 66 | Neptune, NJ 07753



	1 Mile	3 Miles	5 Miles
Total Population	6,748	43,690	117,219
Population Density	2,148	1,545	1,492
Median Age	55.4	46.3	43.9
Median Age (Male)	54.6	45.4	42.7
Median Age (Female)	59.5	49.0	45.9
Total Households	3,716	19,523	57,880
# of Persons Per HH	1.8	2.2	2.0
Average HH Income	\$86,589	\$103,449	\$96,150
Average House Value	\$460,740	\$416,736	\$473,904

\* Demographic data derived from 2020 ACS - US Census

FOR MORE INFORMATION, PLEASE CONTACT:

Helena Loelius | P: 732.449.2000 X2200 | C: 908.285.4322 | loelius@sitarcompany.com Trista Ricciardelli | P: 732.449.2000 X2214 | C: 732.232.9800 | ricciardelli@sitarcompany.com



FOR SALE | LAND

### 3 ACRES ON HIGHLY VISIBLE ON ROUTE 66



3530 Route 66 | Neptune, NJ 07753

### Commercial Brokerage Leasing and Sales

Sitar Realty Company TCN Worldwide is a leader in the commercial brokerage industry of New Jersey. We are full-service brokerage firm and the largest remaining regional independently owned commercial brokerage firm in the state.

### **Property Management Services**

Twin Brook Management, LLC is widely respected in the property management industry and can handle all aspects of property management. We offer full service management or a more limited management approach depending on the client's needs.

### **Property Tax Consulting**

Our real estate tax team can provide an analysis of your property's taxes to determine if you are over- assessed and based on the results of our analysis we can reduce your property tax burden.

#### **Rent Receiver Services**

Banks, law firms and courts rely on our company to preserve property values and stabilize properties that are in the process of foreclosure. Our hands-on approach, along with the latest technology allows our clients to feel comfortable and informed throughout the entire process.

### **Award-Winning Research**

In today's real estate market, timely, accurate information can provide a competitive edge that our clients need to succeed. Our database allows us to access information pertaining to over 300 million square feet of office and industrial space and is updated continuously.

### **Consulting and Advisory Services**

Our services range from multivariate financial analysis to interstate site selection. We can help to maximize your company's profits while your focus on your company's core business.

### Development

Our development division has been responsible for the development of hundreds of millions of dollars of properties throughout New Jersey. Our firm is known for our high quality projects that are architecturally significant. Due to our years of experience, we can assist you at any level in the development process.

FOR MORE INFORMATION, PLEASE CONTACT:

Helena Loelius | P: 732.449.2000 X2200 | C: 908.285.4322 | loelius@sitarcompany.com Trista Ricciardelli | P: 732.449.2000 X2214 | C: 732.232.9800 | ricciardelli@sitarcompany.com

