LAND FOR SALE





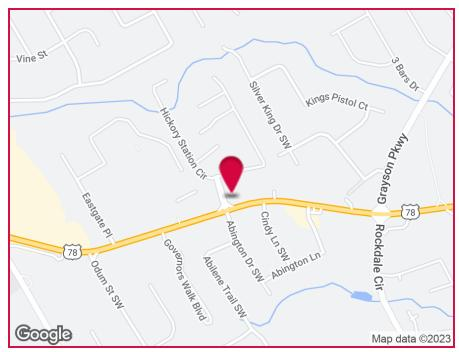
2045-2075 Main Street, Snellville, GA 30078

OFFERING SUMMARY

Lot Size: 3.4 Acres

PROPERTY HIGHLIGHTS

- Zoned BG-City of Snellville
- Traffic Count 44,100/Day (Information Provided by GDOT)
- Level Topography
- Mostly Cleared
- Red Light Corner

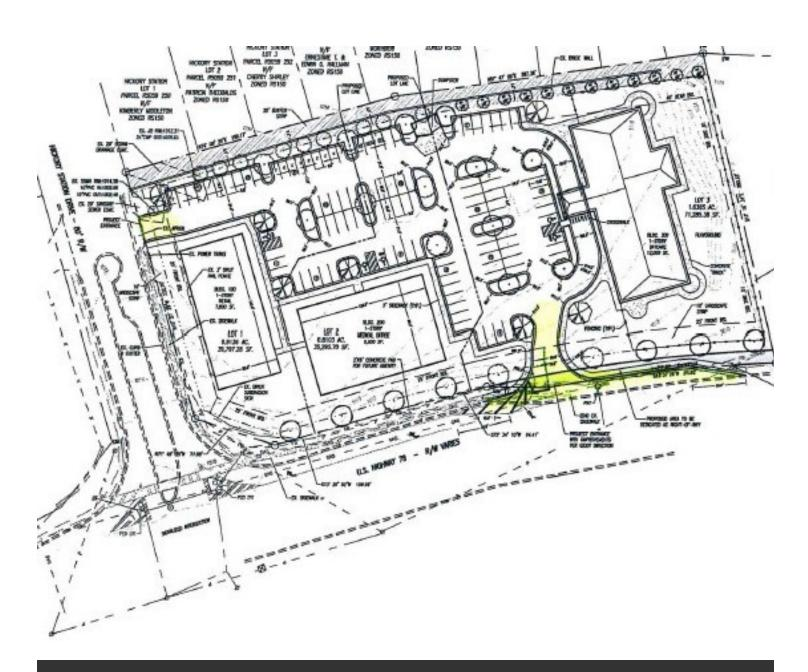


For More Information Contact:

JASON MCCART, SIOR







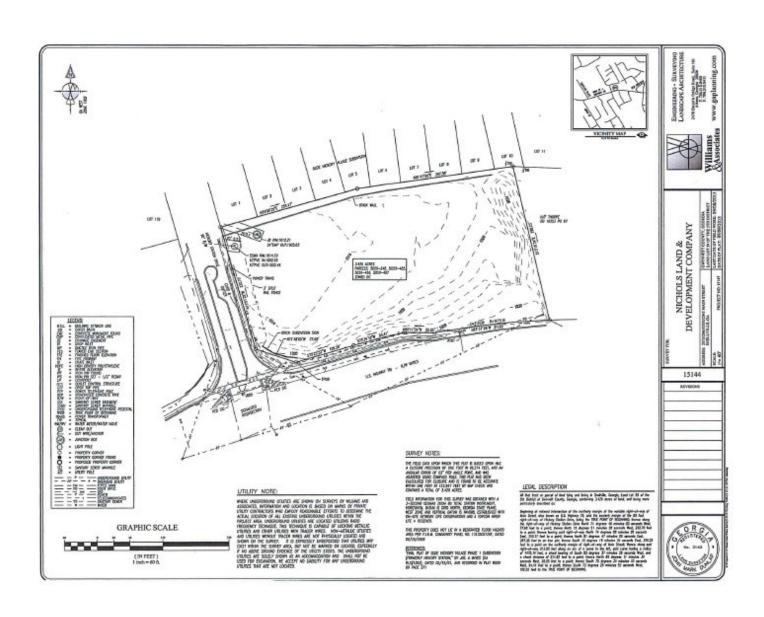
Conceptual Office Site Plan

For More Information Contact:

JASON MCCART, SIOR
Senior Vice President
770.601.5451
jmccart@kingindustrial.com







Survey & Topography

For More Information Contact:

JASON MCCART, SIOR





Address: 2045, 2055, 2065, 2075 Main Street E, Snellville, GA 30078

Acres: 3.42+/- Acres

Zoning: B-G (General Business District)

Price: Please call for pricing

This site is in an excellent location at a signalized intersection with a deceleration lane in place. There are four parcels included in this sale and they each have frontage along busy Highway 78. The site is located just over a mile from the high-traffic intersection of Highway 78 and Highway 124. This land's high traffic-counts and frontage along Highway 78 make it a great investment!

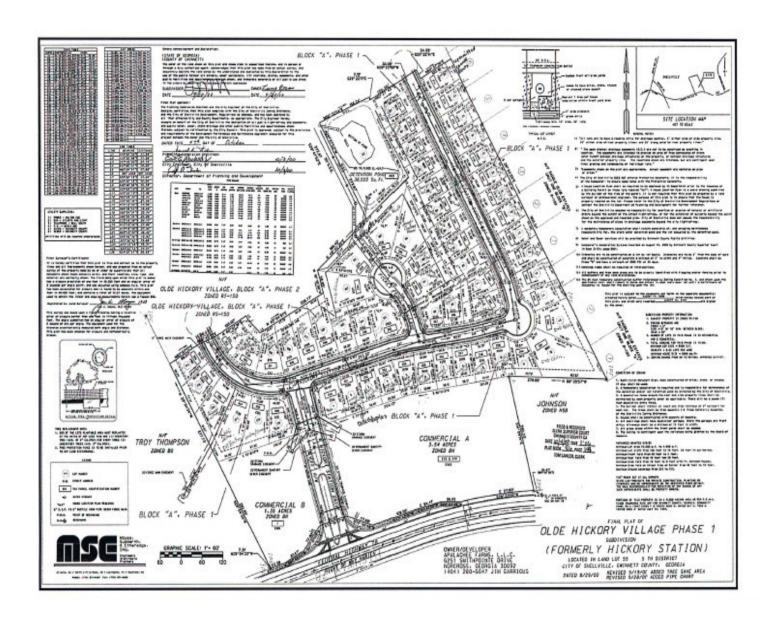


For More Information Contact:

JASON MCCART, SIOR
Senior Vice President
770.601.5451
jmccart@kingindustrial.com







For More Information Contact:

JASON MCCART, SIOR







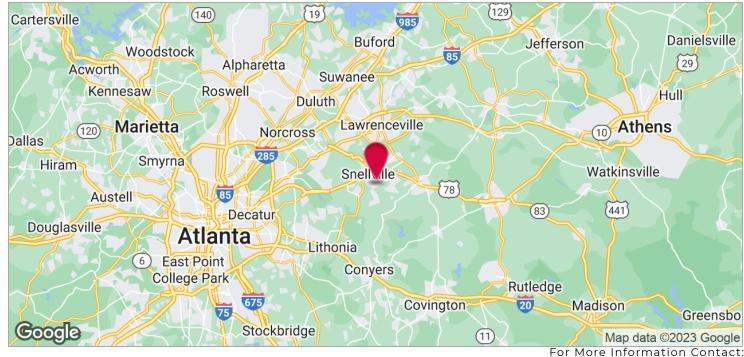
For More Information Contact:

JASON MCCART, SIOR





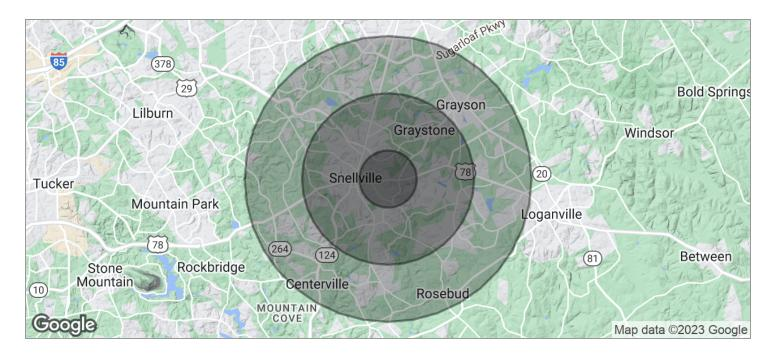




JASON MCCART, SIOR







POPULATION	1 MILE	3 MILES	5 MILES	
TOTAL POPULATION	6,117	49,086	139,119	
MEDIAN AGE	38.1	37.8	36.2	
MEDIAN AGE (MALE)	37.8	37.2	35.1	
MEDIAN AGE (FEMALE)	38.3	38.3	37.2	
HOUSEHOLDS & INCOME	1 MILE	3 MILES	5 MILES	
TOTAL HOUSEHOLDS	2,029	16,644	46,018	
# OF PERSONS PER HH	3.0	2.9	3.0	
AVERAGE HH INCOME	\$83,208	\$82,260	\$82,462	
AVERAGE HOUSE VALUE	\$195,216	\$221,786	\$230,253	
RACE	1 MILE	3 MILES	5 MILES	
% WHITE	65.0%	61.2%	57.2%	
% BLACK	27.2%	30.5%	31.4%	
% ASIAN	4.2%	3.9%	6.1%	
% HAWAIIAN	0.0%	0.0%	0.0%	
% INDIAN	0.2%	0.2%	0.3%	
% OTHER	2.0%	2.5%	3.1%	
ETHNICITY	1 MILE	3 MILES	5 MILES	
% HISPANIC	5.8%	6.8%	8.0%	

^{*} Demographic data derived from 2020 ACS - US Census

For More Information Contact:

JASON MCCART, SIOR

