


DOCTOR'S LAKE MARINA

ORANGE PARK (FLEMING ISLAND), FL



KW COMMERCIAL

2424 N Federal Highway, Suite 150 Boca Raton, FL 33431 PRESENTED BY:

RICK ROUGHEN Broker Associate 0 954.298.7703 rick@roughen.net

Confidentiality & Disclaimer

ORANGE PARK (FLEMING ISLAND), FL

All materials and information received or derived from KW Commercial its directors, officers, agents, advisors, affiliates and/or any third party sources are provided without representation or warranty as to completeness, veracity, or accuracy, condition of the property, compliance or lack of compliance with applicable governmental requirements, developability or suitability, financial performance of the property, projected financial performance of the property for any party's intended use or any and all other matters.

Neither KW Commercial its directors, officers, agents, advisors, or affiliates makes any representation or warranty, express or implied, as to accuracy or completeness of the materials or information provided, derived, or received. Materials and information from any source, whether written or verbal, that may be furnished for review are not a substitute for a party's active conduct of its own due diligence to determine these and other matters of significance to such party. KW Commercial will not investigate or verify any such matters or conduct due diligence for a party unless otherwise agreed in writing.

EACH PARTY SHALL CONDUCT ITS OWN INDEPENDENT INVESTIGATION AND DUE DILIGENCE.

Any party contemplating or under contract or in escrow for a transaction is urged to verify all information and to conduct their own inspections and investigations including through appropriate third party independent professionals selected by such party. All financial data should be verified by the party including by obtaining and reading applicable documents and reports and consulting appropriate independent professionals. KW Commercial makes no warranties and/or representations regarding the veracity, completeness, or relevance of any financial data or assumptions. KW Commercial does not serve as a financial advisor to any party regarding any proposed transaction.

All data and assumptions regarding financial performance, including that used for financial modeling purposes, may differ from actual data or performance. Any estimates of market rents and/or projected rents that may be provided to a party do not necessarily mean that rents can be established at or increased to that level. Parties must evaluate any applicable contractual and governmental limitations as well as market conditions, vacancy factors and other issues in order to determine rents from or for the property. Legal questions should be discussed by the party with an attorney. Tax questions should be discussed by the party with a certified public accountant or tax attorney. Title questions should be discussed by the party with a title officer or attorney. Questions regarding the condition of the property and whether the property complies with applicable governmental requirements should be discussed by the party with appropriate engineers, architects, contractors, other consultants and governmental agencies. All properties and services are marketed by Rick Roughen - KW - National Marina Sales in compliance with all applicable fair housing and equal opportunity laws.

PRESENTED BY:

KW COMMERCIAL 2424 N Federal Highway, Suite 150

Boca Raton, FL 33431

RICK ROUGHEN Broker Associate 0 954.298.7703 rick@roughen.net

We obtained the information above from sources we believe to be reliable. However, we have not verified its accuracy and make no guarantee, warranty or representation about it. It is submitted subject to the possibility of errors, omissions, change of price, rental or other conditions, prior sale, lease or financing, or withdrawal without notice. We include projections, opinions, assumptions or estimates for example only, and they may not represent current or future performance of the property. You and your tax and legal advisors should conduct your own investigation of the property and transaction.



OFFERING MEMORANDUM

DOCTOR'S LAKE MARINA

PROPERTY INFORMATION

EXECUTIVE SUMMARY MARINA DESCRIPTION PROPERTY DETAILS HIGHLIGHTS LAID BACK MARINA WITH AMENITIES FOR ALL RENTAL BOATS, REC 90 FUEL & DIESEL PLENTIFUL DOCKAGE UNDERCOVER DOCKAGE AND MORE CONVENIENT RAMP AND EQUIPMENT

Executive Summary



| SALE PRICE: | \$3,900,000 |
|----------------|-------------|
| LOT SIZE: | 5.2 Acres |
| BUILDING SIZE: | 2,000 SF |
| | |

CLEAN MARINA


A Florida Certified Clean Marina and Clean Boatyard on protected waters with permits to install two new undercover wet slip sheds. Room to expand operations such as a restaurant, a dry-storage shed and more. Located on Doctors Lake about 10 miles south of Jacksonville on the St. Johns River. Massive dry-by and visibility.

PROPERTY FEATURES

- Full Service (Leased to Dealership)
- New Boat Sales (Leased to Dealership)
- Boat Rentals
- Fuel (Rec 90 & Diesel)
- Wet Slips 17' to 70'
- Huge Dry Storage area for boats on Trailers
- Launch Ramp
- Pump Out
- Diesel Fuel



MARINA DESCRIPTION



ESTABLISHED MARINA PROPERTY

Doctors Lake Marina provides wet slips to accommodate vessels up to 70 feet and provides dry storage for an additional 200 boats on trailers. Draft is generally 7 feet over soft bottoms. Predominantly fresh water is easy on the vessel bottoms and running hear, and protection is offered from storms as the facility is located on the west side of Hwy 17 on protected Doctors Lake.

The Marina offers Rec 90 gasoline and ValvTec treated diesel fuel, certified service technicians on site, a showroom, offices, boat storage on trailers, slips in the water, covered slips, boat rentals, a convenient ramp, a ship's store, WI-FI access, ample parking and more. Massive drive-by traffic with visibility directly from Hwy 17 which is enhanced in the southbound lane as motorists cross the bridge and have an unobstructed view looking down at the marina. Commuters pass by daily heading in and out of Jacksonville.

Value-add opportunities abound where projects such as a Dry Storage building, a restaurant, additional covered slips (already fully permitted to add 60) and more.



Property Details

| PROPERTY NAME: | DOCTOR'S LAKE MARINA | NOTICE |
|-------------------|--|--------|
| STREET ADDRESS: | 3108 US-17 | |
| CITY, STATE, ZIP: | Orange Park (Fleming Island), FL 32003 | |
| APN: | 44-04-26-013991-000-00 | |
| YEAR BUILT: | 1963 | |



Highlights

PROPERTY HIGHLIGHTS

- Boat Rentals
- New Boat Sales
- Used Boat Sales
- Ship Store
- New Boat Showroom
- Full Service
- Wet Slips 17' t0 70'
- Dry Slips
- 60 Add'l Slips Permitted
- Boat Storage on Trailers
- Covered Slips
- Pump Out
- Gas
- Diesel Fuel
- Dry Storage
- Ample Parking
- Picnic Areas
- Laundry
- Ice
- Restroom
- Showers







Laid Back Marina With Amenities For All









Rental Boats, Rec 90 Fuel & Diesel









Plentiful Dockage









Undercover Dockage And More









Convenient Ramp And Equipment





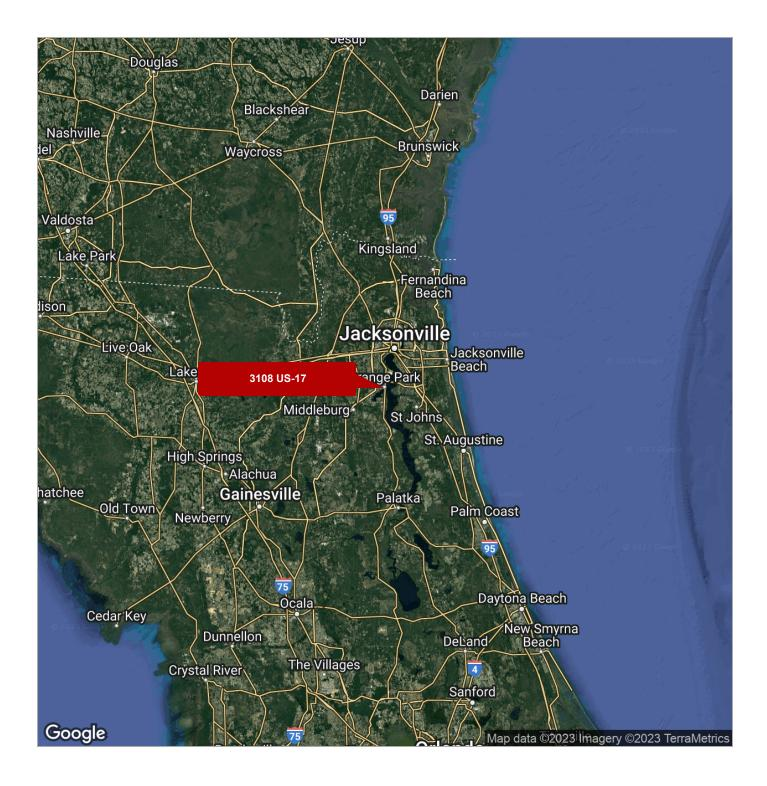


OFFERING MEMORANDUM



REGIONAL MAP LOCATION MAPS AERIAL MAP

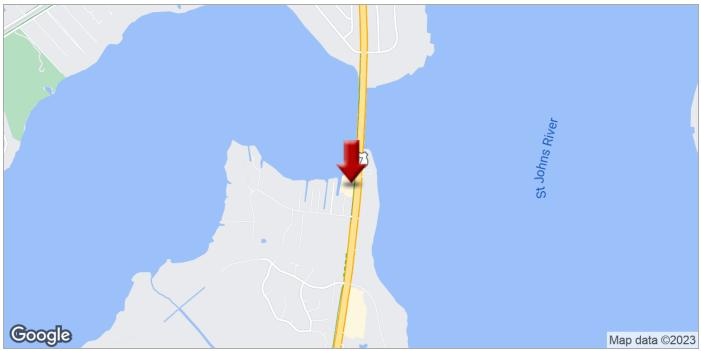
Regional Map






Location Maps







Aerial Map



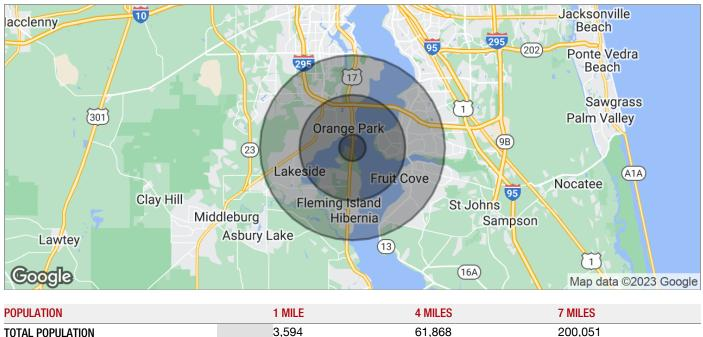


OFFERING MEMORANDUM



DEMOGRAPHICS MAP

Demographics Map



| MEDIAN AGE MEDIAN AGE (MALE) MEDIAN AGE (FEMALE)44.241.438.1MEDIAN AGE (FEMALE)42.539.836.8HOUSEHOLDS & INCOME1 MILE4 MILES7 MILESTOTAL HOUSEHOLDS # OF PERSONS PER HH AVERAGE HH INCOME1,33523,26774,982AVERAGE HH INCOME594,730\$90,275\$81,958AVERAGE HOUSE VALUE\$94,730\$90,275\$81,958RACE1 MILE4 MILES7 MILESRACE1 MILE4 MILES7 MILES% WHITE % BLACK88.7%84.6%79.2%% BLACK2.8%3.0%3.3%% HAWAIIAN0.7%0.2%0.1%% INDIAN0.4%0.5%0.4%% OTHER1 MILE4 MILES7 MILES | | | | |
|---|---------------------|-----------|-----------|-----------|
| MEDIAN AGE (MALE)42.539.836.8MEDIAN AGE (FEMALE)42.539.830.5HOUSEHOLDS & INCOME1 MILE4 MILES7 MILESTOTAL HOUSEHOLDS1 MILE2 MILES7 MILESTOTAL HOUSEHOLDS1 ,33523,26774,982# OF PERSONS PER HH2.72.72.7AVERAGE HH INCOME594,730\$90,275\$81,958AVERAGE HOUSE VALUE1 MILE4 MILES7 MILESRACE1 MILE4 MILES7 MILES% WHITE88.7%84.6%79.2%% BLACK2.8%3.0%3.3%% HAWAIIAN0.7%0.2%0.1%% INDIAN0.4%0.5%0.4%% OTHER1 MILE4 MILES7 MILES | TOTAL POPULATION | 3,594 | 61,868 | 200,051 |
| MEDIAN AGE (FEMALE) 45.9 43.1 39.5 HOUSEHOLDS & INCOME I MILE 4 MILES 7 MILES TOTAL HOUSEHOLDS 1,335 23,267 74,982 # OF PERSONS PER HH 2.7 2.7 2.7 AVERAGE HH INCOME \$94,730 \$90,275 \$81,958 AVERAGE HOUSE VALUE \$341,243 \$317,014 \$264,156 RACE I MILE 4 MILES 7 MILES % WHITE 88.7% 84.6% 79.2% % BLACK 2.8% 3.0% 3.3% % ASIAN 2.8% 3.0% 3.3% % HAWAIIAN 0.7% 0.2% 0.1% % INDIAN 0.4% 0.5% 0.4% % OTHER I MILE 4 MILES 7 MILES | MEDIAN AGE | 44.2 | 41.4 | 38.1 |
| HOUSEHOLDS & INCOME 1 MILE 4 MILES 7 MILES TOTAL HOUSEHOLDS 1,335 23,267 74,982 # OF PERSONS PER HH 2.7 2.7 2.7 AVERAGE HH INCOME \$94,730 \$90,275 \$81,958 AVERAGE HOUSE VALUE \$341,243 \$317,014 \$264,156 RACE 1 MILE 4 MILES 7 MILES % WHITE 88.7% 84.6% 79.2% % BLACK 2.8% 3.0% 3.3% % ASIAN 2.8% 3.0% 3.3% % HAWAIIAN 0.7% 0.2% 0.1% % OTHER 0.7% 1.3% 1.6% | MEDIAN AGE (MALE) | 42.5 | 39.8 | 36.8 |
| TOTAL HOUSEHOLDS 1,335 23,267 74,982 # OF PERSONS PER HH 2.7 2.7 2.7 AVERAGE HH INCOME \$94,730 \$90,275 \$81,958 AVERAGE HOUSE VALUE \$341,243 \$317,014 \$264,156 RACE 1 MILE 4 MILES 7 MILES % WHITE 88.7% 84.6% 79.2% % BLACK 4.4% 7.8% 12.6% % ASIAN 0.7% 0.2% 0.1% % INDIAN 0.4% 0.5% 0.4% % OTHER 1.81E 4 MILES 7 MILES | MEDIAN AGE (FEMALE) | 45.9 | 43.1 | 39.5 |
| # OF PERSONS PER HH 2.7 2.7 2.7 AVERAGE HH INCOME \$94,730 \$90,275 \$81,958 AVERAGE HOUSE VALUE \$317,014 \$264,156 RACE I MILE 4 MILES 7 MILES % WHITE 88.7% 84.6% 79.2% % BLACK 4.4% 7.8% 12.6% % ASIAN 2.8% 3.0% 3.3% % HAWAIIAN 0.7% 0.2% 0.1% % INDIAN 0.4% 0.5% 0.4% % OTHER 0.7% 1.3% 1.6% | HOUSEHOLDS & INCOME | 1 MILE | 4 MILES | 7 MILES |
| AVERAGE HH INCOME \$94,730 \$90,275 \$81,958 AVERAGE HOUSE VALUE \$341,243 \$317,014 \$264,156 RACE I MILE 4 MILES 7 MILES % WHITE 88.7% 84.6% 79.2% % BLACK 2.8% 3.0% 3.3% % ASIAN 2.8% 3.0% 3.3% % HAWAIIAN 0.7% 0.2% 0.1% % INDIAN 0.4% 0.5% 0.4% % OTHER 1 MILE 4 MILES 7 MILES | TOTAL HOUSEHOLDS | 1,335 | 23,267 | 74,982 |
| AVERAGE HOUSE VALUE \$341,243 \$317,014 \$264,156 RACE 1 MILE 4 MILES 7 MILES % WHITE 88.7% 84.6% 79.2% % BLACK 4.4% 7.8% 12.6% % ASIAN 2.8% 3.0% 3.3% % HAWAIIAN 0.7% 0.2% 0.1% % INDIAN 0.4% 0.5% 0.4% % OTHER 1 MILE 4 MILES 7 MILES | # OF PERSONS PER HH | 2.7 | 2.7 | 2.7 |
| RACE 1 MILE 4 MILES 7 MILES % WHITE 88.7% 84.6% 79.2% % BLACK 4.4% 7.8% 12.6% % ASIAN 2.8% 3.0% 3.3% % HAWAIIAN 0.7% 0.2% 0.1% % INDIAN 0.4% 0.5% 0.4% % OTHER 0.7% 1.3% 1.6% | AVERAGE HH INCOME | \$94,730 | \$90,275 | \$81,958 |
| % WHITE88.7%84.6%79.2%% BLACK4.4%7.8%12.6%% ASIAN2.8%3.0%3.3%% HAWAIIAN0.7%0.2%0.1%% INDIAN0.4%0.5%0.4%% OTHER0.7%1.3%1.6%ETHNICITY1 MILE4 MILES7 MILES | AVERAGE HOUSE VALUE | \$341,243 | \$317,014 | \$264,156 |
| % BLACK 4.4% 7.8% 12.6% % ASIAN 2.8% 3.0% 3.3% % HAWAIIAN 0.7% 0.2% 0.1% % INDIAN 0.4% 0.5% 0.4% % OTHER 0.7% 1.3% 1.6% | RACE | 1 MILE | 4 MILES | 7 MILES |
| % ASIAN 2.8% 3.0% 3.3% % HAWAIIAN 0.7% 0.2% 0.1% % INDIAN 0.4% 0.5% 0.4% % OTHER 0.7% 1.3% 1.6% ETHNICITY 1 MILE 4 MILES 7 MILES | % WHITE | 88.7% | 84.6% | 79.2% |
| % HAWAIIAN 0.7% 0.2% 0.1% % INDIAN 0.4% 0.5% 0.4% % OTHER 0.7% 1.3% 1.6% ETHNICITY 1 MILE 4 MILES 7 MILES | % BLACK | 4.4% | 7.8% | 12.6% |
| % INDIAN 0.4% 0.5% 0.4% % OTHER 0.7% 1.3% 1.6% ETHNICITY 1 MILE 4 MILES 7 MILES | % ASIAN | 2.8% | 3.0% | 3.3% |
| % OTHER 0.7% 1.3% 1.6% ETHNICITY 1 MILE 4 MILES 7 MILES | % HAWAIIAN | 0.7% | 0.2% | 0.1% |
| ETHNICITY 1 MILE 4 MILES 7 MILES | % INDIAN | 0.4% | 0.5% | 0.4% |
| | % OTHER | 0.7% | 1.3% | 1.6% |
| % HISPANIC 7.0% 8.0% 7.8% | ETHNICITY | 1 MILE | 4 MILES | 7 MILES |
| | | | | |

* Demographic data derived from 2020 ACS - US Census

