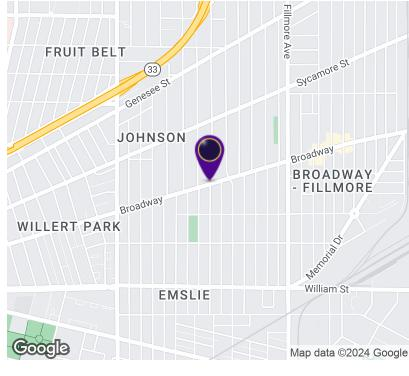
756 Broadway Street

Buffalo, NY 14212





OFFERING SUMMARY

Sale Price: \$499,900

Available SF: 0.11 Acres

Lease Rate:

\$2,000.00 SF/yr

(Gross)

0.11 Acres

PROPERTY OVERVIEW

3-story building with a vacant land lot for sale or lease. The building was built in 1920 and is 5,475 SF. Needs a new roof, but otherwise condition. Lot size is 40' x 118'. Great retail/office/development opportunity.

LOCATION OVERVIEW

Located at the corner of Broadway Street and Fox Street in Buffalo, NY.

PROPERTY HIGHLIGHTS

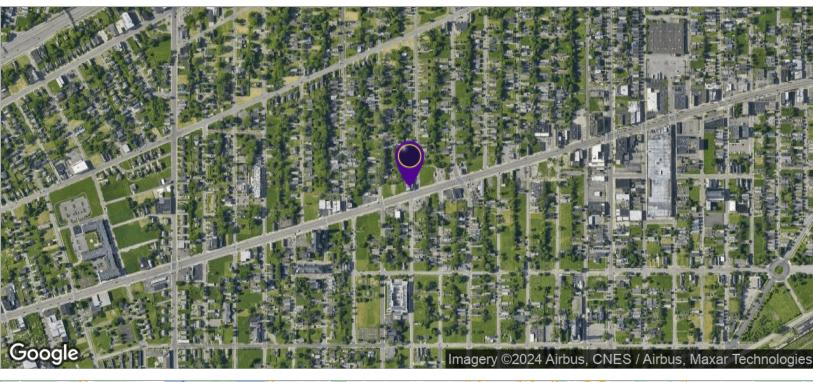
- Minutes From Downtown Buffalo
- Great retail/office/development opportunity.
- Excellent Visibility
- Lot Size is 40' x 118'

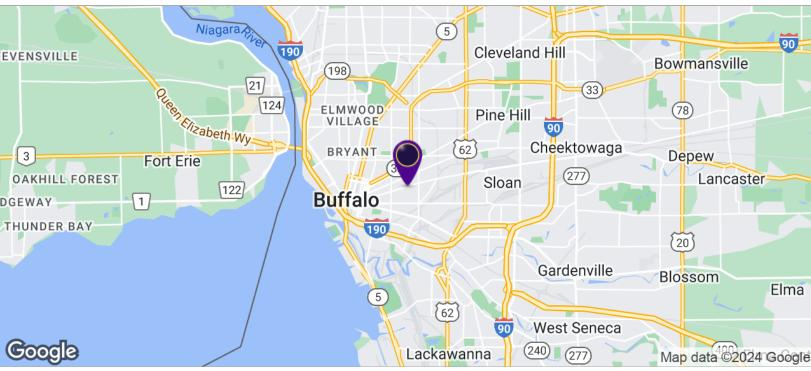
Price / SF: \$104.33

Lot Size:

756 Broadway Street

Buffalo, NY 14212

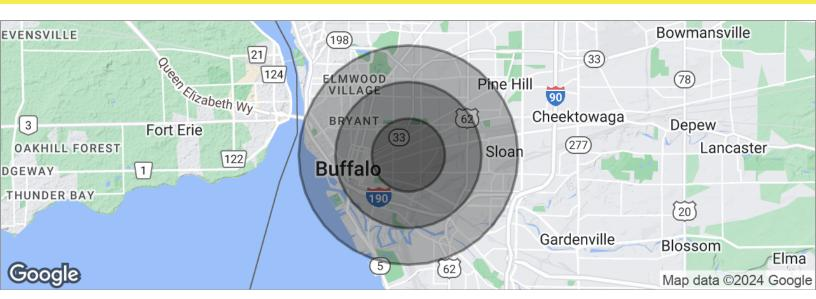






756 Broadway Street

Buffalo, NY 14212



POPULATION	1 MILE	2 MILES	3 MILES
Total population	15,955	60,756	149,187
Median age	36.8	36.6	36.5
Median age (Male)	34.6	33.9	33.9
Median age (Female)	39.2	39.4	39.1
HOUSEHOLDS & INCOME	1 MILE	2 MILES	3 MILES
Total households	7,116	27,291	66,959
# of persons per HH	2.2	2.2	2.2
Average HH income	\$29,027	\$32,218	\$39,047
Average house value	\$80,253	\$66,859	\$139,537
ETHNICITY (%)	1 MILE	2 MILES	3 MILES
ETHNICITY (%) Hispanic	1 MILE 2.6%	2 MILES 4.6%	3 MILES 7.6%
Hispanic			
Hispanic RACE (%)	2.6%	4.6%	7.6%
Hispanic RACE (%) White	2.6%	4.6%	7.6% 41.3%
Hispanic RACE (%) White Black	2.6% 14.6% 78.2%	4.6% 22.4% 69.8%	7.6% 41.3% 50.4%
Hispanic RACE (%) White Black Asian	2.6% 14.6% 78.2% 2.9%	4.6% 22.4% 69.8% 2.3%	7.6% 41.3% 50.4% 1.8%
Hispanic RACE (%) White Black Asian Hawaiian	2.6% 14.6% 78.2% 2.9% 0.0%	4.6% 22.4% 69.8% 2.3% 0.0%	7.6% 41.3% 50.4% 1.8% 0.0%



* Demographic data derived from 2020 ACS - US Census