±11,500 SF FREESTANDING CLEAR SPAN BUILDING ON 0.58 ACRES

4907 E Lansing Way, Fresno, CA 93727





| SALE PRICE: | \$645,000 |
|-------------------|-----------------------|
| LOT SIZE: | 0.58 Acres |
| BUILDING SIZE: | 11,500 SF |
| GRADE LEVEL DOORS | 2 |
| CEILING HEIGHT: | 16 FT |
| YEAR BUILT: | 1978 |
| ZONING: | IL - Light Industrial |
| MARKET: | Southeast Industrial |
| SUB MARKET: | Airport |
| CROSS STREETS: | N Winery Avenue |
| | |

PROPERTY FEATURES

- ±11,500 SF Clear-Span Freestanding Building
- Fully Fenced/Paved ±0.58 Acre Lot
- Well Located Industrial Building
- ±1,000 SF Air Conditioned/Heated Office
- ±800 SF Showroom and ±9,700 SF Warehouse
- (2) Over-sized Ground Level Doors
- 4 Evaporative Cooler & 3 Reznor Heaters
- Excellent SBA Loan Candidate

KW COMMERCIAL

7520 N. Palm Ave #102 Fresno, CA 93711

JARED ENNIS

Executive Vice President 0: 559.705.1000 C: 559.705.1000 jared@centralcacommercial.com CA #01945284

KEVIN LAND

Executive Managing Director 0: 559.705.1000 kevin@centralcacommercial.com CA #01516541

We obtained the information above from sources we believe to be reliable. However, we have not verified its accuracy and make no guarantee, warranty or representation about it. It is submitted subject to the possibility of endors, omissions, change of price, rental or other conditions, prior sale, lease or financing, or withdrawa without notice. We include projections, opinions, assumptions or estimates for example only, and they may not represent current or future performance of the property. You and your tax and legal advisors should conduct your own investigation of the property and transaction.

FREESTANDING ±11,500 SF CLEAR SPAN BUILDING ON ±0.58 ACRES

4907 E Lansing Way, Fresno, CA 93727



PROPERTY OVERVIEW

Great opportunity for a well located clear-span freestanding industrial building near a high traffic area. Multiple configurations include $\pm 1,000$ SF air conditioned/heated office, a ± 800 SF showroom, larger open shop, and fenced yard area. The space is equipped with 600 Amps 3-phase power, 2 over-sized ground level roll up doors, sky lights, insulated ceiling, air vents and restrooms.

LOCATION OVERVIEW

Located north of E Lansing Way, east of N Winery Avenue, south of Chestnut Diagonal and west of N Ann Ave. Property is located near HWY 168 and HWY 180 with direct access. The Fresno Yosemite International Airport is located 2.6 miles south. Many national tenants in the area including Starbucks, Great Moon Buffet, McDonald's, The Discovery Center, Piccadilly Inn Airport, Quality Inn Fresno Yosemite Airport, Carl's Jr. and many more!!

Fresno is a city in and the county seat of Fresno County, California. United States. It covers about 112 square miles in





KW COMMERCIAL

7520 N. Palm Ave #102 Fresno, CA 93711

JARED ENNIS

Executive Vice President 0: 559.705.1000 C: 559.705.1000 jared@centralcacommercial.com CA #01945284

KEVIN LAND

Executive Managing Director 0: 559.705.1000 kevin@centralcacommercial.com CA #01516541

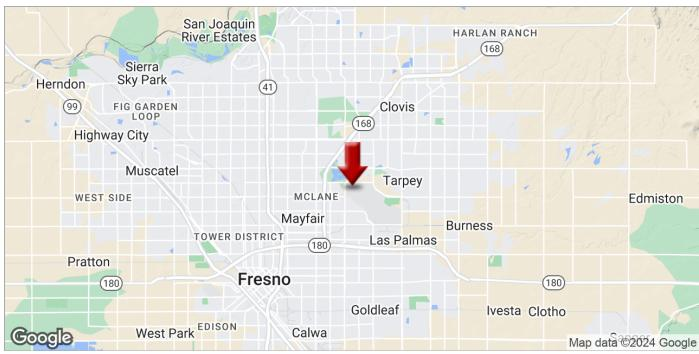
We obtained the information above from sources we believe to be reliable. However, we have not verified its accuracy and make no guarantee, warranty or representation about it. It is submitted subject to the possibility of errors, ornissions, change of price, nental or other conditions, prior sale, lease or financing, or withdrawal without notice. We include projections, opinions, assumptions or estimates for example only, and they may not represent current or future performance of the property. You and you trax and legal advisors should conduct your own investigation of the property and transaction.

FREESTANDING ±11,500 SF CLEAR SPAN BUILDING ON ±0.58 ACRES

4907 E Lansing Way, Fresno, CA 93727







KW COMMERCIAL

7520 N. Palm Ave #102 Fresno, CA 93711

JARED ENNIS

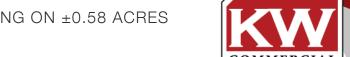
Executive Vice President 0: 559.705.1000 C: 559.705.1000 jared@centralcacommercial.com CA #01945284

KEVIN LAND

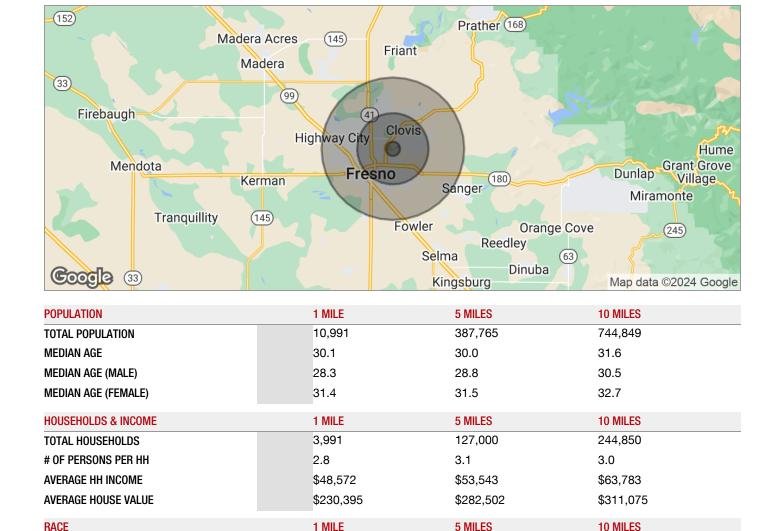
Executive Managing Director 0: 559.705.1000 kevin@centralcacommercial.com CA #01516541

We obtained the information above from sources we believe to be reliable. However, we have not verified its accuracy and make no guarantee, warranty or representation about it. It is submitted subject to the possibility of errors, omissions, change of price, rental or other conditions, prior sale, lease or financing, or withdrawal without notice. We include projections, opinions, assumptions or estimates for example only, and they may not represent current or future performance of the property. You and your tax and legal advisors should conduct your own investigation of the property and transaction.

FREESTANDING ±11,500 SF CLEAR SPAN BUILDING ON ±0.58 ACRES



4907 E Lansing Way, Fresno, CA 93727



| * Demograp | phic data | derived | from | 2020 | ACS - | - US Census |
|------------|-----------|---------|------|------|-------|-------------|

KW COMMERCIAL

% WHITE % BLACK

% ASIAN

% INDIAN % OTHER

ETHNICITY

% HISPANIC

% HAWAIIAN

7520 N. Palm Ave #102 Fresno, CA 93711

JARED ENNIS

Executive Vice President 0: 559.705.1000 C: 559.705.1000 jared@centralcacommercial.com CA #01945284

53.5%

4.4%

17.3%

0.3%

1.3%

18.1%

1 MILE

38.4%

KEVIN LAND

Executive Managing Director 0: 559.705.1000 kevin@centralcacommercial.com CA #01516541

54.7%

5.5%

12.5%

0.2%

1.2%

21.7%

5 MILES

43.6%

We obtained the information above from sources we believe to be reliable. However, we have not verified its accuracy and make no guarantee, warranty or representation about it. It is submitted subject to the possibility of errors, ornissions, change of price, nental or other conditions, prior sale, lease or financing, or withdrawal without notice. We include projections, opinions, assumptions or estimates for example only, and they may not represent current or future performance of the property. You and you trax and legal advisors should conduct your own investigation of the property and transaction.

57.8%

6.3%

11.6%

0.1%

1.0%

18.9%

10 MILES

41.5%