

909 E Broad St

Texarkana, Arkansas 71854

Property Description

A beautiful 10,000 sf multi-purpose building with kitchen facilities, grease trap, walk-in cooler/freezer and vent a hood. Located at the intersection of US 82 East and US 67 North.

Includes banquet hall with dance floor/stage that seats approx. 200.

Three additional dining/meeting rooms that seated 150 with tables. Two large kitchen/work rooms. Plenty of parking and 4 public restrooms and two employee restrooms. Perfect for church, restaurant, wedding venue or general entertainment. Previously operated as Sterling Crest Restaurant, Howard Johnson's Restaurant.

Also available for lease for \$3,500.00 per month.

OFFERING SUMMARY		
Sale Price	\$750,000	
Building Size	10,000 SF	

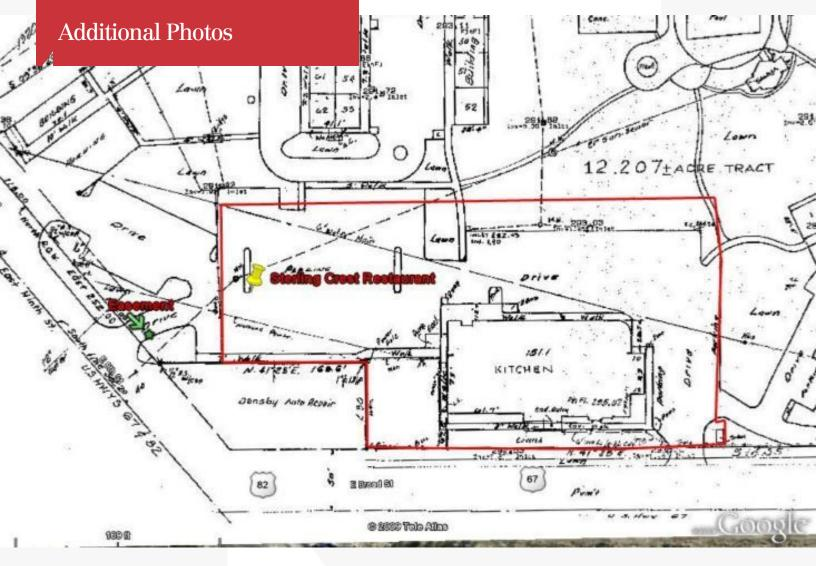
	DEMOGRAPHIC	S
Stats	Population	Avg. HH Income
1 Mile	6,532	\$41,907
3 Miles	41,832	\$41,357
5 Miles	67,997	\$46,437

For more information

Jerry Brewer

O: 903 793 2666 jerry@amreal.com





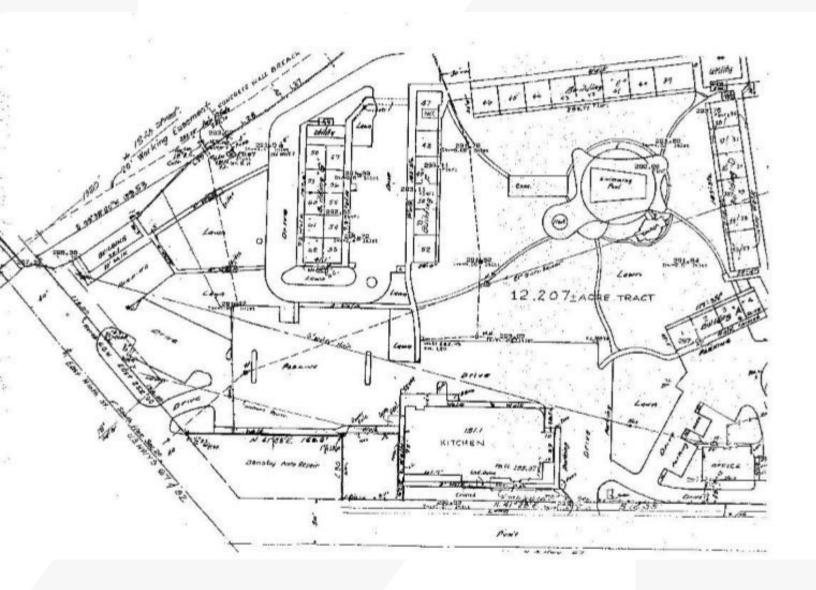




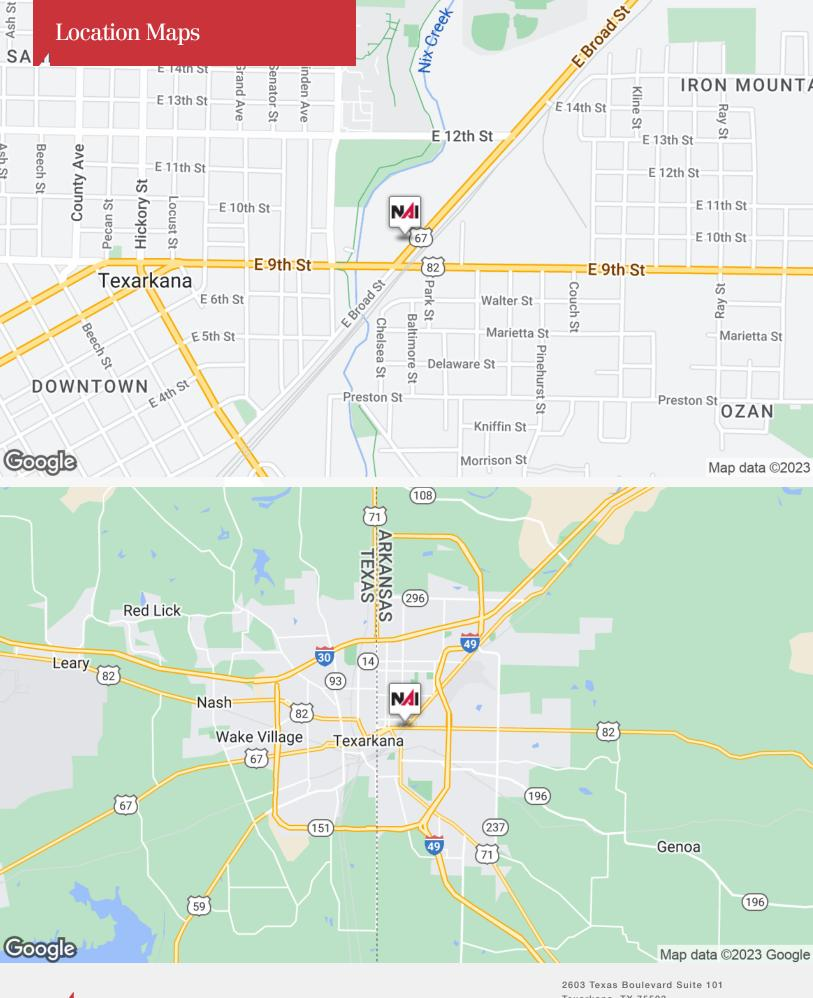


2603 Texas Boulevard Suite 101 Texarkana, TX 75503 903 793 2666 tel amreal.com

Additional Photos

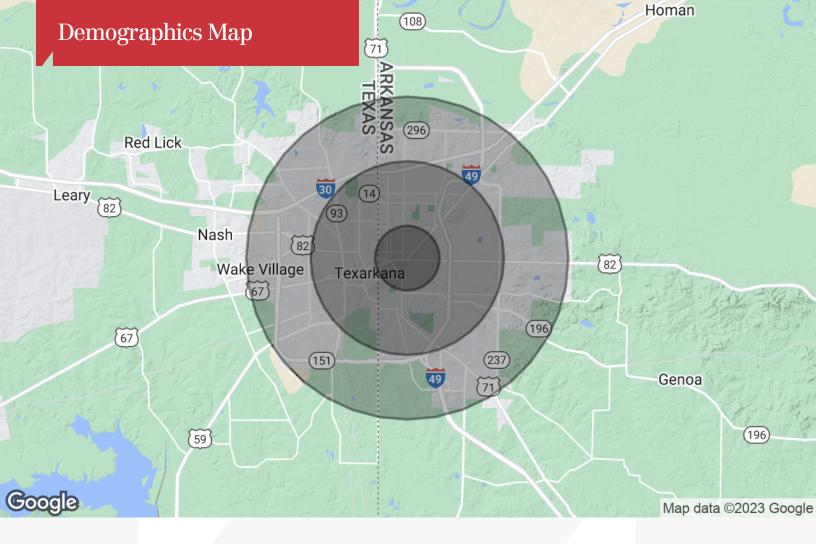








2603 Texas Boulevard Suite 101 Texarkana, TX 75503 903 793 2666 tel amreal.com



Population	1 Mile	3 Miles	5 Miles	
TOTAL POPULATION	6,532	41,832	67,997	
MEDIAN AGE	32.3	35.0	35.5	
MEDIAN AGE (MALE)	31.1	34.1	33.3	
MEDIAN AGE (FEMALE)	34.2	36.4	38.0	
Households & Income	1 Mile	3 Miles	5 Miles	
TOTAL HOUSEHOLDS	2,488	15,745	26,189	
# OF PERSONS PER HH	2.6	2.7	2.6	
AVERAGE HH INCOME	\$41,907	\$41,357	\$46,437	
AVERAGE HOUSE VALUE	\$56,281	\$83,842	\$115,743	
Race	1 Mile	3 Miles	5 Miles	
Race % WHITE	1 Mile 48.0%	3 Miles 53.3%	5 Miles 56.6%	
% WHITE	48.0%	53.3%	56.6%	
% WHITE % BLACK	48.0% 49.8%	53.3% 44.3%	56.6% 40.1%	
% WHITE % BLACK % ASIAN	48.0% 49.8% 1.4%	53.3% 44.3% 0.6%	56.6% 40.1% 0.6%	
% WHITE % BLACK % ASIAN % HAWAIIAN	48.0% 49.8% 1.4% 0.0%	53.3% 44.3% 0.6% 0.0%	56.6% 40.1% 0.6% 0.1%	
% WHITE % BLACK % ASIAN % HAWAIIAN % INDIAN	48.0% 49.8% 1.4% 0.0% 0.7%	53.3% 44.3% 0.6% 0.0% 0.5%	56.6% 40.1% 0.6% 0.1% 0.6%	

^{*} Demographic data derived from 2020 ACS - US Census

