
600 ROSS AVENUE

Pittsburgh, PA 15221

EXECUTIVE SUMMARY



OFFERING SUMMARY		PROPERTY OVERVIEW
Building Size:	10,000 SF	10,000 SF Office building available for lease. Former Historic Post Office.
		LOCATION OVERVIEW
Lease Rate:	Negotiable	Located in Wilkinsburg directly across from the East Busway Station. Approximately 1.5 miles from Interstate 376/Parkway East and 7 miles from Downtown Pittsburgh.
		PROPERTY HIGHLIGHTS
		10 Offices
Lot Size:	0.2 Acres	Complete kitchen with dining area
		Fully furnished
		Large heated basement for storage
Zoning:	CBD Central Business District	 Private exclusive parking area for 25 cars
		 2 Indoor parking spots for executives
		 Off-street loading dock
Parking:	Private Parking Lot	BEYNON burg Edgewood Churchill 22 Wilking

All information is from sources deemed reliable and is submitted subject to errors, omissions, change of price rental or other conditions, prior sale, lease or financing or withdrawal without notice.

COMMERCIAL **Richard Beynon** Beynon & Co. 412.261.3640 **REAL ESTATE**

rbeynon@beynonandco.com


Lease Brochure


OFFICE BUILDING FOR LEASE

600 ROSS AVENUE

Pittsburgh, PA 15221

ADDITIONAL PHOTOS





Private Fenced Parking Area for 25 Cars





Less than 2 miles to I-376/Parkway East





COMMERCIAL Beynon & Co. real estate

Richard Beynon 412.261.3640 rbeynon@beynonandco.com

Lease Brochure