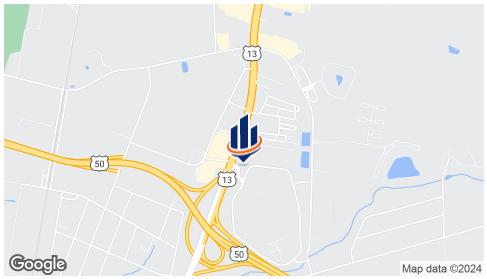


Property Summary





OFFERING SUMMARY

Lease Rate: \$25.00 SF/yr (NNN)

Building Size: 8,960 SF

Available SF: 4,960 SF

Lot Size: 1.54 Acres

Year Built: 1993

Zoning: General Commercial

Market: Eastern Shore of Maryland

Submarket: Salisbury


PROPERTY OVERVIEW

This property sits prominently with visibility from US Route 13 at the entrance at the Centre at Salisbury. The 8960 SF Former Pier 1 building has a large open floor plan with delivery and storage in the rear. Currently 4,960SF available. 30+ Parking Spaces

PROPERTY HIGHLIGHTS

- 4,960 +/- SF Freestanding Commercial Building
- Former Pier 1 Retail Space
- 30+ Vehicle Parking Lot
- Located in front of The Centre at Salisbury

Additional Photos



Additional Photos

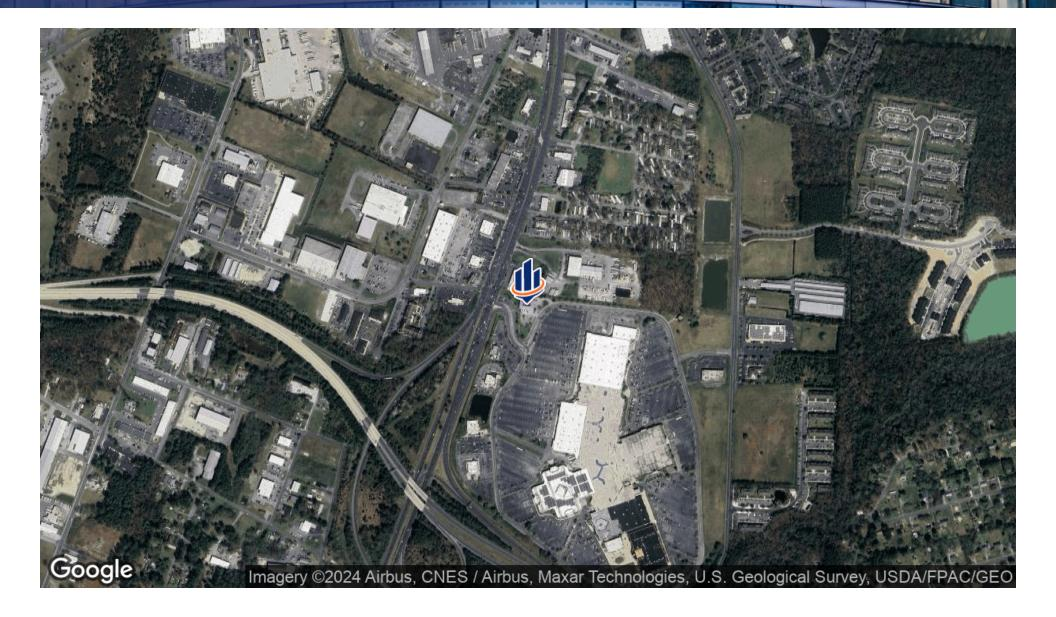




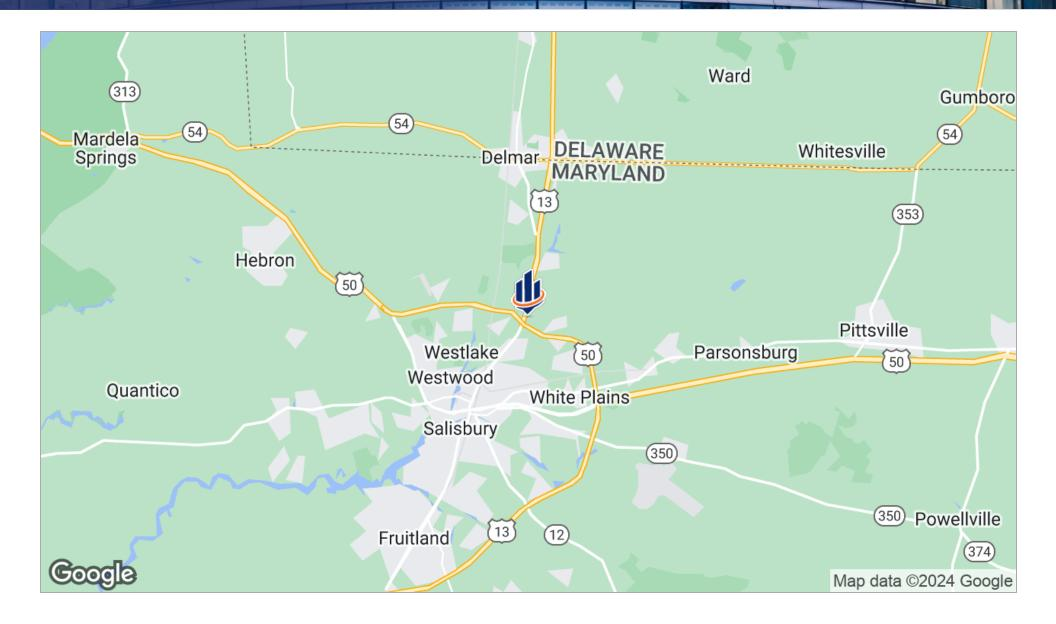




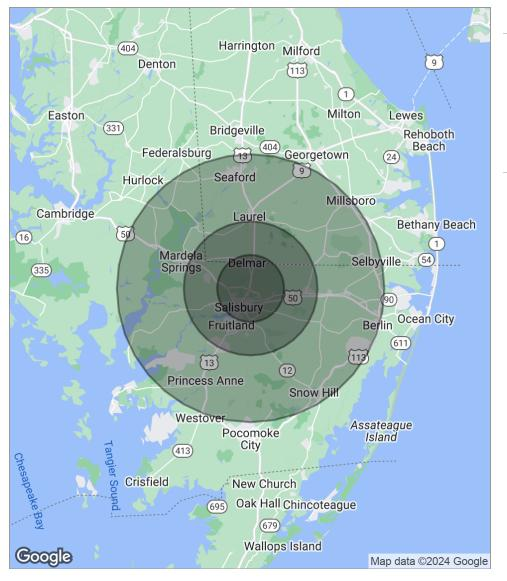
Aerial Maps



Location Maps



Demographics Map



POPULATION	5 MILES	10 MILES	20 MILES
Total population	62,498	116,025	206,147
Median age	32.9	35.0	36.4
Median age (Male)	31.2	33.4	34.9
Median age (Female)	33.9	35.9	37.5
HOUSEHOLDS & INCOME	5 MILES	10 MILES	20 MILES
HOUSEHOLDS & INCOME Total households	5 MILES 23,819	10 MILES 43,400	20 MILES 75,474
Total households	23,819	43,400	75,474

^{*} Demographic data derived from 2020 ACS - US Census