MULTIPLE OFFICE SPACES AVAILABLE ON SHAW AVE

1265 W Shaw Avenue, Fresno, CA 93711





OFFERING SUMMARY

AVAILABLE SF:	115 - 273 SF
LEASE RATE:	Suite #108: \$1.30/SF + \$0.25/SF Utilities Executive Suites: \$550-750 per month (Full Service)
LOT SIZE:	0.54 Acres
BUILDING SIZE:	6,917 SF
ZONING:	RP (Residential and Professional Office – City of Fresno)
MARKET:	Shaw Medical Office Center
SUBMARKET:	West Shaw Submarket

KW COMMERCIAL

7520 N. Palm Ave #102 Fresno, CA 93711

PROPERTY HIGHLIGHTS

- Full 5% To Tenant Broker + Free Rent w/ Qualified 3+ Yr Lease
- ±115 273 SF Available Move-In Ready Space
- Full-Service Executive Suites: Includes Utilities
- Well-Known Freestanding Office Building + Parking
- Private Offices, Open Rooms, Multiple Entrance Points
- Fenced with Electric Gates | Outdoor Restrooms
- Huge Daytime Population Base (±354,739 within 5 Mlles)
- Economical Spaces | Move-In Ready | New Finishes
- Convenient Location Between CA-99 and CA-41

JARED ENNIS

Executive Vice President

jared@centralcacommercial.com CA #01945284

0: 559.705.1000

C: 559.705.1000

Executive Managing Director 0: 559.705.1000 CA #01516541

KEVIN LAND

kevin@centralcacommercial.com

MULTIPLE OFFICE SPACES AVAILABLE ON SHAW AVE

1265 W Shaw Avenue, Fresno, CA 93711



PROPERTY OVERVIEW

±115 - 273 SF of professional or medical office space available located off Shaw Ave. All units are executive suites ranging from ±115 SF - 231 SF. The executive suites are a full-service lease rate which includes all utilities, common area maintenance, trash, and all NNN expenses. High-traffic intersection near Shaw Ave retail corridor with many national and local retailers in close proximity. On site private parking lot for various uses (ie. attorney practice, medical uses, professional office, and more). Easy access, abundant parking, and direct signage/exposure to Shaw Ave.



Attractive freestanding office building located within the ±4.08 Acre manicured grounds and lush landscaped 51,689 SF West Shaw Office Complex between Palm and Fruit Avenues just south of Barstow Avenue and North of Gettysburg Avenue. Location provides easy access to Highway 41 and 99 on/off ramps and to several nearby retail amenities.







KW COMMERCIAL 7520 N. Palm Ave #102 Fresno, CA 93711 JARED ENNIS

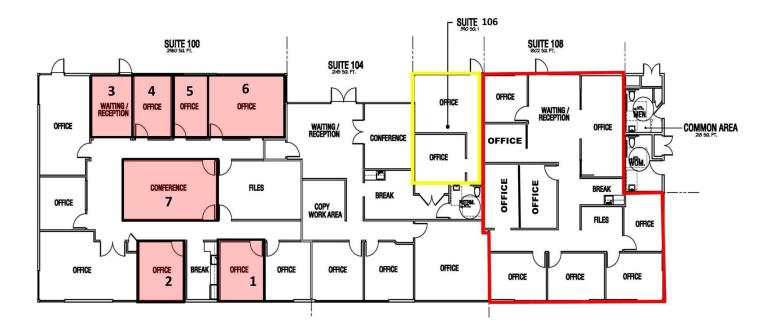
Executive Vice President 0: 559.705.1000 C: 559.705.1000 jared@centralcacommercial.com CA #01945284 **KEVIN LAND**

Executive Managing Director 0: 559.705.1000 kevin@centralcacommercial.com CA #01516541

MULTIPLE OFFICE SPACES AVAILABLE ON SHAW AVE







SPACE	SPACE USE	LEASE RATE	LEASE TYPE	SIZE (SF)	TERM
Executive Suite 1	Office Building	\$575 per month	Full Service	124 SF	Negotiable
Executive Suite 2	Office Building	\$600 per month	Full Service	132 SF	Negotiable
Executive Suite 4	Office Building	\$550 per month	Full Service	115 SF	Negotiable
Executive Suite 5	Office Building	\$550 per month	Full Service	115 SF	Negotiable
Executive Suite 6	Office Building	\$750 per month	Full Service	231 SF	Negotiable
Executive Suite 7	Office Building	\$750 per month	Full Service	273 SF	Negotiable

KW COMMERCIAL

7520 N. Palm Ave #102 Fresno, CA 93711

JARED ENNIS

Executive Vice President 0: 559.705.1000 C: 559.705.1000 jared@centralcacommercial.com CA #01945284

KEVIN LAND

Executive Managing Director 0: 559.705.1000 kevin@centralcacommercial.com CA #01516541

MULTIPLE OFFICE SPACES AVAILABLE ON SHAW AVE

1265 W Shaw Avenue, Fresno, CA 93711











KW COMMERCIAL 7520 N. Palm Ave #102 Fresno, CA 93711

JARED ENNIS

C: 559.705.1000
C: 559.705.1000
C: 559.705.1000
jared@centralcacommercial.com
CA #01945284

KEVIN LAND

Executive Managing Director 0: 559.705.1000 kevin@centralcacommercial.com CA #01516541


MULTIPLE OFFICE SPACES AVAILABLE ON SHAW AVE

1265 W Shaw Avenue, Fresno, CA 93711











KW COMMERCIAL 7520 N. Palm Ave #102 Fresno, CA 93711

JARED ENNIS

Executive Vice President 0: 559.705.1000 C: 559.705.1000 gared@centralcacommercial.com CA #01945284


KEVIN LAND


Executive Managing Director 0: 559.705.1000 kevin@centralcacommercial.com CA #01516541


MULTIPLE OFFICE SPACES AVAILABLE ON SHAW AVE

1265 W Shaw Avenue, Fresno, CA 93711

















KW COMMERCIAL 7520 N. Palm Ave #102 Fresno, CA 93711

JARED ENNIS

C: 559.705.1000
C: 559.705.1000
C: 559.705.1000
jared@centralcacommercial.com
CA #01945284

KEVIN LAND

Executive Managing Director 0: 559.705.1000 kevin@centralcacommercial.com CA #01516541

MULTIPLE OFFICE SPACES AVAILABLE ON SHAW AVE







KW COMMERCIAL

7520 N. Palm Ave #102 Fresno, CA 93711

JARED ENNIS

Executive Vice President 0: 559.705.1000 C: 559.705.1000 jared@centralcacommercial.com CA #01945284

KEVIN LAND

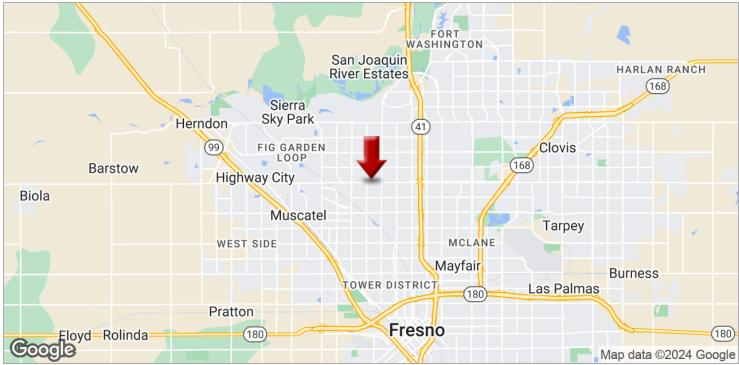
Executive Managing Director 0: 559.705.1000 kevin@centralcacommercial.com CA #01516541

MULTIPLE OFFICE SPACES AVAILABLE ON SHAW AVE

1265 W Shaw Avenue, Fresno, CA 93711







KW COMMERCIAL

7520 N. Palm Ave #102 Fresno, CA 93711

JARED ENNIS

Executive Vice President 0: 559.705.1000 C: 559.705.1000 igred@centralcacommercial.com CA #01945284

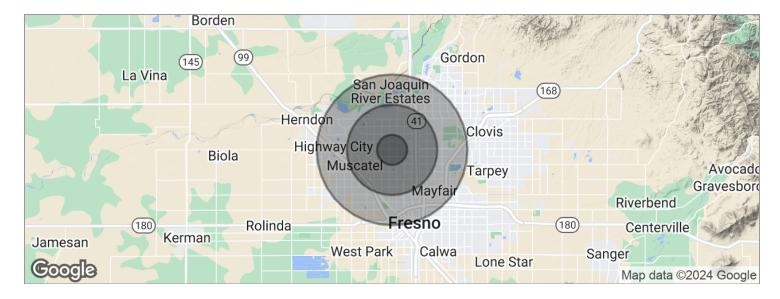
KEVIN LAND

Executive Managing Director 0: 559.705.1000 kevin@centralcacommercial.com CA #01516541

MULTIPLE OFFICE SPACES AVAILABLE ON SHAW AVE

1265 W Shaw Avenue, Fresno, CA 93711





POPULATION	1 MILE	3 MILES	5 MILES
Total population	11,469	148,970	354,739
Median age	42.9	36.2	33.8
Median age (male)	40.2	35.5	32.9
Median age (Female)	46.9	37.8	35.0
HOUSEHOLDS & INCOME	1 MILE	3 MILES	5 MILES
Total households	4,693	57,209	130,345
# of persons per HH	2.4	2.6	2.7
Average HH income	\$115,170	\$71,658	\$68,840
Average house value	\$437,558	\$257,206	\$249,170
ETHNICITY (%)	1 MILE	3 MILES	5 MILES
Hispanic	28.9%	45.0%	48.4%
RACE (%)			
White	75.3%	62.0%	58.5%
Black	2.7%	7.4%	7.0%
Asian	4.9%	8.3%	10.3%
Hawaiian	0.0%	0.1%	0.1%
American Indian	1.1%	1.2%	1.2%
Other	6.2%	11.8%	13.3%
* D			

^{*} Demographic data derived from 2020 ACS - US Census

KW COMMERCIAL

7520 N. Palm Ave #102 Fresno, CA 93711

JARED ENNIS

Executive Vice President 0: 559.705.1000 C: 559.705.1000 giared@centralcacommercial.com CA #01945284

KEVIN LAND

Executive Managing Director 0: 559.705.1000 kevin@centralcacommercial.com CA #01516541