

1503-1505 Alum Creek Drive 9,600 SF Currently Available



1503-1505 Alum Creek Dr

Columbus, Ohio 43209

Property Highlights

- · 11,712 SF Industrial Building
- Unit 1505 is Available for an Owner User (9,600 SF)
- Unit 1503 is Leased through May 2025 (2,000 SF)
- New Truck Dock and Doors Installed
- New 10x10 Drive In Door Installed
- 8'-15' Clear Height
- Three-Phase 208 | 400 Amps
- Convenient Access to I-70 and Other Travel Routes
- Billboard Not Included

Sale Price: \$1,850,000

Lease Rate: \$12.95 SF/Yr (NNN)

Est. Op Ex: \$2.25 SF/Yr



For More Information

Mike Semon

O: 614 629 5217 msemon@ohioequities.com

Dan Sheeran

O: 614 629 5216 dsheeran@ohioequities.com


Dan Sheeran, Jr.

O: 614 629 5228

djsheeran@ohioequities.com








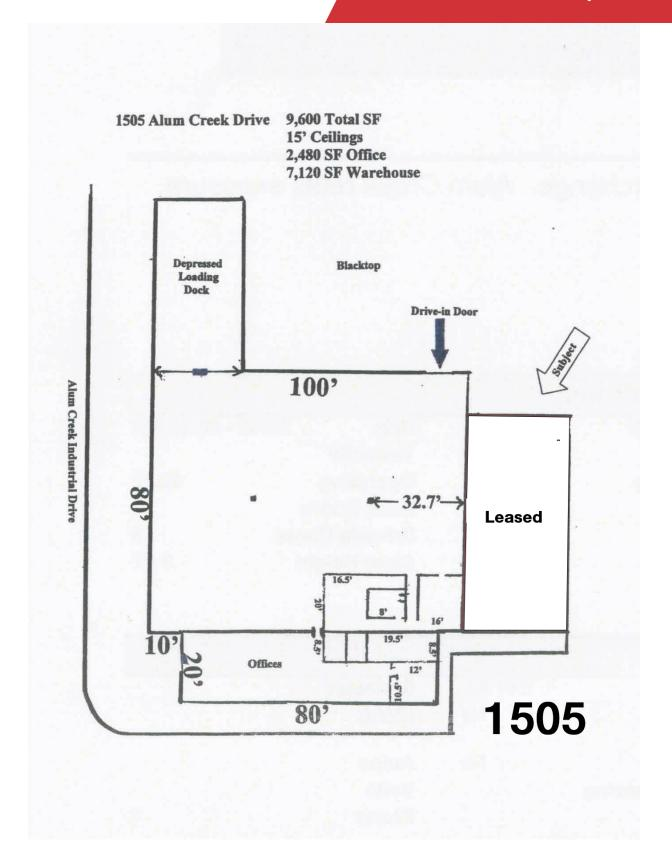














Property Address: 1503-1505 Alum Industrial Drive, Columbus, Ohio 43209 Date Prepared: 12/04/23

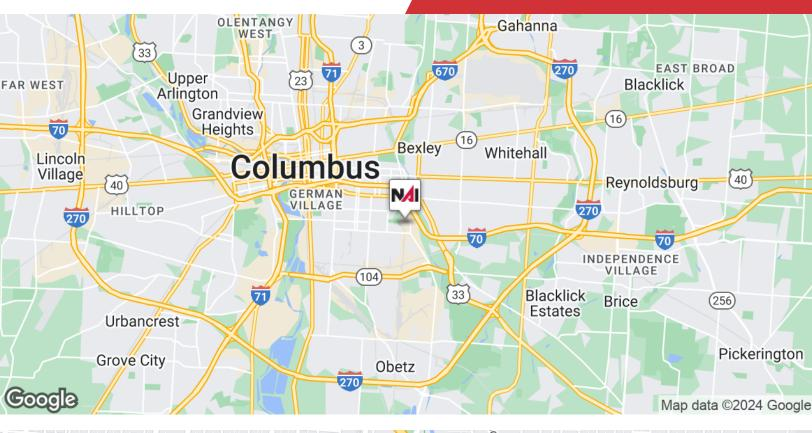
Property Size: 11,700

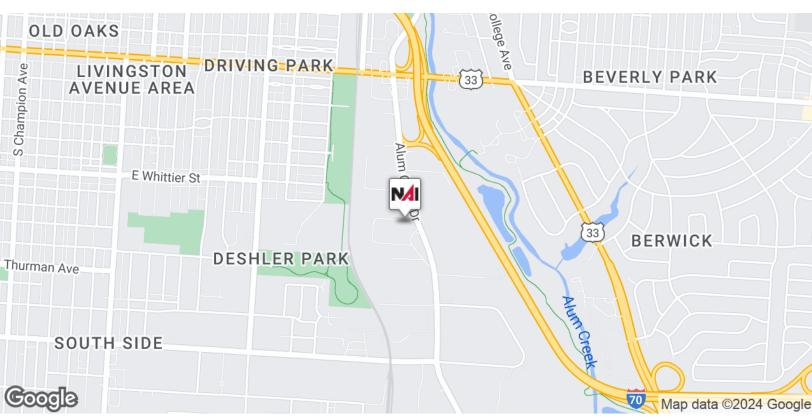
 Occupancy:
 100.0%

 Vacancy:
 0.0%

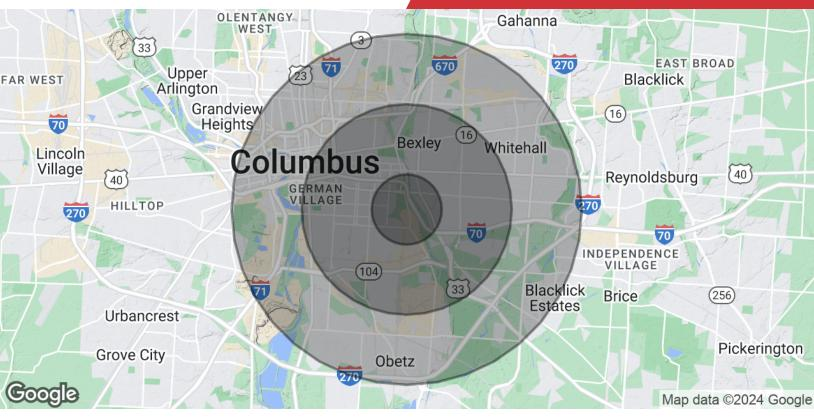
| | | | | Ren | t Ro | <u> </u> | | | | |
|--|----------------|-------------|------|--------------------|-------|-----------------|--------------|---|---------|-----------|
| Tenant | | Square Feet | | Monthly Rent | | nnual Rent | Tenant Since | Lease Exp Date | | Unit |
| 1503 Alum Industrial Drive | | 2,100 | \$ | 1,219.75 | \$ | 14,637.00 | 2022 | | 2025 | 1503 |
| 1505 Alum Industrial Drive | | 9,600 | \$ | - | \$ | - | | | | 1505 |
| Totals | | 11,700 | \$ | 1,219.75 | \$ | 14,637.00 | | | | |
| | | In | 1001 | ne & Exp | ense | Summar | у | | | |
| Income | | PSF | | Total | Sum | mary | | | PSF | Total |
| Base Rent | \$ | 1.25 | \$ | 14,637.00 | Tota | Income | | \$ | 1.25 \$ | 14,637.00 |
| Additional Rent Reimbursement | \$ | - | \$ | - | Tota | Expenses | | \$ | (1.22) | \$0.00 |
| | | | Φ | 44.007.00 | Not (| Increting Incom | | \$ | 0.03 \$ | 14,637.00 |
| Total Income | \$ | 1.25 | \$ | 14,637.00 | Net | Operating Incom | ie | Ψ | σ.σσ φ | |
| Total Income Expenses (Prior 12 Months) | \$ 1 | 1.25 PSF | | 14,637.00 Total | Net | operating incom | ie | Ψ | 3.00 | · |
| | \$ | | | , | Net | perating incom | ie | <u> </u> | | |
| Expenses (Prior 12 Months) | Ĺ | PSF | | Total | Net | pperaung incom | ie . | Ψ —— | | |
| Expenses (Prior 12 Months) 1503-1505 Insurance | \$ | PSF 0.22 | | Total \$2,574.00 | Net | — | ie | Ψ ———————————————————————————————————— | | |











| Population | 1 Mile | 3 Miles | 5 Miles |
|--------------------------------------|---------------------|-----------------------|------------------------|
| Total Population | 11,409 | 111,485 | 240,523 |
| Average Age | 35.1 | 35.8 | 35.2 |
| Average Age (Male) | 33.6 | 34.0 | 33.6 |
| Average Age (Female) | 36.5 | 37.3 | 36.8 |
| | | | |
| Households & Income | 1 Mile | 3 Miles | 5 Miles |
| Households & Income Total Households | 1 Mile 4,322 | 3 Miles 45,691 | 5 Miles 100,735 |
| | | | |
| Total Households | 4,322 | 45,691 | 100,735 |

^{*} Demographic data derived from 2020 ACS - US Census