



## Prime Freestanding Restaurant Opportunity

134 Malabu Dr Lexington, Kentucky 40503

#### **Property Highlights**

- Rare second-generation restaurant opportunity directly off Nicholasville Road
- +/-5,200 SF freestanding turn-key restaurant for sublease
- Existing drive-thru lane and large exterior patio area in place
- All furniture, fixtures & equipment are available for purchase (contact Broker for details)
- Located in The Venue (now 100% leased) on Nicholasville Road, one of Lexington's most desirable and highly trafficked retail corridors with over 45,326 VPD in front of the site
- This location provides strong daytime and evening traffic, retail support and residential density
- · Cross parking is available within the development
- Other tenants include Club Pilates, Rosati's Pizza, Tuk Tuk Snack Shop, Floyd's 99 Barbershop, HITS Fitness, La Petite Academy, Eyecare Center, Spectrum, Buff City Soap and more
- University of Kentucky Campus (30,000+ enrollment) is located within 2 miles

**Spaces** 

Lease Rate

Space Size

Building

Contact Broker

5,200 SF

#### For More Information

#### Paul Ray Smith, Jr

Executive Vice President
O: 859 422 4401
prsmith@naiisaac.com | KY #183529

#### Zach Smith

Senior Associate
O: 859 422 4406
zachsmith@naiisaac.com

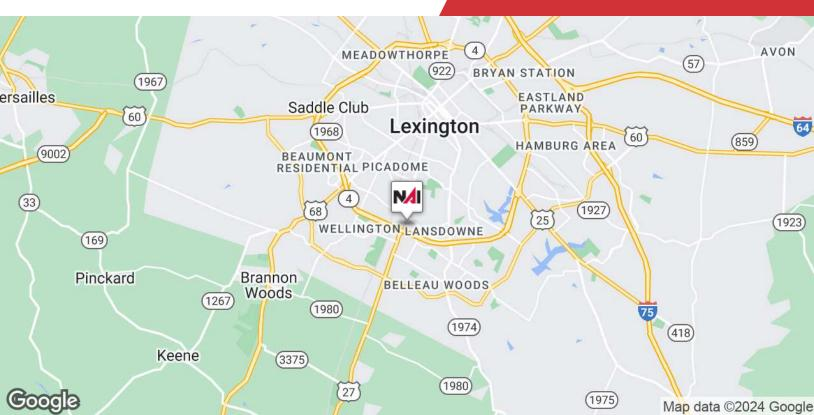


## For Lease

5,200 SF | Contact Broker Turn-Key Restaurant











# For Sublease

## 5,200 SF | Contact Broker Turn-Key Restaurant

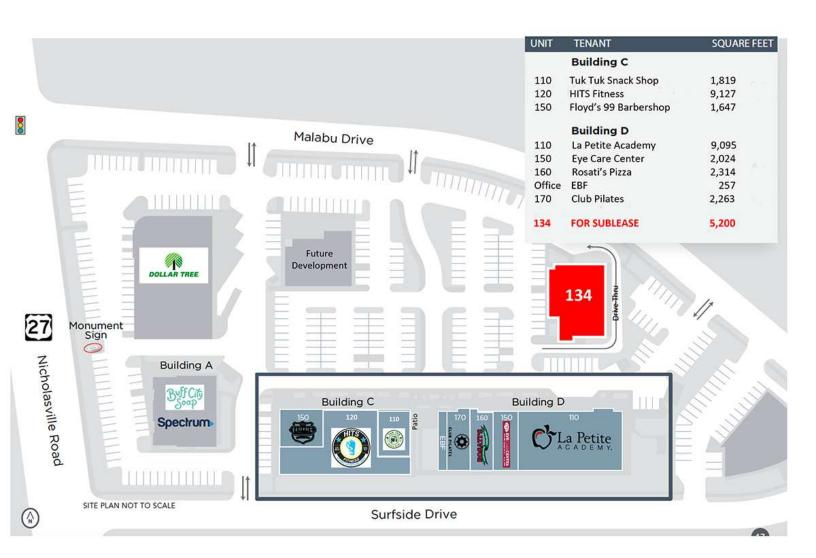








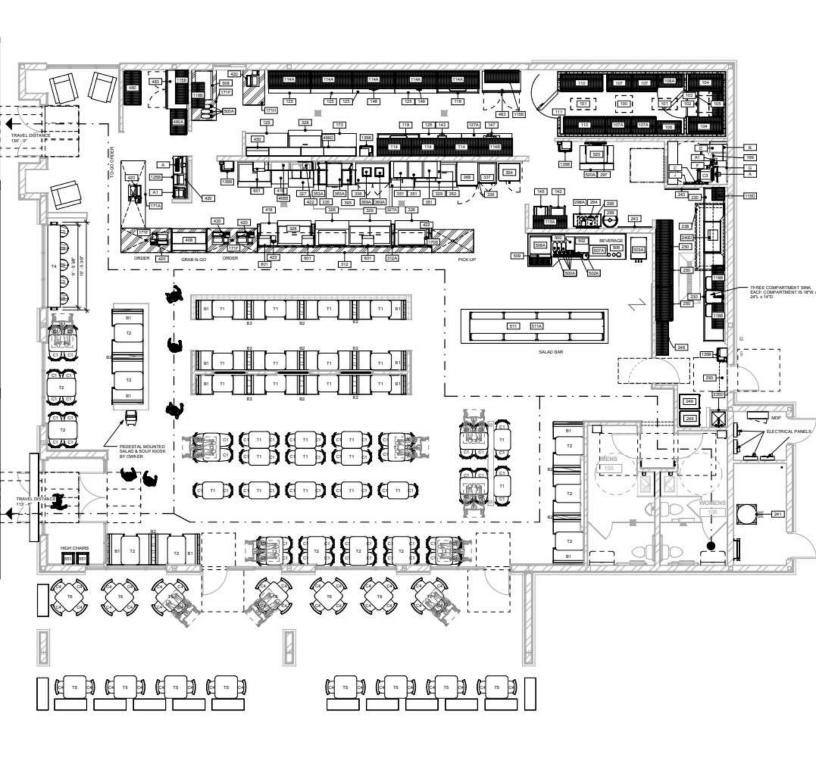




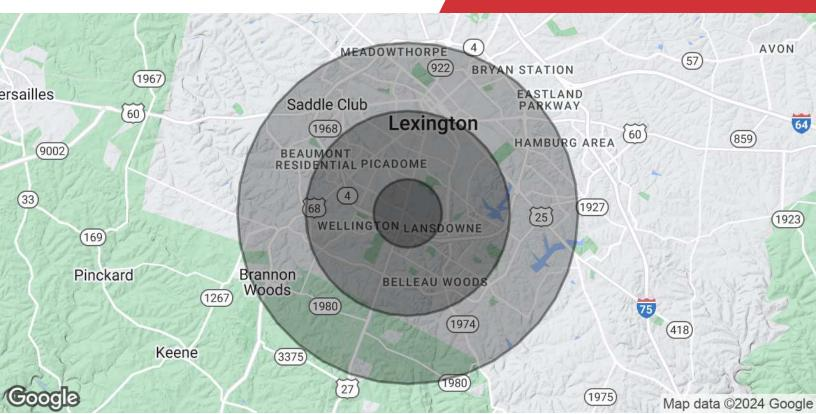


#### For Lease

5,200 SF | Contact Broker Turn-Key Restaurant







| Population Total Population | <b>1 Mile</b> 10,978 | <b>3 Miles</b> 128,164 | <b>5 Miles</b> 245,408 |
|-----------------------------|----------------------|------------------------|------------------------|
| Average Age                 | 36.1                 | 35.8                   | 36.3                   |
| Average Age (Male)          | 35.3                 | 34.5                   | 35.1                   |
| Average Age (Female)        | 39.7                 | 37.4                   | 37.9                   |
| Households & Income         | 1 Mile               | 3 Miles                | 5 Miles                |
| Total Households            | 5,568                | 58,102                 | 111,254                |
| # of Persons per HH         | 2.0                  | 2.2                    | 2.2                    |
| Average HH Income           | \$70,599             | \$76,682               | \$74,705               |
| Average House Value         | \$236,308            | \$224,311              | \$204,111              |

<sup>\*</sup> Demographic data derived from 2023 STDB