+/- 3 TO 15 ACRES OF COMMERCIAL LAND FOR SALE

1640 S. MORNINGSIDE DR.

Fayetteville, AR 72701



PROPERTY DESCRIPTION

Great multiple tracts of land with all utilities readily available on site or in close proximity. Positioned around a recently constructed subdivision developed by a leading national builder. These parcels are conveniently located just a short 5-minute drive to Downtown Fayetteville and the University of Arkansas Campus. Great for Multi-family development, gas station, retail development, or restaurants!

PROPERTY HIGHLIGHTS

- Lot 1 3+/- Acres \$1,000,000
- Lot 2 3.6+/- Acres \$600.000
- Lot 3 8+/- Acres \$350,000
- Lot 4 15+/- Acres \$350,000
- · All Utilities available
- Fantastic location

OFFERING SUMMARY

Sale Price:		\$350,000 - \$1,000,000		
Lot Size:		30 Acres		
DEMOGRAPHICS	1 MILE	5 MILES	10 MILES	
Total Households	691	27,669	62,897	
Total Population	1,511	65,118	160,623	
Average HH Income	\$56,793	\$49,923	\$54,908	

We obtained the information above from sources we believe to be reliable. However, we have not verified its accuracy and make no guarantee, warranty or representation about it. It is submitted subject to the possibility of errors, omissions, change of price, rental or other conditions, prior sale, lease or financing, or withdrawal without notice. We include projections, opinions, assumptions or estimates for example only, and they may not represent current or future performance of the property. You and your tax and legal advisors should conduct your own investigation of the property and transaction.

TIMOTHY SALMONSEN Executive Broker 0: 479.231.1355 C: 479.330.1250 sgrleadmanager@gmail.com AR #EB00066512

KW COMMERCIAL 201 SW 14th St. Suite 203 Bentonville, AR 72712




+/- 3 TO 15 ACRES OF COMMERCIAL LAND FOR SALE

1640 S. MORNINGSIDE DR.

KW COMMERCIAL

Fayetteville, AR 72701



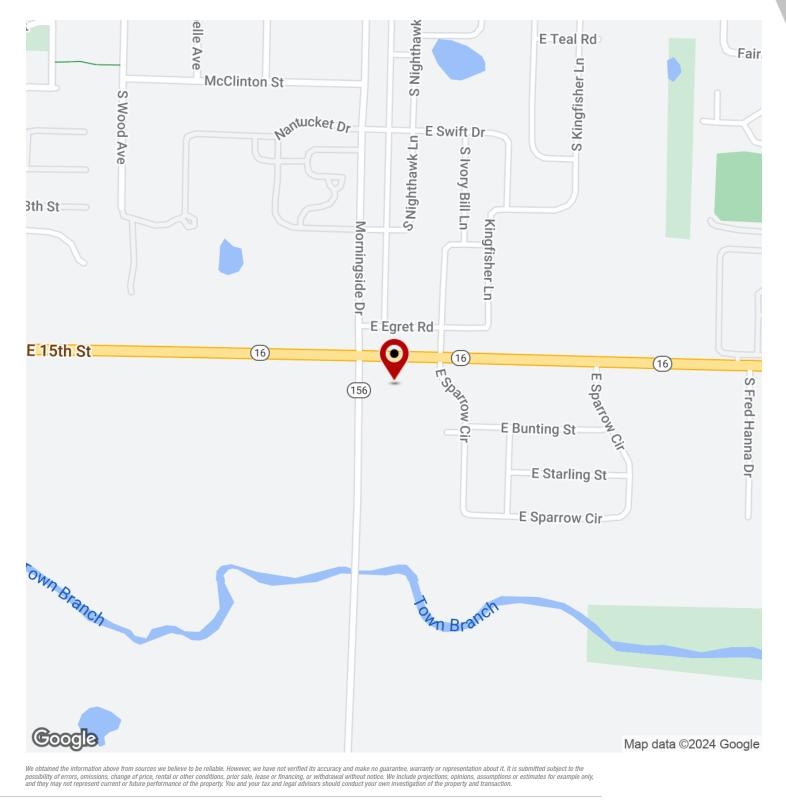
We obtained the information above from sources we believe to be reliable. However, we have not verified its accuracy and make no guarantee, warranty or representation about it. It is submitted subject to the possibility of errors, omissions, change of price, rental or other conditions, prior sale, lease or financing, or withdrawal without notice. We include projections, opinions, assumptions or estimates for example only, and they may not represent current or future performance or the property. You and your tax and legal advisors should conduct your own investigation of the property and transaction.

TIMOTHY SALMONSEN Executive Broker 0: 479.231.1355 C: 479.330.1250 sgrleadmanager@gmail.com AR #EB00066512

KW COMMERCIAL 201 SW 14th St. Suite 203 Bentonville, AR 72712

1640 S. MORNINGSIDE DR.

Fayetteville, AR 72701



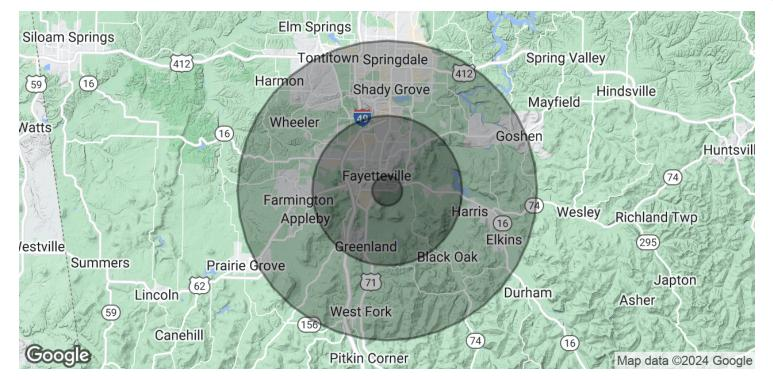


KW COMMERCIAL 201 SW 14th St. Suite 203 Bentonville, AR 72712



1640 S. MORNINGSIDE DR.

Fayetteville, AR 72701



POPULATION	1 MILE	5 MILES	10 MILES
Total Population	1,511	65,118	160,623
Average Age	33.0	29.5	30.7
Average Age (Male)	32.2	29.4	30.2
Average Age (Female)	34.3	29.9	31.6
HOUSEHOLDS & INCOME	1 MILE	5 MILES	10 MILES
Total Households	691	27,669	62,897
# of Persons per HH	2.2	2.4	2.6
Average HH Income	\$56,793	\$49,923	\$54,908

\$246,153

* Demographic data derived from 2020 ACS - US Census

We obtained the information above from sources we believe to be reliable. However, we have not verified its accuracy and make no guarantee, warranty or representation about it. It is submitted subject to the possibility of errors, omissions, change of price, rental or other conditions, prior sale, lease or financing, or withdrawal without notice. We include projections, opinions, assumptions or estimates for example only, and they may not represent current or future performance of the property. You and your tax and legal advisors should conduct your own investigation of the property and transaction.

TIMOTHY SALMONSEN Executive Broker 0: 479.231.1355 C: 479.330.1250 sgrleadmanager@gmail.com AR #EB00066512

Average House Value

KW COMMERCIAL 201 SW 14th St. Suite 203 Bentonville, AR 72712

\$206,570

\$223,692

